

Recommendation for Space Data System Standards

SPACE LINK EXTENSION— FORWARD CLTU SERVICE SPECIFICATION

RECOMMENDED STANDARD

CCSDS 912.1-B-3

BLUE BOOK July 2010



Recommendation for Space Data System Standards

SPACE LINK EXTENSION— FORWARD CLTU SERVICE SPECIFICATION

RECOMMENDED STANDARD

CCSDS 912.1-B-3

BLUE BOOK July 2010

CCSDS RECOMMENDED STANDARD FOR SLE FCLTU SERVICE

AUTHORITY

Issue:Recommended Standard, Issue 3Date:July 2010Location:Washington, DC, USA

This document has been approved for publication by the Management Council of the Consultative Committee for Space Data Systems (CCSDS) and represents the consensus technical agreement of the participating CCSDS Member Agencies. The procedure for review and authorization of CCSDS documents is detailed in the *Procedures Manual for the Consultative Committee for Space Data Systems*, and the record of Agency participation in the authorization of this document can be obtained from the CCSDS Secretariat at the address below.

This document is published and maintained by:

CCSDS Secretariat Space Communications and Navigation Office, 7L70 Space Operations Mission Directorate NASA Headquarters Washington, DC 20546-0001, USA

STATEMENT OF INTENT

The Consultative Committee for Space Data Systems (CCSDS) is an organization officially established by the management of its members. The Committee meets periodically to address data systems problems that are common to all participants, and to formulate sound technical solutions to these problems. Inasmuch as participation in the CCSDS is completely voluntary, the results of Committee actions are termed **Recommended Standards** and are not considered binding on any Agency.

This **Recommended Standard** is issued by, and represents the consensus of, the CCSDS members. Endorsement of this **Recommendation** is entirely voluntary. Endorsement, however, indicates the following understandings:

- o Whenever a member establishes a CCSDS-related **standard**, this **standard** will be in accord with the relevant **Recommended Standard**. Establishing such a **standard** does not preclude other provisions which a member may develop.
- o Whenever a member establishes a CCSDS-related **standard**, that member will provide other CCSDS members with the following information:
 - -- The **standard** itself.
 - -- The anticipated date of initial operational capability.
 - -- The anticipated duration of operational service.
- o Specific service arrangements shall be made via memoranda of agreement. Neither this **Recommended Standard** nor any ensuing **standard** is a substitute for a memorandum of agreement.

No later than five years from its date of issuance, this **Recommended Standard** will be reviewed by the CCSDS to determine whether it should: (1) remain in effect without change; (2) be changed to reflect the impact of new technologies, new requirements, or new directions; or (3) be retired or canceled.

In those instances when a new version of a **Recommended Standard** is issued, existing CCSDS-related member standards and implementations are not negated or deemed to be non-CCSDS compatible. It is the responsibility of each member to determine when such standards or implementations are to be modified. Each member is, however, strongly encouraged to direct planning for its new standards and implementations towards the later version of the Recommended Standard.

FOREWORD

Through the process of normal evolution, it is expected that expansion, deletion, or modification of this document may occur. This Recommended Standard is therefore subject to CCSDS document management and change control procedures, which are defined in the *Procedures Manual for the Consultative Committee for Space Data Systems*. Current versions of CCSDS documents are maintained at the CCSDS Web site:

http://www.ccsds.org/

Questions relating to the contents or status of this document should be addressed to the CCSDS Secretariat at the address indicated on page i.

At time of publication, the active Member and Observer Agencies of the CCSDS were:

Member Agencies

- Agenzia Spaziale Italiana (ASI)/Italy.
- Canadian Space Agency (CSA)/Canada.
- Centre National d'Etudes Spatiales (CNES)/France.
- China National Space Administration (CNSA)/People's Republic of China.
- Deutsches Zentrum für Luft- und Raumfahrt e.V. (DLR)/Germany.
- European Space Agency (ESA)/Europe.
- Instituto Nacional de Pesquisas Espaciais (INPE)/Brazil.
- Japan Aerospace Exploration Agency (JAXA)/Japan.
- National Aeronautics and Space Administration (NASA)/USA.
- Russian Federal Space Agency (RFSA)/Russian Federation.
- UK Space Agency/United Kingdom.

Observer Agencies

- Austrian Space Agency (ASA)/Austria.
- Belgian Federal Science Policy Office (BFSPO)/Belgium.
- Central Research Institute of Machine Building (TsNIIMash)/Russian Federation.
- China Satellite Launch and Tracking Control General, Beijing Institute of Tracking and Telecommunications Technology (CLTC/BITTT)/China.
- Chinese Academy of Sciences (CAS)/China.
- Chinese Academy of Space Technology (CAST)/China.
- Commonwealth Scientific and Industrial Research Organization (CSIRO)/Australia.
- CSIR Satellite Applications Centre (CSIR)/Republic of South Africa.
- Danish National Space Center (DNSC)/Denmark.
- Departamento de Ciência e Tecnologia Aeroespacial (DCTA)/Brazil.
- European Organization for the Exploitation of Meteorological Satellites (EUMETSAT)/Europe.
- European Telecommunications Satellite Organization (EUTELSAT)/Europe.
- Geo-Informatics and Space Technology Development Agency (GISTDA)/Thailand.
- Hellenic National Space Committee (HNSC)/Greece.
- Indian Space Research Organization (ISRO)/India.
- Institute of Space Research (IKI)/Russian Federation.
- KFKI Research Institute for Particle & Nuclear Physics (KFKI)/Hungary.
- Korea Aerospace Research Institute (KARI)/Korea.
- Ministry of Communications (MOC)/Israel.
- National Institute of Information and Communications Technology (NICT)/Japan.
- National Oceanic and Atmospheric Administration (NOAA)/USA.
- National Space Agency of the Republic of Kazakhstan (NSARK)/Kazakhstan.
- National Space Organization (NSPO)/Chinese Taipei.
- Naval Center for Space Technology (NCST)/USA.
- Scientific and Technological Research Council of Turkey (TUBITAK)/Turkey.
- Space and Upper Atmosphere Research Commission (SUPARCO)/Pakistan.
- Swedish Space Corporation (SSC)/Sweden.
- United States Geological Survey (USGS)/USA.

DOCUMENT CONTROL

Document	Title	Date	Status
CCSDS	Space Link Extension—Forward	April 2002	Original issue,
912.1-B-1	CLTU Service Specification		superseded
CCSDS	Space Link Extension—Forward	November	Issue 2, superseded
912.1-B-2	CLTU Service Specification	2004	
CCSDS 912.1-B-3	Space Link Extension—Forward CLTU Service Specification, Recommended Standard, Issue 3	July 2010	Current issue: - corrects/clarifies/ updates text and adds the option of picosecond resolution to the earth-receive- time parameter

NOTE – Substantive changes from the previous issue are indicated by change bars in the inside margin.

CONTENTS

Se	ction		Page
1	INT	RODUCTION	1-1
	1.1	PURPOSE OF THIS RECOMMENDED STANDARD	1-1
	1.2	SCOPE	
	1.3	APPLICABILITY	
	1.4	RATIONALE	
	1.5	DOCUMENT STRUCTURE	
	1.6	DEFINITIONS, NOMENCLATURE, AND CONVENTIONS	
	1.7	REFERENCES	
2	DES	CRIPTION OF THE FORWARD CLTU SERVICE	2-1
	2.1	OVERVIEW	
	2.2	SPACE LINK EXTENSION REFERENCE MODEL	
	2.3	SERVICE MANAGEMENT	
	2.4	ARCHITECTURE MODEL – FUNCTIONAL VIEW	
	2.5	ARCHITECTURE MODEL – CROSS-SUPPORT VIEW	
	2.6	FUNCTIONAL DESCRIPTION	
	2.7	OPERATIONAL SCENARIO	
	2.8	SECURITY ASPECTS OF THE SLE FORWARD CLTU	
		TRANSFER SERVICE	
3	FOR	WARD CLTU SERVICE OPERATIONS	
	3.1	GENERAL CONSIDERATIONS	
	3.2	CLTU-BIND	
	3.3	CLTU-UNBIND	
	3.4	CLTU-START	
	3.5	CLTU-STOP	
	3.6	CLTU-TRANSFER-DATA	
	3.7	CLTU-ASYNC-NOTIFY	
	3.8	CLTU-SCHEDULE-STATUS-REPORT	
	3.9	CLTU-STATUS-REPORT	
	3.10	CLTU-GET-PARAMETER	
	3.11	CLTU-THROW-EVENT	
	3.12	CLTU-PEER-ABORT	

CONTENTS (continued)

Se	<u>ction</u>		Page
4	CLT	U PROTOCOL	4-1
	4.1	GENERIC PROTOCOL CHARACTERISTICS	
	4.2	CLTU SERVICE PROVIDER BEHAVIOR	
AN	INEX	A DATA TYPE DEFINITIONS (NORMATIVE)	A-1
		B PRODUCTION STATUS (NORMATIVE)	
		C CONFORMANCE OPTIONS MATRIX (NORMATIVE)	
		D INDEX TO DEFINITIONS (INFORMATIVE)	
AN	INEX	E ACRONYMS (INFORMATIVE)	E-1
AN	INEX	F THROW EVENT DEFINITIONS (INFORMATIVE)	F-1
		G INFORMATIVE REFERENCES (INFORMATIVE)	

<u>Figure</u>

1-1	SLE Services Documentation	
2-1	SLE Services Documentation	
2-2	Forward CLTU Service Production and Provision	
2-3	Example of Management and Provision of Forward CLTU Service	
2-4	Simplified Forward CLTU Service Provider State Transition Diagram	
2-5	Communications Realization of Forward CLTU Service	
B-1	CLTU Production Status Transitions	B-1

Table

 3-1 Setting of Forward CLTU Service Configuration Parameters	-9
3.3 CLTULUNBIND Parameters 3.1	15
<i>J-J</i> CL1U-UINDIND I alallicicits	IJ
3-4 CLTU-START Parameters	17
3-5 CLTU-STOP Parameters	21
3-6 CLTU-TRANSFER-DATA Parameters	24
3-7 CLTU-ASYNC-NOTIFY Parameters	32
3-8 CLTU-SCHEDULE-STATUS-REPORT Parameters	38
3-9 CLTU-STATUS-REPORT Parameters	42
3-10 CLTU-GET-PARAMETER Parameters	17
3-11 Forward CLTU Parameters	19
3-12 CLTU-THROW-EVENT Parameters	53
3-13 CLTU-PEER-ABORT Parameters	

CONTENTS (continued)

Table

Page

4-1	Provider Behavior	
4-2	Event Description References	
4-3	Predicate Definitions	
4-4	Boolean Flags	
4-5	Compound Action Definitions	
B-1	Production Status Changes and Notifications	B-2
B-2	Effect of Production Status on Operations	B-4
C-1	Conformance Matrix for CLTU Service (Operations)	C-1
C-2	Conformance Matrix for CLTU Service (Other Requirements)	C-1
F-1	Throw Event Examples	F-1

1 INTRODUCTION

1.1 PURPOSE OF THIS RECOMMENDED STANDARD

This Recommended Standard defines the Communications Link Transmission Unit (CLTU) service in conformance with the transfer services specified in reference [1], *Cross Support Reference Model—Part 1: SLE Services.* The Forward CLTU service is a Space Link Extension (SLE) transfer service that enables a mission to send Communications Link Transmission Units (CLTUs) to a spacecraft.

1.2 SCOPE

This Recommended Standard defines, in an abstract manner, the Forward CLTU service in terms of:

- a) the operations necessary to provide the transfer service;
- b) the parameter data associated with each operation;
- c) the behaviors that result from the invocation of each operation; and
- d) the relationship between, and the valid sequence of, the operations and resulting behaviors.

It does not specify:

- a) individual implementations or products;
- b) the implementation of entities or interfaces within real systems;
- c) the methods or technologies required to radiate data to a spacecraft and to acquire telemetry frames from the signals received from that spacecraft for extraction of the Operational Control Field;
- d) the methods or technologies required for communications; or
- e) the management activities necessary to schedule, configure, and control the Forward CLTU service.

1.3 APPLICABILITY

1.3.1 APPLICABILITY OF THIS RECOMMENDED STANDARD

This Recommended Standard provides a basis for the development of real systems that implement the Forward CLTU service. Implementation of the Forward CLTU service in a real system additionally requires the availability of a communications service to convey invocations and returns of Forward CLTU service operations between service users and providers. This Recommended Standard requires that such a communications service ensure that invocations and returns of operations are transferred:

- a) in sequence;
- b) completely and with integrity;
- c) without duplication;
- d) with flow control that notifies backpressure to the application layer in the event of congestion; and
- e) with notification to the application layer in the event that communications between the Forward CLTU service user and the Forward CLTU service provider are disrupted, possibly resulting in a loss of data.

It is the specific intent of this Recommended Standard to define the Forward CLTU service in a manner that is independent of any particular communications services, protocols, or technologies.

1.3.2 LIMITS OF APPLICABILITY

This Recommended Standard specifies the Forward CLTU service that may be provided by an SLE System for inter-Agency cross support. It is neither a specification of, nor a design for, real systems that may be implemented for the control and monitoring of existing or future missions.

1.4 RATIONALE

The goal of this Recommended Standard is to create a standard for interoperability between the tracking stations or ground data handling systems of various agencies and the users of forward services.

1.5 DOCUMENT STRUCTURE

1.5.1 DOCUMENT ORGANIZATION

This Recommended Standard is organized as follows:

- a) section 1 provides purpose, scope, applicability, and rationale of this Recommended Standard and lists definitions, nomenclature, conventions, and references used throughout the Recommended Standard;
- b) section 2 presents an overview of the Forward CLTU service including a functional description, the service management context, and protocol considerations;
- c) section 3 specifies the operations of the Forward CLTU service;

- d) section 4 specifies the dynamic behavior of the Forward CLTU service in terms of the state transitions of the Forward CLTU service provider;
- e) annex A is a formal specification of Forward CLTU service data types, using the Abstract Syntax Notation One (ASN.1);
- f) annex B explains the relationship of the Forward CLTU service provisioning on the production status and its dependency on the status of the forward space link channel.
- g) annex C provides a conformance matrix that defines what capabilities must be provided for an implementation to be considered compliant with this Recommended Standard;
- h) annex D lists all terms used in this document and identifies where they are defined;
- i) annex E lists all acronyms used within this document;
- j) annex F contains examples of usage of the CLTU-THROW-EVENT operation;
- k) annex G contains a list of informative references.

1.5.2 SLE SERVICES DOCUMENTATION TREE

This Recommended Standard is based on the architectural model for cross support defined in reference [1]. It expands upon the concept of an SLE transfer service as interactions between SLE Mission User Entities (MUEs) and an SLE transfer service provider for the purpose of providing the Forward CLTU transfer service.

This Recommended Standard is part of a suite of documents specifying the SLE Services. The SLE Services constitute one of the three types of Cross Support Services:

- a) Part 1: SLE Services;
- b) Part 2: Ground Communications Services;
- c) Part 3: Ground Domain Services.

The basic organization of the SLE services documentation is shown in figure 1-1. The documents are described in the following paragraphs.

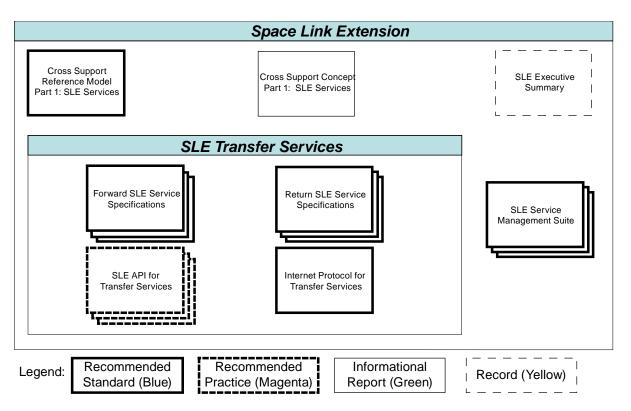


Figure 1-1: SLE Services Documentation

- a) Cross Support Concept Part 1: Space Link Extension Services (reference [G3]): a Report introducing the concepts of cross support and SLE services;
- b) Cross Support Reference Model—Part 1: Space Link Extension Services (reference [1]): a Recommended Standard that defines the framework and terminology for the specification of SLE services;
- c) *Return SLE Transfer Service Specifications:* a set of Recommended Standards that will provide specification of all return link SLE transfer services.
- d) *Forward SLE Transfer Service Specifications:* a set of Recommended Standards that will provide specification of all forward link SLE transfer services (this Recommended Standard is one of the specifications in that set);
- e) *SLE API for Transfer Services Specifications*: a set of Recommended Practices that provide specifications of an Application Program Interface; a set of Recommended Standards that provide specifications of an Application Program Interface and a mapping to TCP/IP as underlying communications service for SLE services;
- f) *Internet Protocol for Transfer Services:* defines a protocol for transfer of SLE Protocol Data Units using TCP/IP as underlying communications service for SLE services;
- g) *SLE Service Management Specification Suite:* a set of Recommended Standards that establish the basis for SLE service management.

1.6 DEFINITIONS, NOMENCLATURE, AND CONVENTIONS

1.6.1 DEFINITIONS

1.6.1.1 Definitions from Open Systems Interconnection (OSI) Basic Reference Model

This Recommended Standard makes use of a number of terms defined in reference [7]. The use of those terms in this Recommended Standard shall be understood in a generic sense, i.e., in the sense that those terms are generally applicable to technologies that provide for the exchange of information between real systems. Those terms are:

- a) abstract syntax;
- b) application entity;
- c) application layer;
- d) flow control;
- e) Open System Interconnection (OSI);
- f) real system;
- g) service access point (SAP).

1.6.1.2 Definitions from Abstract Syntax Notation One

This Recommended Standard makes use of the following terms defined in reference [6]:

- a) Abstract Syntax Notation One (ASN.1);
- b) object identifier;
- c) (data) type;
- d) (data) value.
- NOTE In annex A of this Recommended Standard, ASN.1 is used for specifying the abstract syntax of the invocations and returns of the operations of the Forward CLTU service. The use of ASN.1 as a descriptive language is intended to support the specification of the abstract Forward CLTU service; it is not intended to constrain implementations. In particular, there is no requirement for implementations to employ ASN.1 encoding rules. ASN.1 is simply a convenient tool for formally describing the abstract syntax of the invocations and returns of the Forward CLTU service.

1.6.1.3 Definitions from TC Synchronization and Channel Coding

This Recommended Standard makes use of the following terms defined in reference [2]:

- a) acquisition sequence;
- b) Communications Link Transmission Unit (CLTU);
- c) Carrier Modulation Mode (CMM);
- d) idle sequence;
- e) Physical Layer operations procedure (PLOP).

1.6.1.4 Definitions from TC Space Data Link Protocol

This Recommended Standard makes use of the following term defined in reference [3]:

Communications Link Control Word (CLCW).

1.6.1.5 Definitions from SLE Reference Model

This Recommended Standard makes use of the following terms defined in reference [1]:

- a) abstract binding;
- b) abstract object;
- c) abstract port;
- d) abstract service;
- e) CLTU channel;
- f) Forward CLTU service;
- g) invoker;
- h) Mission Data Operation System (MDOS);
- i) Mission User Entity (MUE);
- j) offline delivery mode;
- k) online delivery mode;
- l) operation;
- m) performer;
- n) physical channel;
- o) service agreement;
- p) service provider (provider);
- q) service user (user);

- r) SLE Complex;
- s) SLE Complex Management;
- t) SLE data channel;
- u) SLE functional group (SLE-FG);
- v) SLE protocol data unit (SLE-PDU);
- w) SLE service data unit (SLE-SDU);
- x) SLE service package;
- y) SLE transfer service instance;
- z) SLE transfer service production;
- aa) SLE transfer service provision;
- bb) SLE Utilization Management;
- cc) space link;

- dd) space link data channel;
- ee) space link data unit (SL-DU);
- ff) space link session.

1.6.1.6 Additional Definitions

For the purposes of this Recommended Standard, the following definitions also apply.

1.6.1.6.1 Association

An association is a cooperative relationship between an SLE service-providing application entity and an SLE service-using application entity. An association is formed by the exchange of SLE protocol data units through use of an underlying communications service.

1.6.1.6.2 Communications Service

A communications service is a capability that enables an SLE service-providing application entity and an SLE service-using application entity to exchange information.

NOTE – If an SLE service user and an SLE service provider are implemented using different communications services, then interoperability between them is possible only by means of a suitable gateway. Adherence to this Recommended Standard ensures, at least in principle, that it is possible to construct such a gateway.

1.6.1.6.3 Confirmed Operation

A confirmed operation is an operation that requires the performer to return a report of its outcome to the invoker.

1.6.1.6.4 Initiator

The initiator is the object that issues the request to bind to another object (the responder).

NOTE – In other words, the initiator is always the invoker of the request to bind to another object. Therefore, in the context of the request to bind, the terms 'initiator' and 'invoker' refer to the same object and are synonyms.

1.6.1.6.5 Invocation

The invocation of an operation is the making of a request by an object (the invoker) to another object (the performer) to carry out the operation.

1.6.1.6.6 Parameter

A parameter of an operation is data that may accompany the operation's invocation or return.

NOTE – The term parameter is also used to refer to mission-dependent configuration information used in production or provision of the service.

1.6.1.6.7 Performance

The performance of an operation is the carrying out of the operation by an object (the performer).

1.6.1.6.8 Port Identifier

A port identifier identifies a source or a destination in a communications system.

NOTE – See 2.6.4.6 for more information.

1.6.1.6.9 Responder

The responder is the object that receives a request to bind and completes the binding (if possible) with the initiator in order for a service association to exist between the two objects.

NOTE – In other words, the responder is always the performer of the binding. Therefore, in the context of binding, the terms 'responder' and 'performer' refer to the same object and are synonyms.

1.6.1.6.10 Return

The return of an operation is a report, from the performer to the invoker, of the outcome of the performance of the operation.

1.6.1.6.11 Service Instance Provision Period

A service instance provision period is the time during which a service instance (i.e., the capability to transfer one or more SLE data channels of a given type) is scheduled to be provided.

1.6.1.6.12 Unconfirmed Operation

An unconfirmed operation is an operation that does not require a report of its outcome to be returned to the invoker by the performer.

1.6.2 NOMENCLATURE

The following conventions apply throughout this Recommended Standard:

- a) the words 'shall' and 'must' imply a binding and verifiable specification;
- b) the word 'should' implies an optional, but desirable, specification;
- c) the word 'may' implies an optional specification;
- d) the words 'is', 'are', and 'will' imply statements of fact.

1.6.3 CONVENTIONS

1.6.3.1 Specification of Operations

1.6.3.1.1 General

Section 3 of this Recommended Standard specifies the operations that constitute the Forward CLTU service. The specification of each operation is divided into subsections as follows:

1.6.3.1.2 Purpose Subsection

The Purpose subsection briefly describes the purpose and functioning of the operation. Additionally, it indicates whether the operation may be invoked by the user, provider, or both; whether the operation is confirmed or unconfirmed; and whether there are any constraints on when the operation may be invoked.

1.6.3.1.3 Invocation, Return, and Parameters Subsection

The Invocation, Return, and Parameters subsection describes the parameters associated with each operation, including their semantics. A table accompanying the description of each operation lists all parameters associated with the operation and, for both the invocation and return, whether the parameter is always present, always absent, or conditionally present.

For parameters that are conditionally present, the parameter description specifies the conditions for the presence or absence of the parameter. The condition is generally based on the value of another parameter in the same invocation or return; for example, in return of an operation, the diagnostic parameter is present if and only if the value of the result parameter is 'negative result'. For a conditional parameter in a return, the condition may be based on the value of a parameter in the corresponding invocation.

In the table, the following convention is used to indicate whether a parameter is always present, always absent, or conditionally present:

- M always present (mandatory)
- C conditionally present
- Blank always absent
- NOTE Even though a parameter may be characterized as always present, its description may specify that its value is permitted to be 'null' or 'unused' or the like.

1.6.3.1.4 Effects Subsection

The Effects subsection describes the effects an operation has on the invoker, the performer, the association between them, or any combination thereof. The details of how those effects occur or the mechanisms used are outside the scope of this Recommended Standard.

1.6.3.2 Typographic Conventions

Typographic conventions used in this Recommended Standard are described in the following subsections.

1.6.3.2.1 Operation Names

Names of Forward CLTU service operations appear in uppercase and begin with the characters 'CLTU-' (e.g., CLTU-TRANSFER-DATA).

1.6.3.2.2 Parameter Names

In the main text, names of parameters of Forward CLTU service operations appear in lowercase and are typeset in a fixed-width font (e.g., responder-port-identifier). In annex A, the corresponding name is formed by omitting any hyphens contained in the name and using mixed-case (e.g., responderPortIdentifier).

1.6.3.2.3 Value Names

The values of many parameters discussed in this Recommended Standard are represented by names. In the main text, these names are shown in single quotation marks (e.g., 'no such service instance'). The corresponding name in annex A is formed by omitting any hyphens white contained in the name and using mixed-case or space (e.g., noSuchServiceInstance). The actual value associated with the name is constrained by the type of the parameter taking on this value. Parameter types are specified in annex A of this Recommended Standard.

NOTE – The name of a value does not imply anything about type. For example, the value 'no such service instance' has the appearance of a character string but might be assigned to a parameter whose type is integer.

1.6.3.2.4 State Names

This Recommended Standard specifies the states of Forward CLTU service providers. States may be referred to by number (e.g., state 3) or by name. State names are always shown in single quotation marks (e.g., 'active').

1.6.3.2.5 SLE-PDU Names

The names of SLE-PDUs appear in mixed-case (e.g., cltuBindInvocation).

1.6.3.2.6 Data Type Definitions

Data type definitions for the Forward CLTU service are presented in annex A in the form of a set of ASN.1 modules. Regardless of the conventions used elsewhere in this Recommended Standard, the text of the ASN.1 modules is typeset entirely in a fixed-width font.

1.6.3.3 Other Conventions

This Recommended Standard uses the conventions specified in reference [1].

1.7 REFERENCES

The following documents contain provisions which, through reference in this text, constitute provisions of this Recommended Standard. At the time of publication, the editions indicated were valid. All documents are subject to revision, and users of this Recommended Standard are encouraged to investigate the possibility of applying the most recent editions of the documents indicated below. The CCSDS Secretariat maintains a register of currently valid CCSDS Recommended Standards.

NOTES

- 1 A list of informative references is provided in annex G.
- 2 This document takes advantage of the harmonized terminology introduced by restructured documentation of the space link protocols (references [2], [3], and [4]). From an interoperability point of view, they do not introduce any incompatibilities with respect to the original set of space link protocol documents (references [G4], [G5], [G6], and [G7]).
- [1] Cross Support Reference Model—Part 1: Space Link Extension Services. Recommendation for Space Data System Standards, CCSDS 910.4-B-2. Blue Book. Issue 2. Washington, D.C.: CCSDS, October 2005.
- [2] *TC Synchronization and Channel Coding*. Recommendation for Space Data System Standards, CCSDS 231.0-B-1. Blue Book. Issue 1. Washington, D.C.: CCSDS, September 2003.
- [3] *TC Space Data Link Protocol.* Recommendation for Space Data System Standards, CCSDS 232.0-B-1. Blue Book. Issue 1. Washington, D.C.: CCSDS, September 2003.
- [4] *Communications Operation Procedure-1*. Recommendation for Space Data System Standards, CCSDS 232.1-B-1. Blue Book. Issue 1. Washington, D.C.: CCSDS, September 2003.
- [5] *Time Code Formats*. Recommendation for Space Data System Standards, CCSDS 301.0-B-3. Blue Book. Issue 3. Washington, D.C.: CCSDS, January 2002.
- [6] Information Technology—Open Systems Interconnection—Specification of Abstract Syntax Notation One (ASN.1). International Standard, ISO/IEC 8824-1:2002. 3rd ed. Geneva: ISO, 2002
- [7] Information Technology—Open Systems Interconnection—Basic Reference Model: The Basic Model. International Standard, ISO/IEC 7498-1:1994. 2nd ed. Geneva: ISO, 1994.

2 DESCRIPTION OF THE FORWARD CLTU SERVICE

2.1 OVERVIEW

The Forward CLTU service enables the user of the service to send Communications Link Transmission Units (CLTUs) to a spacecraft via an established forward space link channel. A forward space link channel is a physical channel carrying an asynchronous stream of CLTUs (reference [1]).

The service user submits CLTUs, encapsulated in Space Link Extension (SLE) Service Data Units (SLE-SDUs), by means of the CLTU-TRANSFER-DATA operation. Production of the Forward CLTU service by the provider entails processing the CLTUs transferred by the user through the necessary transformations to modulate the Radio Frequency (RF) carrier channel providing uplink communications with the spacecraft.

The Forward CLTU service transmits the CLTUs in the order in which they are submitted by the service user. The provider may perform checks to determine if the CLTU complies with applicable constraints, e.g., that the length of the CLTU is within the maximum size set by service management. However, the provider does not interpret, interrogate, or modify the contents of a CLTU. CLTUs are transmitted bit for bit as received from the service user.

CLTUs may or may not conform to the format defined in reference [2]. The Forward CLTU service may be used to uplink any octet-aligned bit pattern.

The operations defined in section 3 of this Recommended Standard enable a single Forward CLTU service user to interact with a Forward CLTU service provider to:

- a) establish an association between the user and the provider;
- b) send annotated CLTUs to the provider;
- c) obtain notifications and reports regarding status, configuration, and performance of the service;
- d) temporarily stop and later re-start the sending of CLTUs;
- e) release an association.

The Sequence Controlled (AD) and Expedited (BD) Services, as defined in the Communications Operation Procedures (COP) Recommended Standard (reference [3]) are accomplished by higher layer SLE services.

The Forward CLTU service is provided only in the online delivery mode, as defined in reference [1]. The offline delivery mode is the subject of further study.

The provision of Forward CLTU service for access to one physical channel by one service user constitutes one instance of service. Only a single service instance of the Forward CLTU service may exist per physical channel at a time.

2.2 SPACE LINK EXTENSION REFERENCE MODEL

2.2.1 INTRODUCTION

The Forward CLTU service is specified within the framework defined by the SLE Reference Model (reference [1]). The following subsections summarize selected concepts from the SLE reference model.

2.2.2 ABSTRACT OBJECT

An abstract object is a functional entity that interacts with other abstract objects. Objects are of different types, which determine their function and behavior. An object is characterized by its interfaces (one or more), which are called abstract ports, and the operations that are made available through those interfaces.

2.2.3 ABSTRACT SERVICE

An abstract service is the capability provided by a set of operations that an abstract object exposes at one or more of its abstract ports.

NOTE – The concept of an abstract service is to be distinguished from the concept of an (N)-service as defined in the OSI Basic Reference Model (reference [7]). The definition of (N)-service is in terms of the capability provided by one layer in the OSI architecture to the layer above it. The definition of abstract service is in terms of the capability provided by one abstract object to another abstract object. In a cross support scenario, where one Agency is providing an SLE service to another Agency, the object that provides the service typically is associated with one Agency, and the object that uses the service typically is associated with the other Agency.

2.2.4 ABSTRACT BINDING

When two abstract ports have an association established between them, they are said to be bound. The act of establishing such an association is called abstract binding. One object (the initiator) invokes a bind operation which is accepted (or rejected) by another object (the responder).

2.2.5 SERVICE USER/PROVIDER

An object that offers a service to another by means of one or more of its ports is called a service provider (provider). The other object is called a service user (user). An object may be a provider of some services and a user of others.

The terms user and provider are used to distinguish the roles of two interacting objects. In this Recommended Standard, when two objects are involved in provision of a service, the object closer to the space link is considered to be the provider of the service, and the object further from the space link is considered to be the user.

2.2.6 OPERATION

An operation is a procedure or task that one object (the invoker) can request of another (the performer) through a bound port pair.

The terms invoker and performer are used to describe the interaction between two objects as the operations that constitute the service occur. One object invokes an operation that is performed by the other. For most services, each object invokes some operations and performs others.

2.3 SERVICE MANAGEMENT

SLE service management determines the number and schedule of Forward CLTU service instances to be provided, the resources required to enable those service instances, and the initial configuration of all service instances and their supporting resources. SLE service management is the subject of separate CCSDS Recommended Standards.

The SLE Reference Model (reference [1]) distinguishes between service provision and service production:

- a) service provision makes available to the user the operations necessary to obtain the service;
- b) service production transforms the Forward CLTU data channel to the RF carrier channel.

Certain configuration parameters are associated with provision of Forward CLTU service while others are associated with production. Configuration parameters that are associated with the production, such as bit rate and modulation index, can potentially impact SLE Complex resources. Consequently, only service management may modify production configuration parameter values. The Forward CLTU service user may modify some provision configuration parameters through operations specified in this Recommended Standard.

2.4 ARCHITECTURE MODEL – FUNCTIONAL VIEW

2.4.1 FORWARD TC SPACE LINK PROCESSING SLE FUNCTIONAL GROUP

The Forward Telecommand (TC) Space Link Processing SLE Functional Group (SLE-FG) (shown in figure 2-1) produces the Forward CLTU service.

CCSDS RECOMMENDED STANDARD FOR SLE FCLTU SERVICE

As described in reference [1], the Forward TC Space Link Processing SLE-FG consumes one CLTU data channel consisting of a stream of CLTU SLE-SDUs. The SLE-SDUs that encapsulate the CLTUs contain control and annotation data that specify radiation time and other parameters to aid in processing the data (see 3.6). The Forward TC Space Link Processing SLE-FG uses these data to extract the CLTUs and inject them into the asynchronous physical channel.

NOTE – Per physical forward channel, only a single instance of the Forward CLTU service is supported at any point in time.

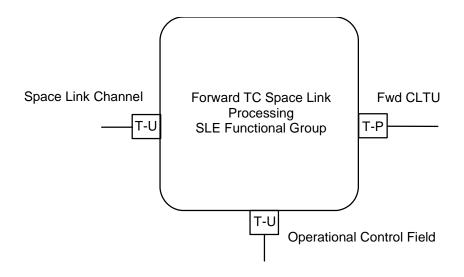


Figure 2-1: Forward TC Space Link Processing SLE-FG

The Forward TC Space Link Processing SLE-FG performs the following functions with respect to the Forward CLTU service:

- a) consumes one CLTU data channel and extracts CLTUs encapsulated in SLE Service Data Units (SLE-SDUs);
- b) consumes one Operational Control Field (OCF) data channel and extracts the Communications Link Control Words (CLCWs). Based on the values in the CLCWs, the Forward CLTU service determines whether the physical channel is available;
- NOTE CLCWs may be ignored, as an option set by Service Management. See 3.1.9 and table 3-11.
- c) performs the following:
 - 1) generates the acquisition sequence and idle sequence on the physical channel in accordance with the PLOP in effect;
 - 2) utilizes the underlying antenna steering capabilities provided by the ground element;

- 3) modulates the CLTUs as a stream of bits on the ground-to-space RF channel; and
- 4) radiates the signal to the spacecraft.

2.4.2 FORWARD CLTU SERVICE PRODUCTION AND PROVISION

Forward CLTU **production** is concerned with radiating CLTUs extracted from a stream of SLE-SDUs according to the CLTU control and annotation information in the SLE-SDU and according to the configuration set up by service management. Forward CLTU service **provision** is concerned with receiving a stream of SLE-SDUs from a Forward CLTU service user. Service provision addresses such matters as when service is provided (e.g., service start and stop times), and how service is provided (e.g., which events are notified to the user).

The SLE-SDUs consumed by the Forward CLTU service are sent by the service user by means of the Forward CLTU service operations defined in section 3. These operations also provide additional functionality to facilitate the provision of service, i.e., enabling the exchange of SLE-SDUs across a remote interface. The service operations are realized as SLE protocol data units (SLE-PDUs) which are exchanged between the Forward CLTU service provider and the Forward CLTU service user by means of an underlying communications service. The general relationship between SL-DUs, SLE-SDUs, and SLE-PDUs is illustrated in figure 2-2.

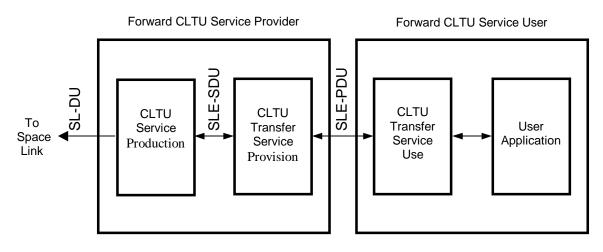


Figure 2-2: Forward CLTU Service Production and Provision

Production of the Forward CLTU service by the provider occurs during the space link session; in general, service production will largely overlap with service provision. Production status affects the provision of the service, as specified in sections 3 and 4, and reviewed in annex B.

2.5 ARCHITECTURE MODEL – CROSS-SUPPORT VIEW

The management and control of the production and provision of the SLE transfer services is described in general terms in reference [1]. Figure 2-3 shows an example operational scenario and the related binding of the Forward CLTU transfer service ports and SLE management ports. This example shows an SLE Complex with one Forward Space Link Processing SLE-FG instance; it is providing one instance of Forward CLTU service to a Mission Data Operations System (MDOS). As this figure shows, only a single Mission User Entity can use the Forward CLTU service provided by a single Forward Space Link Processing SLE-FG.

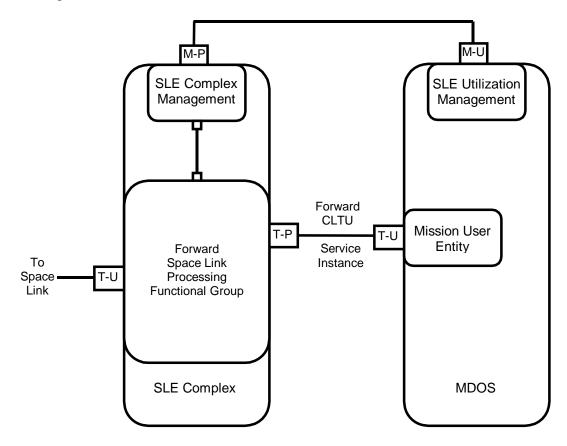


Figure 2-3: Example of Management and Provision of Forward CLTU Service

2.6 FUNCTIONAL DESCRIPTION

2.6.1 GENERAL

This subsection describes the Forward CLTU service with respect to scheduling, configuration, underlying services, provider states and protocol considerations.

2.6.2 SCHEDULING AND CONFIGURATION

SLE Utilization Management negotiates with SLE Complex Management to establish mutually agreed upon SLE service packages. Among other things, SLE service packages specify what service instances are to be provided, when those services are to be provided, and what resources are needed to enable those services.

Service packages also specify the initial values of the mission-dependent parameters required for service production and provision. Forward CLTU service production parameters include such things as bit rate, modulation index, and subcarrier frequency. Provision parameters include such things as scheduled start and stop times of the Forward CLTU service instance.

Service production is guaranteed to occur only as needed to support service packages that have been scheduled and mutually agreed upon by SLE Complex Management and SLE Utilization Management. Service provision occurs only within the bounds of the agreed upon schedule of service instances and only during those periods when there is an association between the service provider and the service user.

2.6.3 UNDERLYING SERVICES

The CLTU service does not depend on any other SLE transfer service. Provision of the CLTU Transfer service does depend on:

- a) service management for scheduling, resources, and configuration; the schedule for a Forward CLTU service instance must be compliant with the schedule of the underlying equipment such as antennas, etc. The Forward CLTU service relies on service management actions for establishment of the space link, management of the PLOP and, when possible, recovery from production interruption;
- b) the availability of a suitable communications service to enable the exchange of information between the CLTU service user and provider; and
- c) the functioning of CLTU production resources (e.g., modulator(s), up-converter) to produce the forward physical channel.

2.6.4 PROTOCOL DESCRIPTION

2.6.4.1 CLTU Operations

The operations that constitute the Forward CLTU service are listed in table 2-1. Section 3 of this Recommended Standard contains the detailed specification of these operations.

Service Operation	Invoked By	Purpose	Con- firmed
CLTU-BIND	Initiator (User)	To establish an association with the provider	Yes
CLTU-UNBIND	Initiator (User)	To release an association previously established by a CLTU-BIND operation	Yes
CLTU-START	User	To request that the SLE service provider prepare to accept CLTU-TRANSFER-DATA operations	Yes
CLTU-STOP	User	To request that the SLE service provider stop service provision and production.	Yes
CLTU-TRANSFER-DATA	User	To transfer a CLTU to the service provider	Yes
CLTU-ASYNC-NOTIFY	Provider	To notify the user of an event affecting production or provision of the Forward CLTU service	No
CLTU-SCHEDULE- STATUS-REPORT	User	To request that the provider send a status report immediately or periodically, or stop reporting	Yes
CLTU-STATUS-REPORT	Provider	To send a status report to the user	No
CLTU-GET-PARAMETER	User	To ascertain the value of an SLE service parameter (see table 3-11)	Yes
CLTU-THROW-EVENT	User	To forward an event that requires Complex Management to take the actions defined for this event	Yes
CLTU-PEER-ABORT	User or Provider	To notify the peer system that the local system detected an error that requires the association to be terminated	No

Table 2-1: Forward CLTU Service Operations

2.6.4.2 States of the Service Provider

Once a Forward CLTU service instance is created, the Forward CLTU service provider is in one of three states, as follows:

- a) State 1 ('unbound'): In state 1, all resources required to enable the provision of the Forward CLTU service have been allocated, and all objects required to provide the service have been instantiated. However, no association yet exists between the user and the provider (i.e., the Forward CLTU transfer service provider port is not bound).
- b) State 2 ('ready'): In state 2, an association has been established between the user and the provider, and they may interact by means of the operations described in section 3 of this Recommended Standard. However, sending of CLTUs from the user to the provider (by means of the CLTU-TRANSFER-DATA operation) is not permitted. The user may enable the delivery of CLTUs by means of the appropriate service operation (CLTU-START), which, in turn, will cause the provider to transition to state 3 ('active').
- c) State 3 ('active'): State 3 resembles state 2 ('ready'), except that now the user can send CLTUs and the provider is enabled to radiate CLTUs to the spacecraft. The service continues in this state until the user invokes the CLTU-STOP operation to cause the provider to suspend transmission of CLTUs and transition back to state 2.

A simplified state transition diagram for the Forward CLTU service provider is shown in figure 2-4. A detailed state transition matrix is provided in 4.2.

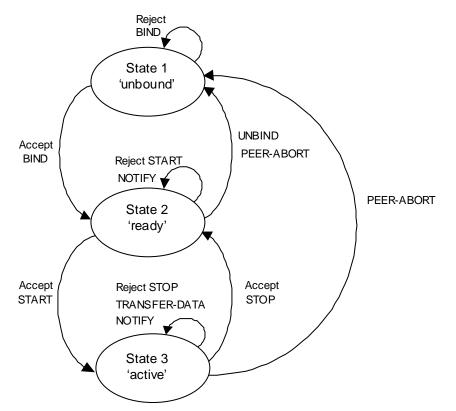


Figure 2-4: Simplified Forward CLTU Service Provider State Transition Diagram

2.6.4.3 Terminating an Association

An association is released normally when a CLTU-UNBIND is issued by the user (the initiator of the association) and accepted by the provider (the responder). An association may be aborted by either the user or the provider by means of the CLTU-PEER-ABORT operation. An association may also be aborted because of a failure in the underlying communications system. Such failures are signaled to the local application entity by the 'protocol abort' event described in 4.1.5.

2.6.4.4 Effects of Association Termination

The production of CLTUs stops immediately following the termination of an association, except for a CLTU in the process of being radiated. Any buffered CLTUs are discarded. The only exception to this occurs when the association is terminated due to a protocol abort, and the protocol-abort-mode option has been set to 'continue'; in this case, production of CLTUs continues, and buffered CLTUs are not discarded.

When an association is terminated, no further operations can be exchanged between the user and the provider. The systems may re-establish an association via a new CLTU-BIND operation, if that is consistent with the schedule for provision of service. Status information is not preserved after an association terminates and is not available to the new association with the following exceptions:

- a) statistics reported by means of the CLTU-STATUS-REPORT operation, such as the number of CLTUs processed (see 3.9), shall be accumulated for the entire service instance provision period;
- b) parameters that serve to relate notifications on an activity to operations that triggered this activity will not be altered when the association is released or aborted.

2.6.4.5 Technology-specific Aspects—Interoperability and the Underlying Communications Service

This Recommended Standard defines the Forward CLTU service. Provision of the Forward CLTU service in a real system also requires a specification of how the service is mapped to a communications service, such that all invocations and returns of the Forward CLTU service operations can be conveyed between the user and the provider. In order not to restrict the applicability of this Recommended Standard to a specific communications technology, as few assumptions as possible have been made about the characteristics of the underlying communications service (see 1.3.1).

The service interface between the user and the provider is specified in this Recommended Standard in terms of the operations that the service provides. Those operations are realized by mapping the service operation invocations and returns to protocol data units that can be conveyed by means of the underlying communications service. This Recommended Standard conceptualizes such mapping in two parts:

- a) Forward CLTU service operation invocations and returns (defined in section 3) are mapped to SLE-PDUs (defined in annex A);
- b) SLE-PDUs are mapped to protocol data units that can be conveyed by means of the underlying communications service.

The mapping of Forward CLTU service operation invocations and returns to SLE-PDUs is specified by this Recommended Standard. The mapping of SLE-PDUs to an underlying communications service is intentionally outside the scope of this Recommended Standard (e.g., so that the Forward CLTU service may be mapped to more than one communications technology). In order to achieve interoperability, the user and provider must conform not only to this Recommended Standard but also to an agreed upon specification of the mapping of the Forward CLTU service to the underlying communications service. The specification of a mapping of the Forward CLTU service onto a particular communications service must address such points as:

- a) selection of communications network(s) to ensure connectivity;
- b) compatible configuration of protocol stacks (e.g., timeout values);
- c) specification of port-identifiers, and their translation onto the communications technology;
- d) specification of security related information.

Figure 2-5 illustrates a communications realization of the Forward CLTU service that results from such a mapping. The specification of such mappings is the subject of separate CCSDS Recommended Standards.

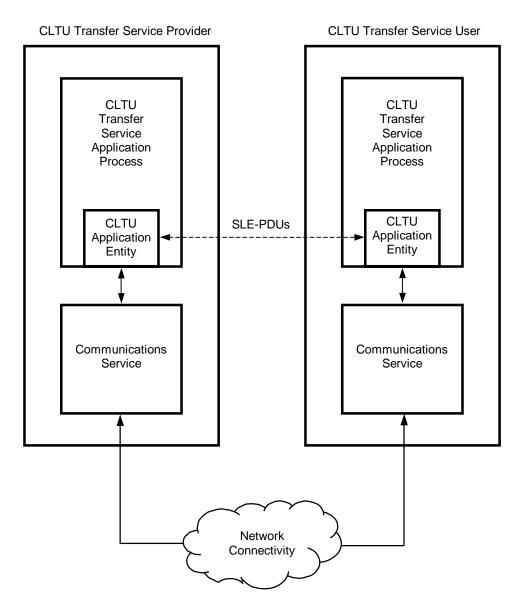


Figure 2-5: Communications Realization of Forward CLTU Service

Because the operations of the Forward CLTU service are relatively simple, once an association is in place between the service user and the service provider, the technology specific elements involved in the exchange of SLE-PDUs are generally minor. However, the way an association is established (i.e., the binding) tends to vary significantly depending on the communications technology in use. Nonetheless, the CLTU-BIND and CLTU-UNBIND operations as specified in this document are intended to be 'technology neutral'. This neutrality is achieved as described in the following paragraphs.

For purposes of the communications mapping, the endpoints of an SLE association are identified by port identifiers, namely, an 'initiator port identifier' and a 'responder port identifier'. The port identifiers represent all the technology-specific addressing information

CCSDS RECOMMENDED STANDARD FOR SLE FCLTU SERVICE

needed to establish communications between the user and provider and to route SLE-PDUs between them. The initiator port identifier identifies the endpoint that will invoke the CLTU-BIND operation (initiator). The responder port identifier identifies the endpoint that will perform the CLTU-BIND operation (responder). Generally speaking, the information represented by a port identifier consists of:

- a) information needed to route data between two real systems over a communications channel or network; and
- b) information needed to route data within a real system to a particular application entity.

For example, the information represented by a port identifier might be the combination of an Internet Protocol (IP) network address and a Transmission Control Protocol (TCP) port number or the combination of an OSI network address and an associated set of service access points (SAPs).

The exact relationship between SLE port identifiers and communications ports provided by the underlying communications service must be specified by the mapping of the Forward CLTU service to the underlying communications service.

One possible mapping of the SLE transfer service to the TCP/IP communications service is specified in [G8]. As part of this mapping, also issues such as sizing of TCP buffers in accordance with the bandwidth-delay product of the communication link and ways to manage relative priority of transfer services concurrently using the same connectivity are to be addressed.

In order for an SLE association to be established, SLE Complex Management and SLE Utilization Management must agree beforehand on the responder port identifier for the association. The responder needs the information represented by the responder port identifier to ensure that resources are allocated to recognize and respond to a CLTU-BIND invocation for that association. The initiator needs the information to ensure that the CLTU-BIND invocation will be communicated to the appropriate responder.

In general, it is not necessary for SLE Complex Management and SLE Utilization Management to agree beforehand on the initiator port identifier for the association. Rather, the initiator should communicate that information to the responder in conjunction with the CLTU-BIND invocation. The exact means by which the initiator port identifier is provided to the responder is technology-specific and must be specified by the mapping of the Forward CLTU service to the underlying communications service.

The responder port identifier is included as a parameter of the CLTU-BIND operation. While it is only necessary that the SLE application entity communicate the information represented by the port identifiers to the underlying communications service, the responder port identifier is provided as a parameter of the CLTU-BIND operation to allow for the possible simplification of the implementation of a gateway.

CCSDS RECOMMENDED STANDARD FOR SLE FCLTU SERVICE

The information represented by the responder port identifier is technology-specific. In order to define the CLTU-BIND operation in a way that is not technology-specific, the responder-port-identifier parameter of the CLTU-BIND operation is defined to be a logical name. A logical name is an arbitrary identifier that has an appropriately chosen and agreed upon translation to technology-specific information. Prior to the start time of a service instance, SLE Complex Management and SLE Utilization must mutually agree upon the value of the responder port identifier (and its translation) applicable to that service instance. The actual process of translating logical names to technology-specific information is considered a local matter. The translation methodology may rely on simple techniques such as look-up tables or may use more elaborate mechanisms such as naming or directory services.

The above discussion describes the case that both the user and provider applications are implemented using the same communications service. It is possible to achieve interoperability even if the user and provider use different communications services. However, in that case interoperability requires the use of an appropriate gateway.

2.6.4.6 Buffering

The Forward CLTU service buffers the CLTUs for the primary purpose of maintaining radiation of a steady stream of CLTUs despite variable latency over the ground communications channel. All transfers of CLTUs from the service user to the service provider must occur within the scheduled service instance provision period.

2.7 OPERATIONAL SCENARIO

Prior to the actual provision of service, start and stop times for both the space link session and the associated Forward CLTU service instance are negotiated between SLE Complex Management and SLE Utilization Management. Configuration and other information needed to enable the service are also agreed.

Some time before the scheduled start time of the Forward CLTU service instance, the service instance is created by SLE Complex Management. Initially, the service provider is in state 1 ('unbound'). At the scheduled start time of the space link session, the SLE Complex establishes the forward link to the spacecraft and initiates the production of Forward CLTU service. Typically (but not necessarily) the start time of the service instance will precede by a small margin the start time of the space link session to allow the user to bind to the service before the start of the space link session.

The following illustrates a typical sequence of operations between the user and the provider of the Forward CLTU service. A complete definition of the operations is found in section 3; the formal specification of provider behavior is presented in section 4.

a) The user invokes the CLTU-BIND operation to establish an association.

- b) The provider, when configured to monitor uplink status by examining the No RF Available and/or No Bit Lock flags returned from the spacecraft in the Communications Link Control Word (CLCW), performs the necessary operations to receive the Operational Control Field (OCF) as provided by the Return Frame Processing SLE-FG.
- c) The provider monitors equipment readiness, the status of the physical channel and (when configured to do so) the uplink status. When production status changes to 'operational' the provider sends CLTU-ASYNC-NOTIFY to the user.
- NOTE Modulation of the uplink signal with acquisition sequence and idle sequence, in accordance with the PLOP in effect, is under the control of service management.
- d) The user sends CLTU-START, and the provider transitions to state 3, 'active'.
- e) The user sends a CLTU-TRANSFER-DATA operation to the provider. The provider verifies the invocation, and if acceptable, buffers the CLTU until the specified earliest-radiation-time is reached.
- f) Additional CLTUs may be sent by the user and buffered.
- NOTE The user may perform steps, d), e) and f), invoking CLTU-START and CLTU-TRANSFER-DATA, before the production status becomes operational as described in step c).
- g) At the time specified for start of radiation, if production status is operational, the first CLTU is injected into the physical channel and modulated onto the RF carrier. The signal is radiated to the spacecraft. If no start time was specified in the CLTU-TRANSFER-DATA operation, the CLTU is radiated as soon as received, or whenever the production status becomes operational, if that is later.
- h) Successive CLTUs are processed in similar fashion after the delay period (if any) specified in the preceding CLTU is satisfied.
- i) The user transfers the last CLTU to the provider.
- j) The provider completes processing the buffered CLTUs. When the provider's CLTU buffer is empty, it sends CLTU-ASYNC-NOTIFY to inform the user.
- k) The user sends CLTU-STOP and the provider transitions to state 2, 'ready'.
- 1) The user performs CLTU-UNBIND to release the association.

2.8 SECURITY ASPECTS OF THE SLE FORWARD CLTU TRANSFER SERVICE

2.8.1 SECURITY BACKGROUND/INTRODUCTION

The SLE transfer services explicitly provide authentication and access control. Additional security capabilities, if required, are levied on the underlying communication services that support the SLE transfer services. The SLE transfer services are defined as layered application services operating over underlying communication services that must meet certain requirements but which are otherwise unspecified. Selection of the underlying communication services over which real SLE implementations connect is based on the requirements of the communicating parties and/or the availability of CCSDS-standard communication technology profiles and proxy specifications. Different underlying communication technology profiles are intended to address not only different performance requirements but also different security requirements. Missions and service providers are expected to select from these technology profiles to acquire the performance and security capabilities appropriate to the mission. Specification of the various underlying communication technologies, and in particular their associated security provisions, are outside the scope of this Recommended Standard.

The SLE Forward CLTU transfer service transfers data that is destined for a mission spacecraft. As such, the SLE Forward CLTU transfer service has custody of the data for only a portion of the end-to-end data path between MDOS and mission spacecraft. Consequently the ability of an SLE transfer service to secure the transfer of mission spacecraft data is limited to that portion of the end-to-end path that is provided by the SLE transfer service (i.e., the terrestrial link between the MDOS and the ground termination of the ground-space link to the mission spacecraft). End-to-end security must also involve securing the data as it crosses the ground-space link, which can be provided by some combination of securing the mission data itself (e.g., encryption of the mission data within CCSDS space packets) and securing the ground-space link (e.g., encryption of the physical ground-space link). Thus while the SLE Forward CLTU transfer service plays a role in the end-to-end security of the data path, it does not control and cannot ensure that end-to-end security. This component perspective is reflected in the security provisions of the SLE transfer services.

2.8.2 STATEMENTS OF SECURITY CONCERNS

This section identifies SLE Forward CLTU transfer service support for capabilities that responds to these security concerns in the areas of data privacy, data integrity, authentication, access control, availability of resources, and auditing.

2.8.2.1 Data Privacy (also known as Confidentiality)

This SLE Forward CLTU transfer service specification does not define explicit data privacy requirements or capabilities to ensure data privacy. Data privacy is expected to be ensured outside of the SLE transfer service layer, by the mission application processes that communicate over the SLE transfer service, in the underlying communication service that

lies under the SLE transfer service, or some combination of both. For example, mission application processes might apply end-to-end encryption to the contents of the CCSDS space link data units carried as data by the SLE transfer service. Alternatively or in addition, the network connection between the SLE entities might be encrypted to provide data privacy in the underlying communication network.

2.8.2.2 Data Integrity

The SLE Forward CLTU service requires that each transferred CLTU be accompanied by a sequence number, which must increase monotonically. Failure of a CLTU to be accompanied by the expected sequence number causes the CLTU to be rejected (see 3.6.2.13.1 d)). This constrains the ability of a third party to inject additional command data into an active Forward CLTU transfer service instance.

The SLE Forward CLTU transfer service defines and enforces a strict sequence of operations that constrain the ability of a third party to inject operation invocations or returns into the transfer service association between a service user and provider (see 4.2.2). This constrains the ability of a third party to seize control of an active Forward CLTU transfer service instance without detection.

The SLE Forward CLTU transfer service requires that the underlying communication service transfer data in sequence, completely and with integrity, without duplication, with flow control that notifies the application layer in the event of congestion, and with notification to the application layer in the event that communication between the service user and the service provider is disrupted (see 1.3.1). No specific mechanisms are identified, as they will be an integral part of the underlying communication service.

2.8.2.3 Authentication

This SLE Forward CLTU transfer service specification defines authentication requirements (see 3.1.5), and defines initiator-identifier, responder-identifier, invoker-credentials, and performer-credentials parameters of the service operation invocations and returns that are used to perform SLE transfer service authentication. The procedure by which SLE transfer service operation invocations and returns are authenticated is described in annex F of the Cross Support Concept Green Book (reference [G3]). The SLE transfer service authentication capability can be selectively set to authenticate at one of three levels: authenticate every invocation and return, authenticate only the BIND operation invocation and return, or perform no authentication. Depending upon the inherent authentication available from the underlying communication network, the security environment in which the SLE service user and provider are operating, and the security requirements of the spaceflight mission, the SLE transfer service authentication level can be adapted by choosing the SLE operation invocation and returns that shall be authenticated. Furthermore the mechanism used for generating and checking the credentials and thus the level of protection against masquerading (simple or strong authentication) can be selected in accordance with the results of a threat analysis.

2.8.2.4 Access Control

This SLE Forward CLTU transfer service specification defines access control requirements (see 3.1.4), and defines initiator-identifier and responder-identifier parameters of the service operation invocations and returns that are used to perform SLE transfer service access control. The procedure by which access to SLE transfer services is controlled is described in annex F of the Cross Support Concept Green Book (reference [G3]).

2.8.2.5 Availability of Resources

The SLE transfer services are provided via communication networks that have some limit to the resources available to support those SLE transfer services. If these resources can be diverted from their support of the SLE transfer services (in what is commonly known as 'denial of service') then the performance of the SLE transfer services may be curtailed or inhibited. This SLE Forward CLTU transfer service specification does not define explicit capabilities to prevent denial of service. Resource availability is expected to be ensured by appropriate capabilities in the underlying communication service. The specific capabilities will be dependent upon the technologies used in the underlying communication service and the security environment in which the transfer service user and provider operate.

2.8.2.6 Auditing

This SLE Forward CLTU transfer service specification does not define explicit security auditing requirements or capabilities. Security auditing is expected to be negotiated and implemented bilaterally between the spaceflight mission and the service provider.

2.8.3 POTENTIAL THREATS AND ATTACK SCENARIOS

The SLE Forward CLTU transfer service depends on unspecified mechanisms operating above the SLE transfer service (between a mission spacecraft application process and its peer application process on the ground), underneath the SLE transfer service in the underlying communication service, or some combination of both, to ensure data privacy (confidentiality). If no such mechanisms are actually implemented, or the mechanisms selected are inadequate or inappropriate to the network environment in which the mission is operating, an attacker could read the command data contained in the Forward CLTU protocol data units as they traverse the WAN between service user and service provider.

The SLE Forward CLTU transfer service constrains the ability of a third party to seize control of an active SLE transfer service instance, or to inject extra command data into a service instance, but it does not specify mechanisms that would prevent an attacker from intercepting the protocol data units and replacing the contents of the data parameter. The prevention of such a replacement attack depends on unspecified mechanisms operating above the SLE transfer service (between a mission spacecraft application process and its peer

application process on the ground), underneath the SLE transfer service in the underlying communication service, in bilaterally-agreed extra capabilities applied to the SLE transfer service (e.g., encryption of the data parameter) or some combination of the three. If no such mechanisms are actually implemented, or the mechanisms selected are inadequate or inappropriate to the network environment in which the mission is operating, an attacker could 'hijack' an established SLE Forward CLTU transfer service instance and overwrite the commands in the protocol data units to subvert or destroy the operation of the spacecraft.

If the SLE transfer service authentication capability is not used and if authentication is not ensured by the underlying communication service, attackers may somehow obtain valid initiator-identifier values and use them to initiate SLE transfer service instances by which they could subvert or destroy the mission.

The SLE Forward CLTU transfer service depends on unspecified mechanisms operating in the underlying communication service to ensure that the supporting network has sufficient resources to provide sufficient support to legitimate users. If no such mechanisms are actually implemented, or the mechanisms selected are inadequate or inappropriate to the network environment in which the mission is operating, an attacker could prevent legitimate users from communicating with their spacecraft, causing degradation or even loss of the mission.

If the provider of SLE Forward CLTU transfers service provides no security auditing capabilities, or if a user chooses not to employ auditing capabilities that do exist, then attackers may delay or escape detection long enough to do serious (or increasingly serious) harm to the mission.

2.8.4 CONSEQUENCES OF NOT APPLYING SECURITY

The consequences of not applying security to the SLE Forward CLTU transfer service are possible degradation and loss of ability to command the spacecraft, and even loss of the spacecraft itself.

3 FORWARD CLTU SERVICE OPERATIONS

NOTE – This section (3) specifies the processing of valid SLE-PDUs (i.e., those that are recognized as the invocation or return of a CLTUS service operation). Subsection 3.1 specifies behaviors that are generally applicable to all operations. Subsections 3.2 through 3.12 specify individual operations. Handling of invalid SLE-PDUs is specified in subsection 4.1.

3.1 GENERAL CONSIDERATIONS

3.1.1 RESULT OF OPERATIONS

3.1.1.1 All confirmed operations shall report on the outcome of the operation in a return, except as specified otherwise in section 4.

3.1.1.2 All returns shall include a result parameter that indicates whether the outcome of the operation was successful ('positive result') or unsuccessful ('negative result').

3.1.1.3 In the event of a 'negative result', the return shall also include a diagnostic parameter that is descriptive of the reason for the 'negative result'.

NOTE – Possible values of the diagnostic parameter are listed in the description of each operation.

3.1.1.4 A diagnostic parameter value of 'other reason' shall be returned only if no other value in the list adequately describes the reason for the 'negative result'.

3.1.2 PARAMETER TYPES

The types of all parameters shall conform to the abstract syntax specified in annex A.

NOTE – Some parameter types in annex A are chosen such that possible future extensions of the range of allowed values of a parameter will not cause a type mismatch. For example, parameters that logically are of the 'enumerated' type are specified as being of the 'named integer' type.

3.1.3 PARAMETER CHECKING

3.1.3.1 Validity checks shall be performed on the values of parameters associated with an operation.

NOTE – Rules governing the validity of parameter values are included in the specification of individual operations. General reasons for regarding a parameter value as invalid are specified in the following subsections.

3.1.3.2 A parameter shall be treated as invalid if:

a) its value is outside the range or not in the set of values currently permitted by service management for the given parameter;

- b) its value is in conflict with the value of another parameter in the same invocation (e.g., if in CLTU-TRANSFER-DATA the time specified in the earliest-radiation-time parameter is later than the time specified in the latest-radiation-time parameter);
- c) its value is in conflict with the current provider configuration (e.g., the minimum delay time between CLTUs parameter as set by service management is longer than the delay-time value the CLTU-TRANSFER-DATA invocation contains).

3.1.3.3 If a parameter value is not valid, the operation shall not be performed, and, for confirmed operations, a report of 'negative result' shall be returned to the invoker.

3.1.3.4 Except as noted in 3.2.2.11, checks for invalid parameters or for other conditions that can cause a report of 'negative result' should be performed in the order in which diagnostics are listed in the descriptions of the operations, and the diagnostic parameter should be set to the value defined for the first problem found.

3.1.3.5 In the case that an implementation does not adhere to the sequence of checks as specified by the sequence of diagnostic values, such implementation shall specify the sequence in which the checks are actually performed.

3.1.4 ACCESS CONTROL

3.1.4.1 The Forward CLTU service shall implement access control based on the identity of the initiator and responder. Access control is performed at two levels:

- a) the initiator must be registered at the responder and the responder must be registered at the initiator;
- b) the initiator and responder must be authorized for the given service instance.

3.1.4.2 The initiator shall have access to a registry of authorized responders and the responder shall have access to a registry of authorized initiators. These registries shall be maintained by SLE Complex Management and SLE Utilization Management, respectively.

3.1.4.3 Service management shall specify the authorized initiator and responder for each service instance.

3.1.4.4 The initiator and responder shall indicate their identity by setting the parameters initiator-identifier and responder-identifier in the CLTU-BIND operation to the values assigned by service management.

NOTE – A conformant implementation shall be capable of supporting the full range or set as specified in annex A.

3.1.5 AUTHENTICATION

NOTE – Requirements for security depend on the application and the environment of the SLE Complexes and the MDOS (e.g., whether closed or public networks are used or if access is only from physically restricted areas). In many environments, security may be provided by the communications service, transparently to the SLE application. This Recommended Standard does not preclude the use of security features that are provided by the communications service or the local environment, nor does it assume the availability of such features.

3.1.5.1 The Forward CLTU service shall provide the following options with respect to level of authentication of invocations and returns of operations:

- a) 'all': all Forward CLTU invocations and returns, except the invocation of CLTU-PEER-ABORT, shall be authenticated;
- b) 'bind': only the CLTU-BIND invocation and return shall be authenticated;
- c) 'none': no Forward CLTU invocations or returns shall be authenticated.

3.1.5.2 SLE Complex Management and SLE Utilization Management shall agree on the level of authentication to be required for an association between a service user and a Forward CLTU service provider and shall configure both entities accordingly.

3.1.5.3 SLE Complex Management and SLE Utilization Management shall agree on the algorithm used to generate and check credentials parameters and make this algorithm known to the service user and service provider, together with associated parameters such as passwords or keys as necessary for the adopted algorithm.

NOTES

- 1 The specification of the algorithms themselves is outside the scope of this Recommended Standard.
- 2 The initiator-identifier and responder-identifier parameters of the CLTU-BIND operation identify the user and provider, respectively, and therefore the applicable authentication level and algorithm necessary to generate and check credentials.

3.1.5.4 For operations for which authentication of credentials is required by terms of the agreement between SLE Complex Management and SLE Utilization Management:

- a) invocations shall include an invoker-credentials parameter to permit the performer to authenticate the invocation; and
- b) returns shall include a performer-credentials parameter to permit the invoker to authenticate the return.

CCSDS RECOMMENDED STANDARD FOR SLE FCLTU SERVICE

3.1.5.5 For operations for which authentication is not required, the invoker-credentials or performer-credentials parameter should be set to the value 'unused' to signify that the invocation or return does not carry credentials.

3.1.6 BLOCKING AND NON-BLOCKING OPERATIONS

3.1.6.1 To support applications that may need to invoke several operations concurrently, the invoke-ID parameter is specified for all confirmed operations except CLTU-BIND and CLTU-UNBIND.

NOTES

- 1 The invoke-ID parameter allows the invoker to correlate a particular return to the invocation that prompted it.
- 2 Confirmed operations that include the invoke-ID parameter are non-blocking operations; those that do not are blocking operations. Unconfirmed operations are always non-blocking.

3.1.6.2 After invoking a blocking operation, the invoker shall not invoke another operation for the same service instance until the return from the blocking operation is received; except that, if the return from a blocking operation is not received in a timely manner, the invoker may invoke CLTU-PEER-ABORT to terminate the association.

3.1.6.3 After invoking a non-blocking operation, the invoker may invoke another operation without waiting for the return from the first invocation.

3.1.6.4 The value of the invoke-ID parameter shall be an invoker-supplied arbitrary integer value that shall be returned, unchanged, by the performer.

3.1.6.5 The invocation of a non-blocking operation shall be rejected with the diagnostic 'duplicate invoke id' if it includes an invoke-ID whose value is the same as that of another invocation that is awaiting confirmation within the context of the same service instance.

3.1.6.6 To ensure that the Forward CLTU service behaves in a predictable manner, the effects of operations shall be as though the operations were performed in the order that their invocations were received by the performer.

3.1.6.7 The invoker may choose not to exploit the non-blocking capability and always wait for the return from a non-blocking operation before invoking another operation.

NOTE – An invoker wishing to operate in blocking mode, i.e., to invoke a new operation only after the return from the previous operation has been received, may use a constant value for the invoke-ID parameter. As long as a return is still outstanding, the performer will reject any further invocations.

3.1.6.8 Compliance with this Recommended Standard does not require the performer to process invocations concurrently; however, the performer must accept invocations from a non-blocking invoker and buffer and serialize them by local means not visible externally.

3.1.7 TIME

3.1.7.1 The time reference for all parameters containing a time value shall be based on Coordinated Universal Time (UTC).

3.1.7.2 The type of parameters containing a time value shall be the CCSDS Day Segmented (CDS) time code format (reference [5]) with an epoch of 1958-01-01 and a 16-bit day segment. Depending on the F-CLTU service provider capabilities and/or the supported mission requirements, the time tag may have either a resolution of microseconds or a resolution of picoseconds.

3.1.7.3 All time values shall be expressed to a precision of at least one-tenth (0.1) of a second.

3.1.7.4 All time value shall be accurate to within one-tenth (0.1) of a second or better.

3.1.8 DELIVERY MODES

3.1.8.1 Forward Online Delivery

3.1.8.1.1 Forward online delivery service provision shall occur at the same time as service production, i.e., during a space link session.

3.1.8.1.2 CLTUs supplied by the service user shall be buffered by the service provider until they are processed.

3.1.8.1.3 The buffer used by the service provider exists only during service provisioning.

3.1.8.1.4 The timing of CLTU processing shall be determined by the order of CLTUs in the buffer and any annotation data provided with the CLTUs.

NOTE – The forward online delivery mode is defined in this Recommended Standard.

3.1.8.2 Forward Offline Delivery

The forward offline delivery mode is outside the scope of this version of this Recommended Standard.

3.1.9 SETTING OF PARAMETERS

3.1.9.1 A Forward CLTU provider shall permit setting of the service configuration parameters as specified in table 3-1.

3.1.9.2 The range or set of values a parameter may assume is constrained by specification of its data type (see annex A).

3.1.9.3 Service management may further constrain the allowed values for a given service instance.

Parameter	Service Management	CLTU- START Operation	CLTU- SCHEDULE- STATUS- REPORT Operation	CLTU- THROW- EVENT Operation (NOTE 3)
acquisition-sequence-length	Х			
bit-lock-required	Х			
clcw-physical-channel	Х			
clcw-global-VCID	Х			
delivery-mode	Х			
expected-cltu-identification		Х		
expected-event-invocation- identification				Х
maximum-cltu-length	Х			
maximum-reporting-cycle	Х			
minimum-delay-time	Х			
minimum-reporting-cycle	Х			
modulation-frequency	Х			
modulation-index	Х			
notification-mode	Х			
plop-1-idle-sequence-length	Х			
plop-in-effect	Х			
protocol-abort-mode	Х			
reporting-cycle			Х	
return-timeout-period	Х			
rf-available-required	Х			

 Table 3-1: Setting of Forward CLTU Service Configuration Parameters

CCSDS RECOMMENDED STANDARD FOR SLE FCLTU SERVICE

Parameter	Service Management	CLTU- START Operation	CLTU- SCHEDULE- STATUS- REPORT Operation	CLTU- THROW- EVENT Operation (NOTE 3)
service-instance-provision- period	х			
service-version-number	Х			
subcarrier-to-bit-rate-ratio	Х			

NOTES

- 1 Further details on protocol-abort-mode are discussed in 4.1.5. The notification-mode parameter is described in 3.7.2.3. Other parameters are presented and described in table 3-11. A complete list of parameters that may affect service production is to be found in the service management suite of documents (see 1.5.2).
- 2 The user can ascertain the current value of the parameters presented in table 3-11 by means of the CLTU-GET-PARAMETER operation.
- 3 The ability to modify selected service configuration parameters using the CLTU-THROW-EVENT operation is allowed but not mandated in this Recommended Standard.

3.1.10 PROVIDER BUFFERING REQUIREMENTS

3.1.10.1 The service package shall specify the amount of buffering the provider must maintain.

3.1.10.2 The amount of buffer space shall be specified in terms of the number of octets that can be stored.

3.1.10.3 The service provider shall buffer only complete CLTUs.

3.1.11 ACCOUNTING SUMMARY

Statistical information to be collected over a period of time shall always refer to the service instance provision period.

3.2 CLTU-BIND

3.2.1 PURPOSE

3.2.1.1 The initiator shall invoke the CLTU-BIND operation to establish an association between the initiator and responder as defined in 1.6.1.6.1.

3.2.1.2 The responder shall return a report of the outcome of the performance of the CLTU-BIND operation to the initiator.

3.2.1.3 Except as provided in 3.2.1.4, the initiator shall not invoke any further CLTU operations for this service instance until the return from the responder is received.

3.2.1.4 If the return from the invocation of CLTU-BIND is not received after a sufficiently long time (to be determined by service management), the initiator may attempt to recover by invoking the CLTU-PEER-ABORT operation (see 3.12) followed by another CLTU-BIND.

NOTE – The length of the duration that constitutes 'a sufficiently long time' is determined by service management.

3.2.1.5 The CLTU-BIND operation is valid only in state 1 ('unbound') and shall be invoked only by the user.

3.2.2 INVOCATION, RETURN, AND PARAMETERS

3.2.2.1 General

The parameters of the CLTU-BIND operation shall be present in the invocation and return as specified in table 3-2.

3.2.2.2 invoker-credentials

The **invoker-credentials** parameter shall provide information that enables the performer to authenticate the CLTU-BIND invocation (see 3.1.5).

3.2.2.3 performer-credentials

The **performer-credentials** parameter shall provide information that enables the invoker to authenticate the return from the performance of CLTU-BIND (see 3.1.5).

Parameter	Invocation	Return
invoker-credentials	М	
performer-credentials		М
initiator-identifier	М	
responder-identifier		М
responder-port-identifier	М	
service-type	М	
version-number	М	С
service-instance-identifier	М	
result		М
diagnostic		С

Table 3-2: CLTU-BIND Parameters

3.2.2.4 initiator-identifier

The **initiator-identifier** parameter shall identify the authority on whose behalf the SLE application entity is initiating an association.

NOTES

- 1 The initiator-identifier parameter permits the responder to determine if the initiator is registered at this responder and if the CLTU-BIND operation is being invoked by the authorized initiator for this service instance.
- 2 Each value of the initiator-identifier parameter is associated with exactly one authentication level and exactly one authentication scheme.
- 3 If authentication based on credentials is used, this parameter may be redundant since the initiator-identifier value may be one constituent of the invokercredentials parameter. However, the encoding may differ, and it may be convenient to have this parameter also available in 'clear text' form.

3.2.2.5 responder-identifier

The **responder-identifier** parameter shall identify the authority on whose behalf the responding SLE application is acting.

NOTES

- 1 The responder-identifier parameter permits the initiator to determine if the responder from which the CLTU-BIND return originates is registered at this initiator.
- 2 The initiator uses this parameter, if applicable, after having successfully authenticated the CLTU-BIND return to determine if this return originates from the intended responder.

3.2.2.6 responder-port-identifier

The **responder-port-identifier** parameter shall specify the port identifier of the responding SLE application entity with which the initiator seeks to establish an association.

NOTES

- 1 The value of the responder-port-identifier parameter is a logical name that can be translated into the technology-specific addressing information required to establish a connection with the responder using the agreed upon communications service. See 2.6.4.5 for more information.
- 2 SLE Complex Management and SLE Utilization Management must have previously agreed on the responder-port-identifier and its translation that is applicable to a particular instance of service.
- 3 The responder-port-identifier parameter is included in the CLTU-BIND invocation to support its possible use by particular kinds of gateways.

3.2.2.7 service-type

The **service-type** parameter shall specify the type of service that will be provided if the bind operation succeeds.¹

3.2.2.8 version-number

3.2.2.8.1 The **version-number** parameter shall identify the version number of the Forward CLTU service specification that is to govern this association if the CLTU-BIND succeeds.

¹ For the CLTU-BIND operation, the service-type parameter is redundant, because the only valid value of service-type is 'fwdCltu'. However, it is anticipated that future work by CCSDS will result in CLTU-BIND being superseded by a generic SLE-BIND operation that is invoked with any one of several SLE service types as specified ApplicationIdentifier in annex A. The CLTU-BIND service-type parameter is provided in an attempt to facilitate such a change.

CCSDS RECOMMENDED STANDARD FOR SLE FCLTU SERVICE

3.2.2.8.2 version-number is conditionally present in the return based on the result parameter:

- a) if the value of result is 'positive result', version-number shall be present in the return;
- b) if the value of result is 'negative result', version-number shall not be present in the return.

3.2.2.8.3 If a provider does not support version negotiation, the version-number value it will accept during the BIND operation is configured by means of the managed parameter service-version-number (see table 3-1).

3.2.2.8.4 If the value of result is 'positive result', the responder shall either:

- a) accept the version proposed by the initiator by putting the same version number into the positive return; or
- b) if the responder supports version negotiation, propose a lower (earlier) version number by putting the lower version number in the return.

3.2.2.8.5 If the responder implementation does not support the requested version and does not support a lower version (or does not support version negotiation), the responder shall reject the bind with the diagnostic parameter set to 'version not supported'.

3.2.2.8.6 If the responder proposes a lower version in the return and the initiator does not support version negotiation or does not support the version proposed by the responder, the initiator shall unbind the association.

3.2.2.8.7 The version-number value of the Forward CLTU service defined by this issue of this Recommended Standard shall be '4'.

NOTE – The version negotiation process as outlined above is only feasible as long as future versions of the Forward CLTU service retains the specification of the CLTU-BIND operation.

3.2.2.9 service-instance-identifier

The **service-instance-identifier** parameter shall uniquely identify this service instance within the scope of the service-providing SLE Complex.

3.2.2.10 result

3.2.2.10.1 The **result** parameter shall specify the result of the CLTU-BIND invocation and shall contain one of the following values:

- a) 'positive result'—the CLTU-BIND operation has been performed by the responder and the association is established;
- b) 'negative result'—the CLTU-BIND operation has not been performed by the responder for the reason specified in the diagnostic parameter, and the association is not established.

3.2.2.11 diagnostic

3.2.2.11.1 If result is 'negative result', **diagnostic** shall be present and its value shall be one of the following values:

- a) 'access denied'—an initiator with the initiator-identifier value presented in the CLTU-BIND invocation is not registered at the responder;
- b) 'service type not supported'—the value of the service-type parameter of the CLTU-BIND invocation does not identify a service type supported by the responder;
- c) 'version not supported'—the responder does not support the requested version and the responder implementation does not permit version negotiation; or the responder does not support any version of the service lower than the one requested by the initiator;
- d) 'no such service instance'—the requested service instance is not defined by any agreed upon service package known to the responder;
- e) 'already bound'—the service instance is already bound via a different association;
- f) 'service instance not accessible to this initiator'—the initiator identified by the initiator-identifier parameter of the CLTU-BIND invocation does not match the authorized initiator for the service instance identified by the serviceinstance-identifier parameter;
- g) 'inconsistent service type'—the value of the service-type parameter of the CLTU-BIND invocation is not 'fwdCltu', or the value of the service-type parameter does not match the service type of the service instance identified by the serviceinstance-identifier parameter;
- h) 'invalid time'—the CLTU-BIND operation was invoked outside the service instance provision period of the service instance identified by the service-instanceidentifier parameter;
- i) 'out of service'—the responder has been taken out of service for an indefinite period by management action, i.e., production-status is 'halted';
- j) 'other reason'—the reason for the negative result will have to be found by other means.

NOTES

- 1 In some implementations, under some circumstances, it may not be possible for the intended performer to provide a return in the event of the conditions indicated by diagnostic d), h) or i).
- 2 Initiators should consider that, under some conditions, FSP-BIND may fail with no return, e.g., if the value of the responder-port-identifier parameter is incorrect.

3.2.2.11.2 If result is 'positive result', the diagnostic parameter shall not be present in the return.

3.2.3 EFFECTS

3.2.3.1 If result is 'positive result', the CLTU-Bind operation shall have the following effects:

- a) an association between the user and the provider shall be established;
- b) the provider shall transition from state 1 ('unbound') to state 2 ('ready');
- c) upon receipt of the positive return, the user may proceed to invoke other Forward CLTU service operations, e.g., to initialize the service and enable CLTU transfer.

3.2.3.2 If result is 'negative result', the CLTU-Bind operation shall have the following effects:

- a) the association between the user and the provider shall not be established;
- b) the provider shall remain in state 1 ('unbound');
- c) upon receipt of the negative return:
 - 1) the initiator should examine the diagnostic parameter for the cause;
 - 2) the initiator may attempt to re-invoke the CLTU-BIND.

3.3 CLTU-UNBIND

3.3.1 PURPOSE

3.3.1.1 The initiator shall invoke the CLTU-UNBIND to release an association previously established by CLTU-BIND (see 3.2).

3.3.1.2 The responder shall return a report of the outcome of the performance of the FSP-UNBIND operation to the initiator.

3.3.1.3 Except as provided in 3.3.1.4, the initiator shall not invoke any further Forward CLTU operations for this service instance until the return from CLTU-UNBIND is received; nor shall it perform any further operations invoked by the responder; nor shall it return to the responder any further reports of the outcome of operations invoked by the responder.

NOTE – The initiator may invoke the CLTU-UNBIND operation even if it did not yet receive all returns from previously invoked operations. The initiator should be aware that the responder may choose not to send any further returns as soon as it has received the CLTU-UNBIND invocation. It may then happen that the CLTU-UNBIND return is not received before one of the missing returns causes a 'missing return' timeout (see 4.1.3).

3.3.1.4 If the return from the CLTU-UNBIND invocation is not received after a sufficiently long time, the initiator should invoke the CLTU-PEER-ABORT operation (see 3.12) to abort the association.

NOTES

- 1 The length of the duration that constitutes 'a sufficiently long time' is determined by service management.
- 2 Following receipt of the return from CLTU-UNBIND or following the invocation of CLTU-PEER-ABORT, the initiator may issue another CLTU-BIND if otherwise permitted (e.g., if the end of the service instance provision period has not been reached).
- **3.3.1.5** The CLTU-UNBIND operation is valid only in state 2 ('ready')

3.3.1.6 The CLTU-UNBIND operation shall be invoked only by the initiator (i.e., the invoker of the CLTU-BIND operation that established this association).

3.3.2 INVOCATION, RETURN, AND PARAMETERS

3.3.2.1 General

The parameters of the CLTU-UNBIND operation shall be present in the invocation and return as specified in table 3-3.

Parameter	Invocation	Return
invoker-credentials	М	
performer-credentials		М
unbind-reason	М	
result		М

Table 3-3: CLTU-UNBIND Parameters

3.3.2.2 invoker-credentials

The **invoker-credentials** parameter shall provide information that enables the performer to authenticate the CLTU-UNBIND invocation (see 3.1.5).

3.3.2.3 performer-credentials

The **performer-credentials** parameter shall provide information that enables the invoker to authenticate the return from the performance of CLTU-UNBIND (see 3.1.5).

3.3.2.4 unbind-reason

The **unbind-reason** parameter shall indicate the reason for which the CLTU-UNBIND operation is being invoked and shall contain one of the following values:

- a) 'end'—the initiator has completed the transfer of its data and is releasing the association normally: the provider may delete the service instance and release all its resources associated with it;
- NOTE If unbind-reason is 'end', any subsequent attempt to invoke CLTU-BIND may fail even if the service instance provision period has not expired, since the service provider may release the resources allocated to that service instance.
- b) 'suspend'—the initiator is suspending usage of this service instance for an unspecified period of time; the user may or may not re-bind to the provider to continue data transfer at some time prior to the end of the service instance provision period;
- c) 'version not supported'—the initiator does not support the version of the Forward CLTU service proposed by the provider in the return from CLTU-BIND: this value of unbind-reason shall be used only if the CLTU-UNBIND is the first operation invoked following the CLTU-BIND;
- d) 'other reason'—the reason for the release will have to be found by other means.

3.3.2.5 result

The **result** parameter shall specify the result of the CLTU-UNBIND invocation and shall always contain the following value:

'positive result'—the CLTU-UNBIND invocation is accepted by the responder and the association is released.

NOTES

- 1 If CLTU-UNBIND is invoked while the provider is not in the 'ready' state, the responder invokes CLTU-PEER-ABORT; if the authentication level is 'all' and the invocation of CLTU-UNBIND cannot be authenticated, the responder ignores it; there is no situation in which the response to the invocation of CLTU-UNBIND is to return 'negative result'.
- 2 The result parameter is returned for the CLTU-UNBIND operation, even though the only permitted value is 'positive result', for consistency with other confirmed operations.
- 3 CLTU-UNBIND is a confirmed operation in order to provide a definite indication to the initiator that the responder has performed the operation and the association is released.

3.3.3 EFFECTS

- **3.3.3.1** The CLTU-UNBIND operation shall have the following effects:
 - a) the association between the initiator and the responder shall be released, and the initiator and the responder shall cease to communicate with each other;
 - b) the provider shall transition to state 1 ('unbound');
 - c) If unbind-reason is 'end', the provider may terminate the service instance and release its resources;
 - d) If unbind-reason is not 'end', the initiator may attempt to re-bind at any time prior to the end of the provision period.

3.4 CLTU-START

3.4.1 PURPOSE

3.4.1.1 The user shall invoke the CLTU-START operation to request that the Forward CLTU service provider prepare to receive CLTU-TRANSFER-DATA invocations (see 3.6).

3.4.1.2 The Forward CLTU service provider shall return a report of the outcome of the performance of the CLTU-START operation to the user.

3.4.1.3 The CLTU-START operation shall allow the Forward CLTU service provider to return to the user the times scheduled for start and stop of production.

3.4.1.4 CLTU-START is valid only in state 2 ('ready') and shall be invoked only by the user.

3.4.2 INVOCATION, RETURN AND PARAMETERS

3.4.2.1 General

The parameters of the CLTU-START operation shall be present in the invocation and return as specified in table 3-4.

Parameters	Invocation	Return
invoker-credentials	М	
performer-credentials		М
invoke-ID	М	М
first-cltu-identification	М	
start-production-time		С
stop-production-time		С
result		М
diagnostic		С

Table 3-4: CLTU-START Parameters

3.4.2.2 invoker-credentials

The **invoker-credentials** parameter shall provide information that enables the performer to authenticate the CLTU-START invocation (see 3.1.5).

3.4.2.3 performer-credentials

The **performer-credentials** parameter shall contain information that enables the invoker to authenticate the return from the performance of CLTU-START (see 3.1.5).

3.4.2.4 invoke-ID

The Forward CLTU service provider shall return unchanged the user-supplied value of the **invoke-ID** parameter (see 3.1.6).

3.4.2.5 first-cltu-identification

The **first-cltu-identification** parameter shall contain the cltuidentification that the Forward CLTU service provider shall expect to receive in the first CLTU-TRANSFER-DATA operation after the CLTU-START.

NOTE – Following certain exceptions (e.g. 'sldu expired', see 3.7.2.3), it is necessary to invoke CLTU-STOP followed by CLTU-START. A CLTU that was being processed when CLTU-STOP was invoked may still cause a notification to be invoked after the new CLTU-START invocation. The value of the first-cltu-identification parameter in the new CLTU-START invocation should be chosen such that a CLTU for which processing did not yet complete can be uniquely identified.

3.4.2.6 start-production-time

- **3.4.2.6.1** If the production-status is not yet 'operational':
 - a) **start-production-time** shall be the estimated time at which the Forward CLTU service provider will be able to start radiating CLTUs;
 - b) in this case start-production-time shall be determined from the schedule, with allowance for completion of the uplink acquisition sequence.

3.4.2.6.2 If the production-status is 'operational' and the provider is ready to start radiating CLTUs, start-production-time shall contain the time the production-status changed to 'operational'.

3.4.2.6.3 If there is a subsequent CLTU-START operation within a service instance, the start-production-time parameter shall contain the latest time the provider became ready to radiate; i.e., the most recent time the production status changed to 'operational'.

3.4.2.6.4 The **start-production-time** parameter shall be returned only if the value of the result parameter is 'positive result'.

3.4.2.7 stop-production-time

3.4.2.7.1 stop-production-time shall be the estimated time at which the provider will stop radiating CLTUs.

NOTE – The value of the stop-production-time may be a time later than the end of the service instance provision period.

3.4.2.7.2 If the estimated stop time is not available to the provider, the stop-production-time parameter shall contain a value of 'null'.

3.4.2.7.3 The **stop-production-time** parameter shall be returned only if the value of result is 'positive result'.

3.4.2.8 result

The **result** parameter shall be specify the result of the CLTU-START operation and shall contain one of the following values:

- a) 'positive result'—the CLTU-START operation has been performed by the provider and the initiator may start invoking CLTU-TRANSFER-DATA operations;
- b) 'negative result'—the CLTU-START operation has be performed by the provider for the reason specified in the diagnostic parameter; the provider cannot accept CLTU-TRANSFER-DATA invocations.

3.4.2.9 diagnostic

3.4.2.9.1 If result is 'negative result', **diagnostic** shall be present and shall be present in the return, and its value shall be one of the following:

- a) 'duplicate invoke-ID'—the value of the invoke-ID parameter is the same as the invoke-ID value of a previous, outstanding operation;
- b) 'out of service'—the provider has been taken out of service for an indefinite period by management action; i.e., production-status is 'halted';
- c) 'unable to comply'—the provider is unable to accept data at this time because of a possibly temporary fault condition affecting the provider; i.e., productionstatus is 'interrupted';
- d) 'production time expired'—the time period scheduled for production of CLTUs is already past;
- e) 'invalid cltu-ID'—the first-cltu-identification parameter value is less than that of a CLTU already in the buffer;

f) 'other reason'—the for the negative result will have to be found by other means.

3.4.2.9.2 If result is 'positive result', the diagnostic parameter shall not be present in the return.

3.4.3 EFFECTS

3.4.3.1 If result is 'positive result', the CLTU-START operation shall have the following effects:

- a) the provider shall transition to state 3 ('active');
- b) in the 'active' state, the provider shall accept CLTU-TRANSFER-DATA invocations.

3.4.3.2 If result is 'negative result', the CLTU-START operation shall have the following effects:

- a) the provider shall remain in state 2 ('ready');
- b) if diagnostic is 'unable to comply':
 - 1) the user may re-invoke the CLTU-START operation at a later time, within the constraints of the service instance provision period;
 - 2) if the provider's complex management determines that being 'unable to comply' is more than a transient problem, the provider may invoke the CLTU-PEER-ABORT operation.

3.5 CLTU-STOP

3.5.1 PURPOSE

3.5.1.1 The user shall invoke the CLTU-STOP operation to request that the provider stop production, i.e., stop radiation, of CLTUs already received but not yet radiated.

NOTE – Within the constraints of the service instance provision period, the user may reenable the reception and production of CLTUs on the provider side by invoking the CLTU-START operation.

3.5.1.2 The provider shall provide a report of the outcome of the performance of the CLTU-STOP operation to the user.

3.5.1.3 The CLTU-STOP operation is valid only in state 3 ('active') and shall be invoked only by the user.

3.5.2 INVOCATION, RETURN AND PARAMETERS

3.5.2.1 General

The parameters of the CLTU-STOP operation shall be present in the invocation and return as specified in table 3-5.

Parameters	Invocation	Return
invoker-credentials	М	
performer-credentials		М
invoke-ID	М	М
result		М
diagnostic		С

3.5.2.2 invoker-credentials

The **invoker-credentials** parameter shall provide information that enables the performer to authenticate the CLTU-STOP invocation (see 3.1.5).

3.5.2.3 performer-credentials

The **performer-credentials** parameter shall provide information that enables the invoker to authenticate the return from the performance of CLTU-STOP (see 3.1.5).

3.5.2.4 invoke-ID

The CLTU service provider shall return unchanged the user-supplied value of the **invoke**-**ID** parameter (see 3.1.6).

3.5.2.5 result

The **result** parameter shall specify the result of the CLTU-STOP operation and shall contain one of the following values:

- a) 'positive result'—the CLTU-STOP operation has been performed by the provider and the user may invoke a CLTU-UNBIND operation or a new CLTU-START operation;
- b) 'negative result'—the CLTU-STOP operation has not been performed by the provider for the reason specified by the diagnostic parameter.

3.5.2.6 diagnostic

3.5.2.6.1 If result is 'negative result', the **diagnostic** parameter shall be present in the return and its value shall contain one of the following:

- a) 'duplicate invoke-ID'—the value of the invoke-ID parameter is the same as the invoke-ID value of a previous, outstanding operation;
- b) 'other reason'—the reason for the negative result will have to be found by other means.

3.5.2.6.2 If result is 'positive result', the diagnostic parameter shall not be present in the return.

3.5.3 EFFECTS

3.5.3.1 If result is 'positive result', the CLTU-STOP operation shall have the following effects:

- a) the provider shall transition to state 2 ('ready') and shall no longer accept CLTU-TRANSFER-DATA invocations;
- b) for CLTUs already buffered:
 - 1) the provider shall discard any CLTUs for which radiation has not yet begun;
 - 2) the provider shall not discard, but shall complete radiation of, a CLTU in the process of being radiated;
 - NOTE An additional CLTU could be radiated after the provider receives the CLTU-STOP invocation, depending on implementation specifics.

- c) if a report has been requested by the user for a CLTU that is already being radiated, the report shall be generated upon completion of processing and sent to the user by means of a CLTU-ASYNC-NOTIFY operation.
- **3.5.3.2** If result is 'negative result':
 - a) processing shall continue;
 - b) the provider state shall remain unchanged;
 - c) any buffered CLTUs shall not be discarded.

3.6 CLTU-TRANSFER-DATA

3.6.1 PURPOSE

3.6.1.1 The user shall invoke the CLTU-TRANSFER-DATA operation to transfer CLTUs to the provider.

3.6.1.2 The provider shall provide a report of the outcome of the performance of the CLTU-TRANSFER-DATA operation to the user.

3.6.1.3 The CLTU-TRANSFER-DATA operation is valid only in state 3 ('active') and shall be invoked only by the user.

3.6.2 INVOCATION, RETURN, AND PARAMETERS

3.6.2.1 General

The parameters of the CLTU-TRANSFER-DATA operation shall be present in the invocation and return as specified in table 3-6.

Parameters	Invocation	Return
invoker-credentials	М	
performer-credentials		М
invoke-ID	М	М
cltu-identification	М	М
earliest-radiation-time	М	
latest-radiation-time	М	
delay-time	М	
report	М	
data	М	
cltu-buffer-available		М
result		М
diagnostic		С

Table 3-6: CLTU-TRANSFER-DATA Parameters

3.6.2.2 invoker-credentials

The **invoker-credentials** parameter shall provide information that enables the performer to authenticate the CLTU-TRANSFER-DATA invocation (see 3.1.5).

3.6.2.3 performer-credentials

The **performer-credentials** parameter shall provide information that enables the invoker to authenticate the return from the performance of CLTU-TRANSFER-DATA (see 3.1.5).

3.6.2.4 invoke-ID

The CLTU service provider shall return unchanged the user-supplied value of the **invoke**-**ID** parameter (see 3.1.6).

3.6.2.5 cltu-identification

3.6.2.5.1 The **cltu-identification** parameter shall contain a monotonically increasing sequence number and shall be:

- a) set for the first CLTU-TRANSFER-DATA invocation after a successful CLTU-START invocation to the value of the first-cltu-identification parameter of that CLTU-START invocation;
- b) incremented for each CLTU-TRANSFER-DATA invocation accepted by the provider.

3.6.2.5.2 The provider shall set the value of the cltu-identification parameter to the sequence number expected in the next CLTU-TRANSFER-DATA invocation:

- a) if the invocation is accepted, the cltu-identification in the return shall be one greater than the value in the invocation;
- b) if the invocation is rejected, the cltu-identification in the return shall contain the value expected by the Forward CLTU service provider:
 - 1) in the case of the first CLTU-TRANSFER-DATA operation following a CLTU-START, it is the value specified in the first-cltu-identification parameter of the CLTU-START operation;
 - 2) otherwise, the value is one greater than the value of the cltuidentification parameter of the last accepted CLTU-TRANSFER-DATA operation.
- NOTE It is assumed that the supported range of this parameter is sufficiently large that no two CLTUs within the CLTU buffer will have the same cltu-identification.

3.6.2.6 earliest-radiation-time

3.6.2.6.1 The **earliest-radiation-time** parameter shall be used to specify the earliest time that the provider shall start processing this CLTU.

3.6.2.6.2 The earliest-radiation-time parameter shall either be unspecified, i.e., contain a value of 'null', or shall specify the earliest time at which the leading edge of the first bit of the CLTU may begin to be radiated.

3.6.2.6.3 If the earliest-radiation-time parameter is unspecified, the provider shall begin processing immediately after any delay associated with the previous CLTU has timed out, as long as the production process is running (i.e., not 'halted' or 'interrupted').

3.6.2.7 latest-radiation-time

3.6.2.7.1 The **latest-radiation-time** parameter shall be used to specify the latest time at which the provider shall start processing this CLTU.

3.6.2.7.2 The latest-radiation-time parameter shall either be unspecified (i.e. contain a value of 'null'), or shall specify the latest time at which the leading edge of the first bit of the CLTU may begin to be radiated.

3.6.2.7.3 If the latest-radiation-time parameter is unspecified, the provider shall process the CLTU as long as the service instance is in state 3 ('active') and the production process is not halted.

3.6.2.7.4 If latest-radiation-time is specified, i.e., it is not 'null', the provider shall defer processing of a CLTU if the current production-status value is 'interrupted'. Processing shall be deferred until either recovery from a temporary problem is accomplished, i.e., the production-status value changes to 'operational' before latest-radiation-time expires, or latest-radiation-time expires, in which case the provider shall discard the CLTU.

3.6.2.7.5 If latest-radiation-time equals earliest-radiation-time, radiation shall occur at this time.

3.6.2.7.6 If radiation has not begun at or before latest-radiation-time, an 'sldu expired' exception shall be notified to the user, and the CLTU shall not be radiated.

3.6.2.8 delay-time

3.6.2.8.1 The **delay-time** parameter shall contain the minimum radiation delay, in microseconds, between the CLTU transferred in this operation and the next CLTU.

3.6.2.8.2 The effect of delay-time depends on the setting of the plop-in-effect parameter. The behavior of each of the PLOPs is determined not only by the value of the delay-time parameter, but by the values of managed parameters of the FCLTU service. The following subsections specify the behavior of the PLOPs as they are affected by the delay-time parameter and the relevant managed parameters, in the context of the F-CLTU service.

- a) When the PLOP in effect is PLOP-1 (reference [2]):
 - 1) Initially, the carrier shall be unmodulated (Carrier Modulation Mode 1 [CMM-1] - see reference [2]) until a CLTU is received via a CLTU-TRANSFER-DATA invocation.
 - 2) Upon receipt of a CLTU-TRANSFER-DATA invocation, an acquisition sequence of length acquisition-sequence-length (see table 3-1) shall be transmitted (CMM-2).
 - NOTE The beginning of transmission of the acquisition sequence may be delayed to ensure that the CLTU does not begin radiation until that CLTU's earliest-radiation-time.
 - 3) If the value of plop-1-idle-sequence-length (see table 3-1) is greater than zero, a leading idle sequence of length plop-1-idle-sequencelength shall be transmitted after the acquisition sequence (CMM-4).
 - NOTE The acquisition-sequence-length and the plop-1-idlesequence-length may both be set to zero and the actually required acquisition sequence (and optional leading and trailing idle sequences) may be inserted into the CLTU proper enabling commanding of spacecraft that do not fully adhere to PLOP-1 (as per reference [2]).
 - 4) Following transmission of the acquisition sequence and optional idle sequence, the CLTU shall be transmitted (CMM-3).
 - 5) If the value of plop-1-idle-sequence-length (see table 3-1) is greater than zero, a trailing idle sequence of length plop-1-idle-sequence-length shall be transmitted following the transmission of the CLTU (CMM-4).
 - 6) Following transmission of the CLTU or optional trailing idle sequence, the carrier shall cease being modulated and shall remain unmodulated (CMM-1) until the latest of
 - i. the expiration of delay-time specified for the most-recently-radiated CLTU, as measured from the trailing edge of the last radiated bit of the CLTU or optional trailing idle sequence,
 - ii. availability for radiation of a subsequent CLTU, or

- iii. the end of the communications session (i.e. the end of production of the forward space link).
- 7) When both (a) a subsequent CLTU is available for radiation and (b) the delaytime specified for the previous CLTU has expired, the subsequent CLTU shall be transmitted in accordance with steps 2) through 7). This process shall repeat until the end of the communications session.
- b) When the PLOP in effect is PLOP-2 (reference [2]):
 - 1) Initially, the carrier is unmodulated (CMM-1) during the uplink sweep.
 - 2) Following the uplink sweep, an acquisition sequence of length acquisitionsequence-length (see table 3-1) is transmitted (CMM-2).
 - 3) Following the transmission of the acquisition sequence, an idle sequence shall be transmitted (CMM-4).
 - NOTE For PLOP-2 the idle sequence has no fixed length.
 - 4) When a CLTU becomes available for radiation, the CLTU shall be transmitted (CMM-3).
 - 5) Following transmission of the CLTU, the idle sequence shall be transmitted (CMM-4) until the latest of
 - i. the expiration of delay-time specified for the most recently radiated CLTU, as measured from the trailing edge of the last radiated bit of the CLTU, or
 - ii. availability for radiation of a subsequent CLTU.
 - 6) When both (a) a subsequent CLTU is available for radiation and (b) the delaytime specified for the previous CLTU has expired, the subsequent CLTU shall be transmitted in accordance with steps 4) through 6) until the end of the communications session (i.e., end of production of the forward space link).
 - NOTE According to (reference [2]), PLOP-2 includes a final transition to unmodulated carrier (CMM-1) prior to the end of the communications session. However, there is no standard mechanism defined for determining when the transition from idle sequence modulation to no modulation is to occur.

3.6.2.9 report

The **report** parameter shall specify whether the provider shall invoke the CLTU-ASYNC-NOTIFY operation upon completion of the radiation of the CLTU, and shall contain one of the following values:

- a) 'produce report'—invoke a CLTU-ASYNC-NOTIFY operation upon completion of the radiation;
- b) 'do not produce report'—do not invoke the CLTU-ASYNC-NOTIFY operation.

3.6.2.10 data

The **data** parameter shall contain a CLTU for radiation to the space element of a mission.

3.6.2.11 cltu-buffer-available

The **cltu-buffer-available** parameter shall specify the remaining number of octets available for buffering CLTUs.

NOTE – Real-world implementations in general will have a small additional buffer at the modulator input in order to prevent data underflow in particular at high command rates and when the interface towards the modulator is asynchronous, e.g., based on TCP. Users should be aware that such additional buffer is not reflected in the reported remaining number of octets available for buffering CLTUs, as such modulator buffer is part of service production and outside the service provisioning.

3.6.2.12 result

The **result** parameter shall specify the result of the CLTU-TRANSFER-DATA operation and shall contain one of the following values:

- a) 'positive result'—the CLTU-TRANSFER-DATA operation has been performed by the provider and the data will be buffered until processing is due;
- b) 'negative result'—the CLTU-TRANSFER-DATA operation has not been performed by the provider, for the reason returned in the diagnostic parameter.

3.6.2.13 diagnostic

3.6.2.13.1 If result is 'negative result', **diagnostic** shall be present in the return and its value shall be one of the following:

- a) 'duplicate invoke-ID' —the value of the invoke-ID parameter is the same as the invoke-ID value of a previous, outstanding operation;
- b) 'unable to process'—the provider cannot process CLTUs for one of the following reasons:

- 1) the provider has been taken out of service for an indefinite period by management action, i.e., production-status is 'halted';
- 2) the production-status is 'interrupted', and the provider has reported the fault condition to the user via a CLTU-ASYNC-NOTIFY operation containing a notification-type of 'production interrupted';
- NOTE The provider may defer notifying the user when the production-status becomes 'interrupted', until a CLTU becomes ready to radiate. In this case, the provider continues to accept CLTU-TRANSFER-DATA operations so long as the notification has not been sent. See annex B.
 - 3) the production-status is 'operational' but the provider is blocked because of an earlier fault: the provider has reported the fault condition to the user by a CLTU-ASYNC-NOTIFY operation containing the notification-type value 'production interrupted' and has reported the recovery from the fault condition to the user by a CLTU-ASYNC-NOTIFY operation containing the notification-type value 'production operational';
 - the production-status is 'operational', but the provider is blocked due to an expired CLTU: the provider has reported the fault condition to the user via a CLTU-ASYNC-NOTIFY operation containing a notification-type of 'sldu expired';
 - 5) the production-status is 'operational', but the provider has temporarily suspended production to process a CLTU-THROW-EVENT invocation: no fault condition has been reported to the user;
- c) 'unable to store'—there is not enough buffer space available to store this CLTU;
- d) 'out of sequence'—the value of the cltu-identification parameter is not equal to the value expected by the provider, which is one of the following:
 - 1) in the case of the first CLTU-TRANSFER-DATA operation following a CLTU-START, the value specified by the user in the first-cltuidentification parameter of the CLTU-START operation;
 - 2) otherwise, the value of the cltu-identification parameter specified by the provider in the last CLTU-TRANSFER-DATA return;
- e) 'inconsistent time range'— the time specified in the earliest-radiationtime parameter is later than the time specified in the latest-radiation-time parameter;
- f) 'invalid time'—the radiation time window is invalid, for one of the following reasons:

- 1) the period from earliest-radiation-time to latest-radiationtime does not overlap with the range of times for which service production is scheduled;
- 2) the period from earliest-radiation-time to latest-radiation-time does not overlap with the service instance provision period;
- NOTE The production may be scheduled to terminate earlier than the service instance provision period ends. An SLE Complex may do so to have the production engine available for support of a different mission as soon as possible, but permitting the users of the previous production period some extra time to retrieve for example a status report reflecting the final accounting information.
- g) 'late sldu'—latest-radiation-time is earlier than the time the CLTU-TRANSFER-DATA invocation is received by the provider;
- h) 'invalid delay time'—the value of the delay-time is less than the minimum-delaytime value set by Service Management;
- i) 'CLTU error'—the provider has performed error checks as provided in the service agreement and has determined that this CLTU is in error; for example the CLTU exceeds the maximum size allowed for this service instance;
- j) 'other reason'— the reason for the negative result will have to be found by other means.

3.6.2.13.2 If result is 'positive result', the diagnostic parameter shall not be present in the return.

3.6.3 EFFECTS

3.6.3.1 If result is 'positive result', the CLTU-TRANSFER-DATA operation shall have the following effects:

- a) the provider shall buffer the CLTU until it is due to be processed;
- b) the provider shall process CLTUs in the sequence received and according to the radiation time and delay parameters.

3.6.3.2 If result is 'negative result', the CLTU contained in the CLTU-TRANSFER-DATA invocation shall not be buffered.

3.6.3.3 The provider shall remain in state 3 ('active').

3.7 CLTU-ASYNC-NOTIFY

3.7.1 PURPOSE

3.7.1.1 The CLTU service provider shall invoke the CLTU-ASYNC-NOTIFY operation to notify the user of an event affecting the production of the Forward CLTU service.

- NOTE Notification of events may be of value to the user in understanding specific provider behavior, such as an interruption of the command radiation.
- **3.7.1.2** CLTU-ASYNC-NOTIFY shall be an unconfirmed operation.
- NOTE Notifications from the provider are delivered to the user asynchronously to the flow of CLTU-TRANSFER-DATA operations from the user to the provider.

3.7.1.3 The CLTU-ASYNC-NOTIFY operation is valid in states 2 ('ready') and 3 ('active') and shall be invoked only by the provider.

3.7.2 INVOCATION AND PARAMETERS

3.7.2.1 General

The parameters of the CLTU-ASYNC-NOTIFY operation shall be present in the invocation as specified in table 3-7.

Parameters	Invocation
invoker-credentials	М
notification-type	М
event-thrown-identification	С
cltu-last-processed	М
cltu-last-OK	М
cltu-status	С
radiation-start-time	С
radiation-stop-time	С
production-status	М
uplink-status	М

 Table 3-7:
 CLTU-ASYNC-NOTIFY Parameters

3.7.2.2 invoker-credentials

The **invoker-credentials** parameter shall provide information that enables the performer to authenticate the CLTU-ASYNC-NOTIFY invocation (see 3.1.5).

3.7.2.3 notification-type

The **notification-type** parameter shall describe the event being notified to the user and shall contain one of the following values:

- a) 'cltu radiated'—the CLTU identified by the value of the cltu-last-processed parameter successfully completed radiation. This value of notification-type shall be used only if the value of report in the associated CLTU-TRANSFER-DATA invocation was 'produce report'.
- b) 'sldu expired'—radiation of the CLTU identified by the value of the cltu-lastprocessed parameter did not begin by the time specified in the latestradiation-time parameter of the associated CLTU-TRANSFER-DATA invocation. No further CLTUs shall be radiated; buffered CLTUs shall be discarded; and further CLTU-TRANSFER-DATA invocations shall be blocked, i.e., rejected with an 'unable to process' diagnostic.
- NOTE After the 'sldu expired' event, the service user has to clear the blocking by invoking a CLTU-STOP operation. In order to resume the transfer and radiation of CLTUs, the user must successfully invoke CLTU-START.
- c) 'production interrupted'—the production process has stopped due to a condition that may be temporary. This event occurs and the notification shall be sent
 - 1) for notification mode 'immediate' when the production-status changes to 'interrupted'; or
 - 2) for notification mode 'deferred' when production status is interrupted and either a CLTU is in status 'radiation started' or the radiation of the CLTU has to be started based on the specified earliest-radiation-time and latest-radiation-time parameters.

No further CLTUs shall be radiated; buffered CLTUs shall be discarded; and, in state 3 ('active'), further CLTU-TRANSFER-DATA invocations shall be blocked, i.e., rejected with an 'unable to process' diagnostic.

- NOTE The user can unblock the service instance by invoking a CLTU-STOP operation. After the condition causing the 'production interrupted' event is corrected, the provider notifies the user by means of a 'production operational' notification. The user can resume the transfer and radiation of CLTUs after successfully invoking CLTU-START.
- d) 'production halted'—the production process has been stopped by management action. No further CLTUs shall be radiated; buffered CLTUs shall be discarded; and, in state 3 ('active'), further CLTU-TRANSFER-DATA invocations shall be blocked, i.e., rejected with an 'unable to process' diagnostic.

NOTES

- 1 The production process enters the halted state by service management decision, for example in case of malfunctioning equipment.
- 2 After the 'production halted' event, the service user has to clear the blocking by invoking a CLTU-STOP operation. After management action to remove the 'halted' production status, the user can resume the transfer and radiation of CLTUs by successful invocation of CLTU-START.
- e) 'production operational'—the production process is ready to radiate CLTUs and production-status has changed to 'operational'.
- NOTE The production process achieves operational status after initial establishment of the uplink channel or following actions to restore production to operational status after a halt or an interruption.
- f) 'buffer empty'—the provider has no further CLTUs buffered for this service instance. This event shall not be notified if the empty buffer is the result of a CLTU-STOP operation or a CLTU-ASYNC-NOTIFY operation with a notification of 'production interrupted' or 'production halted'.
- g) 'action list completed'—all actions initiated by the CLTU-THROW-EVENT operation identified by the event-thrown-identification parameter have successfully completed.
- h) 'action list not completed'—at least one of the actions initiated by the CLTU-THROW-EVENT operation identified in the event-thrown-identification parameter did not complete.
- i) 'event condition evaluated to false'—a required condition was false for the event that the CLTU-THROW-EVENT operation identified by the event-thrownidentification parameter attempted to trigger. The actions associated with this event have not been performed.

3.7.2.4 event-thrown-identification

3.7.2.4.1 If notification-type is 'action list completed', 'action list not completed', or 'event condition evaluated to false', the **event-thrown-identification** parameter shall be present and indicate the event-invocation-identification value of the CLTU-THROW-EVENT invocation that triggered the actions whose results are reported.

3.7.2.4.2 For all other notifications, this parameter shall not be present.

3.7.2.5 cltu-last-processed

For all notifications, the **cltu-last-processed** parameter shall be present. Its value shall be set as follows:

- a) if the provider has processed (i.e., attempted to radiate) no CLTUs during this service instance, the value of the cltu-last-processed parameter shall be set to 'null';
- b) otherwise, the cltu-last-processed parameter shall specify the sequence number of the CLTU that the provider most recently processed or attempted to process, whether the CLTU was successfully radiated or an exception occurred.

3.7.2.6 cltu-last-OK

For all notifications, the **cltu-last-OK** parameter shall be present. Its value shall be set as follows:

- a) if no CLTUs have been successfully processed (i.e., radiated completely) during this service instance, the value of the cltu-last-OK parameter shall be set to 'null';
- b) otherwise, the cltu-last-OK parameter shall specify the sequence number of the CLTU that most recently was successfully radiated.

3.7.2.7 cltu-status

3.7.2.7.1 For all notifications, if the value of the cltu-last-processed parameter is 'null', the **cltu-status** parameter shall not be present.

3.7.2.7.2 Whenever the value of the cltu-last-processed parameter is not 'null', the cltu-status parameter shall be present and shall contain one of the following values representing the processing state of the CLTU identified by cltu-last-processed:

- a) 'radiated'—radiation of the CLTU completed without aborting: the CLTU is guaranteed to have been radiated nominally;
- b) 'expired'—the latest-radiation-time of the CLTU was reached before beginning radiation: the CLTU is guaranteed not to have been radiated;
- c) 'interrupted'— radiation of the CLTU started but did not complete because the production-status became 'interrupted';
- d) 'radiation started'—radiation of the CLTU started but processing is not yet complete;
- e) 'radiation not started'— the provider attempted to process the CLTU but could not start radiation because the production-status was 'interrupted'.

3.7.2.8 radiation-start-time

3.7.2.8.1 For all notifications, if the cltu-last-processed is 'null', the **radiation-start-time** parameter shall not be present.

3.7.2.8.2 Whenever cltu-last-processed is not 'null', the radiation-starttime parameter shall be present and shall contain the time at which radiation of the CLTU identified by cltu-last-processed started, subject to the following stipulations:

- a) nominally, the radiation-start-time parameter shall contain the radiation time of the leading edge of the first radiated bit of the CLTU;
- b) if the cltu-status value is 'expired' or 'production not started', the value of radiation-start-time shall be set to 'null'.

3.7.2.9 radiation-stop-time

3.7.2.9.1 For all notifications, if the cltu-last-OK is 'null', the **radiation-stoptime** parameter shall not be present.

3.7.2.9.2 Whenever cltu-last-OK is not 'null', the radiation-stop-time parameter shall be present and shall contain the time at which radiation of the CLTU identified by cltu-last-OK completed, i.e., the time of the trailing edge of the last radiated bit.

3.7.2.10 production-status

The **production-status** parameter shall describe the current status of the production process and shall contain one of the following values:

- a) 'configured'—equipment has been assigned to support the service instance, but the production process is not yet capable of radiating CLTUs;
- b) 'operational'—the production process has been configured for support, has completed the acquisition sequence, and is capable of radiating CLTUs;
- c) 'interrupted'—the production process is stopped due to a fault;
- d) 'halted'—the production process is stopped and production equipment is out of service due to management action.

3.7.2.11 uplink-status

3.7.2.11.1 The **uplink-status** parameter shall report to the user the state of the forward link obtained from the CLCW present in the return telemetry stream from the spacecraft.

3.7.2.11.2 The uplink-status parameter shall contain one of the following values:

- a) 'uplink status not available'—no CLCWs from the spacecraft have been received by the provider;
- b) 'no rf available'—the provider has received at least one CLCW; in the last CLCW received by the provider, the bit that flags 'No RF Available' was set to '1';
- c) 'no bit lock'—the provider has received at least one CLCW; in the last CLCW received by the provider, the bit that flags 'No RF Available' was set to '0', and the bit that flags 'No Bit Lock' was set to '1';
- d) 'nominal'—the provider has received at least one CLCW; in the last CLCW received by the provider, the bit that flags 'No RF Available' was set to '0', and the bit that flags 'No Bit Lock' was set to '0'.

3.7.3 EFFECTS

3.7.3.1 If notification-type indicates 'sldu expired', 'production interrupted', or 'production halted':

- a) no further CLTUs shall be radiated;
- b) buffered CLTUs shall be discarded; and
- c) further CLTU-TRANSFER-DATA invocations shall be rejected.

3.7.3.2 There shall be no effect for any other values of notification-type.

3.7.3.3 The provider shall remain in its original state, i.e., state 2 ('ready') or state 3 ('active').

3.8 CLTU-SCHEDULE-STATUS-REPORT

3.8.1 PURPOSE

3.8.1.1 The user shall invoke the CLTU-SCHEDULE-STATUS-REPORT operation to request that the provider do one of the following:

- a) send a status report immediately (see 3.9);
- b) send periodic status reports (see 3.9); or
- c) stop sending periodic status reports.

3.8.1.2 The provider shall return a report of the outcome of the performance of the CLTU-SCHEDULE-STATUS-REPORT operation to the user.

3.8.1.3 Initially (i.e., whenever the CLTU-BIND operation is performed and the provider transitions from state 1 to state 2), periodic reporting shall be inactive.

3.8.1.4 For periodic reporting, the user may change the reporting period by invoking another CLTU-SCHEDULE-STATUS-REPORT operation.

3.8.1.5 The CLTU-SCHEDULE-STATUS-REPORT operation is valid only in states 2 ('ready') and 3 ('active') and shall be invoked only by the user.

3.8.2 INVOCATION, RETURN, AND PARAMETERS

3.8.2.1 General

The parameters of the CLTU-SCHEDULE-STATUS-REPORT operation shall be present in the invocation and return as specified in table 3-8.

Parameters	Invocation	Return
invoker-credentials	М	
performer-credentials		М
invoke-ID	М	М
report-request-type	М	
reporting-cycle	С	
result		М
diagnostic		С

Table 3-8: CLTU-SCHEDULE-STATUS-REPORT Parameters

3.8.2.2 invoker-credentials

The **invoker-credentials** parameter shall provide information that enables the performer to authenticate the CLTU-SCHEDULE-STATUS-REPORT invocation (see 3.1.5).

3.8.2.3 performer-credentials

The **performer-credentials** parameter shall contain information that enables the invoker to authenticate the return from the performance of CLTU-SCHEDULE-STATUS-REPORT (see 3.1.5).

3.8.2.4 invoke-ID

The performer shall return unchanged the invoker-supplied value of the **invoke-ID** parameter (see 3.1.6).

3.8.2.5 report-request-type

3.8.2.5.1 The **report-request-type** parameter shall specify how reporting shall be done, and its value shall be one of the following values:

- a) 'immediately'—send a single status report immediately;
- b) 'periodically'—send a status report every reporting-cycle seconds;
- c) 'stop'—do not send further status reports.

3.8.2.5.2 If report-request-type is 'immediately',

- a) the provider shall send a status report immediately;
- b) the provider shall stop sending status reports after the immediate status report has been sent.
- NOTE Periodic reporting may be (re-)started by means of another CLTU-SCHEDULE-STATUS-REPORT invocation.

3.8.2.6 reporting-cycle

3.8.2.6.1 If the value of the report-request-type parameter is 'periodically', then the **reporting-cycle** parameter shall be present and shall specify the requested interval between status reports in seconds.

3.8.2.6.2 If the value of the report-request-type parameter is not 'periodically', the reporting-cycle parameter shall not be present.

3.8.2.7 result

The **result** parameter shall specify the result of the CLTU-SCHEDULE-STATUS-REPORT operation, and its value shall be one of the following:

- a) 'positive result'—the CLTU-SCHEDULE-STATUS-REPORT operation has been performed, and the provider will send the requested status report(s) or stop sending periodic status reports;
- b) 'negative result'—the CLTU-SCHEDULE-STATUS-REPORT operation has not been performed for the reason specified in the diagnostic parameter; the previous setting for status reporting remains in effect.

3.8.2.8 diagnostic

3.8.2.8.1 If result is 'negative result', the **diagnostic** parameter shall be present in the return and it value shall be one of the following:

- a) 'duplicate invoke-ID'—the value of the invoke-ID parameter is the same as the invoke-ID value of a previous, outstanding operation;
- b) 'already stopped'—the provider is not currently providing periodic reports (applicable only when report-request-type is 'stop');
- c) 'invalid reporting cycle'—the reporting-cycle value is outside the range agreed upon by service management;
- d) 'other reason'—the reason for the negative result will have to be found by other means.

3.8.2.8.2 If result is 'positive result', the diagnostic parameter shall not be present.

3.8.3 EFFECTS

3.8.3.1 If result is 'positive result', the CLTU-SCHEDULE-STATUS-REPORT operation shall have the following effects, depending on the value of the report-request-type parameter:

- a) if report-request-type is 'immediately':
 - 1) a status report shall be sent immediately, i.e., the provider shall invoke a CLTU-STATUS-REPORT operation;
 - 2) the sending of any previously requested periodic status reports shall cease;
- b) if report-request-type is 'periodically':

- 1) a status report shall be sent immediately, i.e., the provider shall invoke a CLTU-STATUS-REPORT operation;
- 2) subsequent status reports shall be sent at the interval specified in the reporting-cycle parameter;
- c) if report-request-type is 'stop', periodic reporting shall cease.

3.8.3.2 If result is 'negative result', the CLTU-SCHEDULE-STATUS-REPORT operation shall have no effect, and the previous setting for the status reporting shall not change.

3.8.3.3 The provider shall remain in its original state, i.e., state 2 ('ready') or state 3 ('active').

3.9 CLTU-STATUS-REPORT

3.9.1 PURPOSE

3.9.1.1 The provider shall invoke the CLTU-STATUS-REPORT operation to send a status report to the user.

3.9.1.2 CLTU-STATUS-REPORT shall be an unconfirmed operation.

3.9.1.3 Status reports shall be sent (or not sent) in accordance with user requests conveyed by means of the CLTU-SCHEDULE-STATUS-REPORT operation (see 3.8).

3.9.1.4 The CLTU-STATUS-REPORT operation is valid only in states 2 ('ready') and 3 ('active') and shall be invoked only by the provider.

3.9.2 INVOCATION AND PARAMETERS

3.9.2.1 General

The parameters of the CLTU-STATUS-REPORT operation shall be present in the invocation as specified in table 3-9.

Parameters	Invocation
invoker-credentials	М
cltu-last-processed	М
cltu-last-OK	М
cltu-status	С
radiation-start-time	С
radiation-stop-time	С
production-status	М
uplink-status	М
number-of-cltus-received	М
number-of-cltus-processed	М
number-of-cltus-radiated	М
cltu-buffer-available	М

Table 3-9: CLTU-STATUS-REPORT Parameters

3.9.2.2 invoker-credentials

The **invoker-credentials** parameter shall provide information that enables the performer to authenticate the CLTU-STATUS-REPORT invocation (see 3.1.5).

3.9.2.3 cltu-last-processed

3.9.2.3.1 If the provider has processed (i.e., attempted to radiate) no CLTUs during this service instance, the value of the **cltu-last-processed** parameter shall be set to 'null'.

3.9.2.3.2 Otherwise, the cltu-last-processed parameter shall specify the sequence number of the CLTU that the provider most recently processed or attempted to process, whether the CLTU was successfully radiated or an exception occurred.

3.9.2.4 cltu-last-OK

3.9.2.4.1 If no CLTUs have been successfully processed (i.e., radiated completely) during this service instance, the value of the **cltu-last-OK** parameter shall be set to 'null'.

3.9.2.4.2 Otherwise, the cltu-last-OK parameter shall specify the sequence number of the CLTU that most recently was successfully radiated.

3.9.2.5 cltu-status

3.9.2.5.1 If the value of the cltu-last-processed parameter is 'null', the **cltu-status** parameter shall not be present.

3.9.2.5.2 Whenever the value of the cltu-last-processed parameter is not 'null', the cltu-status parameter shall be present and shall contain one of the following values representing the processing state of the CLTU identified by cltu-last-processed:

- a) 'radiated'—radiation of the CLTU completed without aborting: the CLTU is guaranteed to have been radiated nominally;
- b) 'expired'—the latest-radiation-time of the CLTU was reached before beginning radiation: the CLTU is guaranteed not to have been radiated;
- c) 'interrupted'—radiation of the CLTU was aborted when the production status changed from 'operational' to 'interrupted': status information available to the provider indicates that the CLTU started radiating and aborted prior to nominal completion;
- d) 'radiation started'—radiation of the CLTU started but processing is not yet complete;
- e) 'radiation not started'— the reported CLTU did not start radiation: the CLTU was blocked because of the 'interrupted' status of the production process.

3.9.2.6 radiation-start-time

3.9.2.6.1 If the cltu-last-processed is 'null', the **radiation-start-time** parameter shall not be present.

3.9.2.6.2 Whenever cltu-last-processed is not 'null', the radiation-starttime parameter shall be present and shall contain the time at which radiation of the CLTU identified by cltu-last-processed started, subject to the following stipulations:

- a) nominally, the radiation-start-time parameter shall contain the radiation time of the leading edge of the first radiated bit of the CLTU;
- b) if the cltu-status value is 'expired' or 'radiation not started', the value of radiation-start-time shall be set to 'null'.

3.9.2.7 radiation-stop-time

3.9.2.7.1 If the cltu-last-OK is 'null', the **radiation-stop-time** parameter shall not be present.

3.9.2.7.2 Whenever cltu-last-OK is not 'null', the radiation-stop-time parameter shall be present and shall contain the time at which radiation of the CLTU identified by cltu-last-OK completed, i.e., the time of the trailing edge of the last radiated bit.

3.9.2.8 production-status

The **production-status** parameter shall describe the current status of the production process and shall contain one of the following values:

- a) 'configured'—equipment has been assigned to support the service instance, but the production process is not yet capable of radiating CLTUs;
- b) 'operational'—the production process has been configured for support, has completed the acquisition sequence, and is capable of radiating CLTUs;
- c) 'interrupted'—the production process is stopped due to a fault;
- d) 'halted'—the production process is stopped and production equipment is out of service due to management action.

3.9.2.9 uplink-status

3.9.2.9.1 The **uplink-status** parameter shall report to the user the state of the forward link obtained from the CLCW present in the return telemetry stream from the spacecraft.

- **3.9.2.9.2** The uplink-status parameter shall contain one of the following values:
 - a) 'uplink status not available'—no CLCWs from the spacecraft have been received by the provider;
 - b) 'no rf available'—the provider has received at least one CLCW; in the last CLCW received by the provider, the bit that flags 'No RF Available' was set to '1';
 - c) 'no bit lock'—the provider has received at least one CLCW; in the last CLCW received by the provider, the bit that flags 'No RF Available' was set to '0', and the bit that flags 'No Bit Lock' was set to '1';
 - d) 'nominal'—the provider has received at least one CLCW; in the last CLCW received by the provider, the bit that flags 'No RF Available' was set to '0', and the bit that flags 'No Bit Lock' was set to '0'.

3.9.2.10 number-of-cltus-received

3.9.2.10.1 The **number-of-cltus-received** parameter shall specify the total number of CLTUs received during this service instance.

3.9.2.10.2 Only CLTUs that are checked successfully and buffered shall be counted in the total.

3.9.2.10.3 If no CLTUs have been received, the value of this parameter shall be zero.

3.9.2.11 number-of-cltus-processed

3.9.2.11.1 The **number-of-cltus-processed** parameter shall specify the number of CLTUs that the provider attempted to radiate during this service instance, including

- CLTUs that radiated successfully;
- CLTUs that expired;
- CLTUs that aborted;
- a CLTU in the process of being radiated.

3.9.2.11.2 If no CLTUs have been processed, the value of this parameter shall be zero.

3.9.2.12 number-of-cltus-radiated

3.9.2.12.1 The **number-of-cltus-radiated** shall contain the count of CLTUs successfully radiated during this service instance.

3.9.2.12.2 A CLTU in the process of being radiated shall not be included in this count.

3.9.2.12.3 If no CLTUs have been radiated, the value of this parameter shall be zero.

3.9.2.13 cltu-buffer-available

3.9.2.13.1 The **cltu-buffer-available** parameter shall specify the remaining number of octets available for buffering CLTUs.

3.9.2.13.2 Once the provider starts to process a CLTU, it shall be considered removed from the buffer.

3.9.3 EFFECTS

The CLTU-STATUS-REPORT operation shall have the following effects:

3.9.3.1 Status information shall be delivered to the user.

3.9.3.2 The provider shall remain in its original state, i.e., state 2 ('ready') or state 3 ('active').

3.10 CLTU-GET-PARAMETER

3.10.1 PURPOSE

3.10.1.1 The user shall invoke the CLTU-GET-PARAMETER operation to ascertain the value of a Forward CLTU service parameter.

3.10.1.2 The provider shall return a report of the outcome of the performance of the CLTU-GET-PARAMETER operation to the user.

3.10.1.3 If the operation is successful, the current value of the specified CLTU service parameter shall be provided to the user in the return from the operation.

3.10.1.4 The CLTU-GET-PARAMETER operation is valid only in states 2 ('ready') and 3 ('active') and shall be invoked only by the user.

3.10.2 INVOCATION, RETURN, AND PARAMETERS

3.10.2.1 General

The parameters of the CLTU-GET-PARAMETER operation shall be present in the invocation and return as specified in table 3-10.

Parameters	Invocation	Return
invoker-credentials	М	
performer-credentials		М
invoke-ID	М	М
cltu-parameter	М	С
parameter-value		С
result		М
diagnostic		С

Table 3-10: CLTU-GET-PARAMETER Parameters

3.10.2.2 invoker-credentials

The **invoker-credentials** parameter shall provide information that enables the performer to authenticate the CLTU-GET-PARAMETER invocation (see 3.1.5).

3.10.2.3 performer-credentials

The **performer-credentials** parameter shall provide information that enables the invoker to authenticate the return from the performance of CLTU-GET-PARAMETER (see 3.1.5).

3.10.2.4 invoke-ID

The performer shall return unchanged the invoker-supplied value of the **invoke-ID** parameter (see 3.1.6).

3.10.2.5 cltu-parameter

3.10.2.5.1 The **cltu-parameter** parameter shall specify the Forward CLTU service parameter whose value is to be returned to the user, and its value shall be one of the values listed in table 3-11.

3.10.2.5.2 cltu-parameter is conditionally present in the return based on the result parameter:

- a) if the value of result is 'positive result', cltu-parameter shall be present in the return;
- b) if the value of result is 'negative result', cltu-parameter shall not be present in the return.

3.10.2.6 parameter-value

3.10.2.6.1 The **parameter-value** parameter shall contain the value of the CLTU service parameter indicated by cltu-parameter (see 3.10.2.5).

3.10.2.6.2 The parameter-value parameter is conditionally present in the return based on the result parameter:

- a) if the value of result is 'positive result', parameter-value shall be present;
- b) if the value of result is 'negative result', parameter-value shall not be present.

3.10.2.7 result

The **result** parameter shall specify the result of the CLTU-GET-PARAMETER invocation and shall contain one of the following values:

- a) 'positive result'—the CLTU-GET-PARAMETER operation has been performed, and the value of the specified CLTU service parameter is provided in the return to the user;
- b) 'negative result'—the CLTU-GET-PARAMETER operation has not been performed for the reason specified in the diagnostic parameter.

Parameter	Description		
acquisition-sequence-length	The size, in octets, of the bit pattern to be radiated to enable the spacecraft telecommand system to achieve bit lock		
bit-lock-required	If the value is 'yes', the 'No bit lock' flag in the CLCW must be false in order for the provider to set production-status to 'operational'.		
clcw-global-VCID	The Master or Virtual Channel that carries the CLCW to be used by the F-CLTU provider to determine the forward link RF and/or bit lock status		
clcw-physical-channel	The RF return channel that carries the CLCW to be used by the F-CLTU provider to determine the forward link RF and bit lock status		
delivery-mode	'fwd online'		
expected-cltu-identification	The expected value of the cltu-identification parameter to be received in the next CLTU-TRANSFER- DATA invocation. If no CLTU-START has been received, zero shall be returned as the default value of this parameter.		
expected-event-invocation- identification	The expected value of the event-invocation- identification parameter to be received in the next CLTU-THROW-EVENT invocation. The initial value of this parameter is zero.		
maximum-cltu-length	The size, in octets, of the maximum-length CLTU that will be accepted by the provider for this service instance.		
minimum-delay-time	The minimum guard time the F-CLTU provider will accept between two consecutive CLTUs		
modulation-frequency	The frequency of the primary modulation of the RF carrier, expressed in tenths of Hertz. Primary modulation means the subcarrier frequency, when applicable, otherwise the frequency of direct data modulation.		
modulation-index	The angle by which the RF carrier is phase shifted with respect to the un-modulated RF carrier, expressed in milli-radians (10 ⁻³ rad).		

Parameter	Description		
notification-mode	The notification-mode may be 'immediate' or 'deferred'. If 'immediate', the user is notified of a production- status change to 'interrupted' by means of a CLTU- ASYNC-NOTIFY invocation as soon as this transition is detected. If 'deferred', the user is notified about the production-status change by means of a CLTU- ASYNC-NOTIFY invocation only if and when the radiation of a CLTU is affected.		
plop-1-idle-sequence-length	The size, in octets, of the optional idle sequence that shall be used in conjunction with PLOP-1. If 0, no idle sequence is applied.		
plop-in-effect	The physical layer operation procedure (PLOP) being used: 'PLOP-1' or 'PLOP-2'.		
protocol-abort-mode	The protocol-abort-mode may be 'abort' or 'continue'. If it is 'abort', service production shall cease in the event of a protocol abort. If it is 'continue', service production shall disregard this event and continue radiating the CLTUs already buffered at that time.		
reporting-cycle	The current setting of the reporting cycle for status reports (see 3.8 and 3.9): the value is 'null' if cyclic reporting is off, otherwise it is the time (in seconds) between successive CLTU-STATUS-REPORT invocations (see 3.8).		
return-timeout-period	The maximum time period (in seconds) permitted from when a confirmed Forward CLTU operation is invoked until the return is received by the invoker (see 4.1.3).		
rf-available-required	If the value is 'yes', the 'No RF available' flag in the CLCW must be false in order for the provider to set production-status to 'operational'.		
subcarrier-to-bit-rate-ratio	When subcarrier modulation is used, the value represents the ratio of the subcarrier frequency to the uplink data rate (i.e., the bit rate). A value of one indicates that data will be directly modulated onto the carrier.		

3.10.2.8 diagnostic

3.10.2.8.1 If result is 'negative result', **diagnostic** shall be present and shall contain one of the following values:

- a) 'duplicate invoke-ID'—the value of the invoke-ID parameter is the same as the invoke-ID value of a previous, outstanding operation;
- b) 'unknown parameter'—the value of cltu-parameter does not identify an CLTU service parameter that is recognized by the service provider;

c) 'other reason'—the reason for the negative result will have to be found by other means.

3.10.2.8.2 If result is 'positive result', the diagnostic parameter shall not be present in the return.

3.10.3 EFFECTS

3.10.3.1 If result is 'positive result', the value of the CLTU service parameter specified by the cltu-parameter parameter shall be returned to the user in the return.

3.10.3.2 If result is 'negative result', no CLTU service parameter specified by the cltu-parameter parameter shall be returned to the user.

3.10.3.3 The provider shall remain in its original state, i.e., state 2 ('ready') or state 3 ('active').

3.11 CLTU-THROW-EVENT

3.11.1 PURPOSE

3.11.1.1 The user shall invoke the CLTU-THROW-EVENT operation in order to cause the provider to forward to SLE Complex Management an event that requires management action.

NOTES

- 1 An example of such an event is change of the uplink bit rate. This will typically require sending a telecommand that reconfigures the onboard commanding system to the new bit rate. When this command is executed, the uplink bit rate can be changed by throwing the associated event.
- 2 The event is considered to occur when the user invokes the CLTU-THROW-EVENT operation, i.e., the provider is expected to react to the receipt of a CLTU-THROW-EVENT invocation with minimal delay. It is therefore asynchronous with the radiation of SL-DUs.
- 3 If synchronism is required between the event and the radiation of a specific SL-DU, it is the user's responsibility to ensure that, e.g., by means of controlling the radiation time of the critical CLTUs or by means of the notification capabilities provided by the Forward CLTU service.

3.11.1.2 The performer shall return a report of the outcome of the performance of the CLTU-THROW-EVENT operation to the user.

NOTE – The return will only show whether the invocation itself has been accepted or rejected, but not if the actions associated with the event have been performed successfully. The provider will invoke a CLTU-ASYNC-NOTIFY operation to inform the user on the outcome of the actions triggered by the event.

3.11.1.3 The CLTU-THROW-EVENT operation is valid in states 2 ('ready') and 3 ('active') and shall be invoked only by the user.

3.11.2 INVOCATION, RETURN, AND PARAMETERS

3.11.2.1 General

The parameters of the CLTU-THROW-EVENT operation shall be present in the invocation and return as specified in table 3-12.

3.11.2.2 invoker-credentials

The **invoker-credentials** parameter shall provide information that enables the performer to authenticate the CLTU-THROW-EVENT invocation (see 3.1.5).

3.11.2.3 performer-credentials

The **performer-credentials** parameter shall provide information that enables the invoker to authenticate the return from the performance of CLTU-THROW-EVENT (see 3.1.5).

3.11.2.4 invoke-ID

The performer shall return unchanged the invoker-supplied value of the **invoke-ID** parameter (see 3.1.6).

Parameters	Invocation	Return
invoker-credentials	М	
performer-credentials		М
invoke-ID	М	М
event-invocation-identification	М	М
event-identifier	М	
event-qualifier	М	
result		М
diagnostic		С

 Table 3-12:
 CLTU-THROW-EVENT Parameters

3.11.2.5 event-invocation-identification

3.11.2.5.1 The **event-invocation-identification** parameter shall contain a monotonically increasing sequence number and shall be

- a) set to zero ('0') for the first CLTU-THROW-EVENT invocation following the first successful CLTU-BIND to the service instance;
- b) incremented for each CLTU-THROW-EVENT invocation accepted by the provider.

3.11.2.5.2 The provider shall set the value of the event-invocationidentification parameter to the sequence number expected in the next CLTU-THROW-EVENT invocation:

- a) if the invocation is accepted, the value of event-invocationidentification in the return shall be one greater than the value in the invocation;
- b) if the invocation is rejected, the event-invocation-identification in the return shall contain the value expected by the Forward CLTU service provider:

- 1) in the case of the first CLTU-THROW-EVENT operation following a successful CLTU-BIND operation, it is zero ('0');
- 2) otherwise, the value is one greater than the value of the event-invocationidentification parameter of the last accepted CLTU-THROW-EVENT operation.

3.11.2.5.3 The user shall set the value of event-invocation-identification in the next CLTU-THROW-EVENT invocation to the value returned by the provider.

3.11.2.5.4 The value expected by the provider for the given service instance shall not be altered when the association between user and provider is reestablished after being released or aborted.

3.11.2.5.5 The provider shall use the user-supplied value of event-invocation-identification to reference the respective event in all subsequent reports.

3.11.2.6 event-identifier

The **event-identifier** parameter shall identify the event to be forwarded to SLE Complex Management by the service provider.

3.11.2.7 event-qualifier

The **event-qualifier** parameter may be used to provide additional data constraining the actions to be performed by Complex Management in response to the event specified in event-identifier and shall be forwarded together with the event.

NOTES

- 1 For example, event-identifier may be 'bit-rate-change'. Then eventqualifier may specify the new bit rate.
- 2 The **actual** type and any constraints applicable to the data contained in the eventqualifier parameter depend on the event. These have to be checked by Complex Management. The Forward CLTU provider only checks that the **formal** type (octet string) and the length of this parameter are in line with the specification in annex A.

3.11.2.8 result

The **result** parameter shall specify the result of the CLTU-THROW-EVENT invocation and shall contain one of the following values:

- a) 'positive result'—the CLTU-THROW-EVENT operation has been performed and the event together with the associated qualifier will be forwarded to SLE Complex Management;
- b) 'negative result'—the CLTU-THROW-EVENT operation has not been performed for the reason specified in the diagnostic parameter. The provider will not forward the event to Complex Management.

3.11.2.9 diagnostic

3.11.2.9.1 If result is 'negative result', the **diagnostic** parameter shall be present in the return, and its value shall be one of the following:

- a) 'duplicate invoke-ID'—the value of the invoke-ID parameter is the same as the invoke-ID value of a previous, outstanding operation;
- b) 'operation not supported'—the CLTU-THROW-EVENT operation is not supported by the provider;
- c) 'out of sequence'—the value of the event-invocation-identification parameter is not equal to the value expected by the provider;
- d) 'no such event'—the value of the event-identifier parameter in the CLTU-THROW-EVENT invocation is not in the set of event-identifiers values recognized by SLE Complex Management;
- e) 'other reason'—the reason for the negative result will have to be found by other means.

3.11.2.9.2 If result is 'positive result', the diagnostic parameter shall not be present in the return.

3.11.3 EFFECTS

3.11.3.1 If result is 'positive result' the CLTU-THROW-EVENT operation shall have the following effects:

- a) the event-identifier and the event-qualifier parameters shall be forwarded, with minimum delay, to the event handler within SLE Complex Management;
- b) the provider shall pass notifications received from the event handler to the user by invoking the CLTU-ASYNC-NOTIFY operation.

NOTES

- 1 In order for the CLTU-THROW-EVENT to have an effect, there must be prior agreement between SLE Complex Management and SLE Utilization Management regarding the definition of event identifiers and the interpretation of any accompanying qualifying parameter.
- 2 The effects of the event thrown may consist of preparations made for a change to be triggered by a later CLTU-THROW-EVENT invocation.
- 3 Checking of the event-qualifier parameter may be performed within SLE Complex Management. If an error is found, CLTU-ASYNC-NOTIFY is sent to the user with the notification 'action list not completed'.

3.11.3.2 If result is 'negative result', the event shall not be forwarded to SLE Complex Management.

3.11.3.3 The provider shall remain in its original state, i.e., state 2 ('ready') or state 3 ('active').

3.12 CLTU-PEER-ABORT

3.12.1 PURPOSE

3.12.1.1 The user or provider shall invoke the CLTU-PEER-ABORT operation to notify the peer system that the local application detected an error that requires that the association between them be terminated abnormally.

3.12.1.2 CLTU-PEER-ABORT shall be an unconfirmed operation.

3.12.1.3 The CLTU-PEER-ABORT operation should be truly abortive, i.e., the transfer of the SLE-PDU carrying this invocation should not be delayed by other invocations submitted earlier and possibly being buffered by the underlying communications service.

3.12.1.4 The CLTU-PEER-ABORT operation is valid in states 2 ('ready') and 3 ('active') and may be invoked in these states by either the user or the provider.

3.12.1.5 The CLTU-PEER-ABORT operation may be invoked by the user in state 1 ('unbound') subsequent to invocation of the CLTU-BIND operation, when the return is not received within the specified time limit (see 4.1.3).

3.12.2 INVOCATION AND PARAMETERS

3.12.2.1 General

The parameters of the CLTU-PEER-ABORT operation shall be present in the invocation as specified in table 3-13.

Parameters	Invocation
diagnostic	М

Table 3-13: CLTU-PEER-ABORT Parameters

3.12.2.2 diagnostic

The **diagnostic** parameter shall specify why the CLTU-PEER-ABORT is being issued and shall contain one of the following values:

- a) 'access denied'—a responder with an identity as presented in the responderidentifier parameter of the CLTU-BIND return is not registered at the initiator;
- b) 'unexpected responder ID'—the value of the responder-identifier parameter in the CLTU-BIND return does not match the identify of the authorized responder for this service instance as specified by service management;

- c) 'operational requirement'—the local system had to terminate the association to accommodate some other operational need;
- d) 'protocol error'—the local application entity detected an error in the sequencing of CLTU service operations;
- e) 'communications failure'—the communications service on the other side of a gateway was disrupted;
- NOTE This diagnostic value is only applicable when the SLE applications entities are communicating via a gateway.
- f) 'encoding error'—the local application entity detected an error in the encoding of one or more operation parameters or did not recognize the operation;
- g) 'return timeout'—the local application entity detected that the return from a confirmed operation was not received within the time specified by the return-timeout-period parameter (see 4.1.3);
- h) 'end of service instance provision period'—the local application entity detected that the service instance provision period has ended, and the initiator has not invoked the CLTU-UNBIND operation;
- i) 'unsolicited invoke-ID'—the local application entity received a return with an invoke-ID that does not match with the invoke-ID of any of the operations for which the return is pending;
- j) 'other reason'—the local application detected an unspecified error during the processing of one or more operations.
- NOTE CLTU-PEER-ABORT does not carry an invoker-credentials parameter. It is conceivable that an intruder might use the CLTU-PEER-ABORT operation for a denial-of-service attack. If an intruder has this capability of breaking into an existing connection, then a denial-of-service attack can be much more easily accomplished by disrupting communications at a layer lower than the application layer. Therefore, authentication of the CLTU-PEER-ABORT operation would not provide improved protection against such attacks.

3.12.3 EFFECTS

The CLTU-PEER-ABORT operation shall have the following effects:

- a) the association between the initiator and the responder shall be aborted, and the initiator and the responder shall cease to communicate with each other;
- b) the provider shall transition to state 1 ('unbound');
- c) the provider shall discard buffered CLTUs;

- d) the provider shall stop production, except for a CLTU in the process of being radiated;
- e) the initiator may attempt to re-bind at any time prior to the end of the provision period scheduled for this service instance;
- f) statistical information required for the generation of status reports shall be retained throughout the service instance provision period;
- g) parameters that serve to relate notifications on an activity to operations that triggered that activity shall not be altered when the association is aborted.

4 CLTU PROTOCOL

4.1 GENERIC PROTOCOL CHARACTERISTICS

NOTE – This section specifies the handling of invalid SLE-PDUs and other failures affecting the protocol.

4.1.1 UNEXPECTED SLE PROTOCOL DATA UNIT

If the peer application entity sends an invocation or return not allowed in the current state of the performer, the performer shall abort the association by invoking the CLTU-PEER-ABORT operation with the diagnostic parameter set to 'protocol error'.

4.1.2 INVALID OR UNDECODABLE PROTOCOL DATA UNIT

If the application entity receives an invocation or return that contains an unrecognized operation type, contains a parameter of a wrong type, or is otherwise not decodable, the application entity shall abort the association by invoking the CLTU-PEER-ABORT operation with the diagnostic parameter set to 'encoding error'.

4.1.3 MISSING RETURN

For confirmed operations, if the invoker does not receive the return from the performer within the return-timeout-period specified by service management, the invoker shall abort the association by invoking the CLTU-PEER-ABORT operation with the diagnostic parameter set to 'return timeout'.

NOTES

- 1 The return-timeout-period shall be chosen taking into account performance of user and provider applications as well as the delays introduced by the underlying communications service.
- 2 In order to provide responsive service and short return-timeout-periods, the generation of the return from an operation must not depend on any human interaction.
- 3 After invoking the CLTU-UNBIND operation, the initiator must not invoke any further operations with the exception of the case addressed in 3.3.1.4 nor send any returns. The responder is not required to send any pending returns after having received the CLTU-UNBIND invocation. Therefore, following an CLTU-UNBIND invocation, the 'missing return' event may occur.

4.1.4 UNSOLICITED RETURN

If the application entity receives a return with an invoke-ID parameter value that does not correspond to any invocation for which the return is still pending, the application entity shall abort the association by invoking the CLTU-PEER-ABORT operation with the diagnostic parameter set to 'unsolicited invoke-ID'.

4.1.5 COMMUNICATIONS FAILURE

4.1.5.1 Every SLE entity (i.e., every SLE user or provider) that is in an association (bound) with a peer SLE entity shall maintain knowledge of the health of the communications interface with the peer.

4.1.5.2 If an SLE entity is informed by its underlying communications service that communications with the peer entity have been disrupted (e.g., due to a communications failure), then this entity shall consider that the association with the peer entity has been aborted. Occurrence of such communications failure event shall be referred to as a 'protocol abort'.

NOTE – The exact criteria for determining when communications have been disrupted may depend on the characteristics of the communications service and may be specific to a given implementation. However, it is a firm requirement on any communications service underlying an SLE transfer service that it includes suitable means to ascertain the status of the connection (see 1.3.1). In the case of communications protocols that do not intrinsically provide such a capability, the transmission of a periodic 'heartbeat' indicator or equivalent may need to be implemented.

4.1.5.3 Occurrence of the communications failure event described above shall be referred to as a 'protocol abort'.

4.1.5.4 Subsequent to a 'protocol abort' event:

- a) the provider shall transition to state 1 ('unbound');
- b) the provider shall complete processing a CLTU in the process of being radiated;
- c) if the value of the protocol-abort-mode parameter (see 3.1.10) is 'flush', all buffered CLTUs shall be discarded;
- d) if the value of the protocol-abort-mode parameter is 'continue', buffered CLTUs shall not be discarded, and CLTUs shall continue to be processed as though the association had not been aborted;
- e) neither the user nor the provider shall attempt further communications with the peer except that the user may attempt to re-establish the association by invoking the CLTU-BIND operation.

NOTES

- 1 When the CLTU buffer is not flushed following occurrence of a protocol abort, any notifications (e.g., 'cltu radiated') generated while the association is not available shall not cause the invocation of a CLTU-ASYNC-NOTIFY operation. Neither shall such CLTU-ASYNC-NOTIFY operations be buffered such that they can be invoked if the user should later re-BIND to the service instance. It is recommended, but not required, that such notifications be logged and thus available to the user via Service Management. The user, on the basis of the information conveyed by a CLTU-STATUS-REPORT when the association is re-established, can determine which CLTUs were successfully radiated.
- In addition, when the CLTU buffer is not flushed following a protocol abort, if the user subsequently re-BINDs to the service instance, it is the user's responsibility to choose a first-cltu-identification value in the CLTU-START that is greater than the cltu-identification of any CLTU that remains in the buffer.

4.1.5.5 Statistical information required for the generation of the status report shall be retained during the service instance provision period, regardless of a 'protocol abort' event.

4.1.5.6 Parameters that serve to relate notifications on an activity to operations that triggered that activity (such as cltu-identification) shall not be altered in the event of a 'protocol abort'.

4.1.6 ACCESS CONTROL

4.1.6.1 The initiator of an association shall present its own identity in the initiator-identifier parameter of the CLTU-BIND invocation.

4.1.6.2 If the CLTU-BIND operation is invoked with a value of initiatoridentifier that is not known to the responder, the responder shall not make any attempt to authenticate that invocation. Instead, the responder shall generate a CLTU-BIND return with result set to 'negative result', diagnostic set to 'access denied', and performer-credentials set to 'unused'.

4.1.6.3 If the initiator is known to the responder, the responder shall attempt to authenticate the CLTU-BIND invocation (see 3.1.5) as required for the given initiator. If authentication succeeds, but the initiator is not authorized for the service instance indicated in the service-instance-identifier parameter of the CLTU-BIND invocation, the responder shall generate a CLTU-BIND return with result set to 'negative result' and diagnostic set to 'service instance not accessible to this initiator'.

NOTE – If authentication fails, the responder shall behave as specified in 4.1.7. If authentication is not required for the given initiator, it shall be as if authentication was successful.

4.1.6.4 If the initiator receives a CLTU-BIND return with a responder-identifier value that is not known to the initiator, the initiator shall not make any attempt to authenticate this return but shall abort the association by invoking CLTU-PEER-ABORT with diagnostic set to 'access denied'.

4.1.6.5 If the responder is known to the initiator, the initiator shall attempt to authenticate the CLTU-BIND return (see 3.1.5) as required for the given responder. If authentication succeeds, but the responder-identifier value is different from the expected responder identity, the initiator shall abort the association by invoking CLTU-PEER-ABORT with diagnostic set to 'unexpected responder ID'.

NOTE – If authentication fails, the initiator shall behave as specified in 4.1.7. If authentication is not required for the given responder, it shall be as if authentication was successful.

4.1.7 FAILING AUTHENTICATION

4.1.7.1 An incoming invocation or return shall be ignored if the credentials parameter cannot be authenticated when, by management arrangement, credentials are required.

4.1.7.2 If an invocation is ignored, the operation shall not be confirmed, and a report of the outcome shall not be returned to the provider.

4.1.7.3 If a return is ignored, it shall be as if no report of the outcome of the operation has been received.

4.2 CLTU SERVICE PROVIDER BEHAVIOR

4.2.1 GENERAL REQUIREMENTS

4.2.1.1 The behavior of the Forward CLTU service provider shall conform to the state transition matrix specified in table 4-1.

NOTE – The state table specified in table 4-1 represents one instance of service, and thus one association.

4.2.1.2 All actions including state transitions specified for given state and a given event shall be performed before a subsequent event is considered.

4.2.1.3 SLE-PDUs shall be sent in the sequence specified in table 4-1.

4.2.1.4 Implementations shall ensure that events are not lost while an earlier event is being processed but are buffered in first-in first-out order for processing as soon as processing of the earlier event has completed.

4.2.1.5 The state transition matrix specified in table 4-1 represents one instance of service and thus one association. Once the association is established, if an CLTU-BIND invocation for a different association but for the same service instance is received, it shall be rejected with an CLTU-BIND return with the result parameter set to 'negative result' and the diagnostic parameter set to 'already bound'. This event shall not affect the association already in place.

4.2.2 STATE TABLE

NOTES

- 1 The state table specifies operation interactions and state transitions for the service provider.
- 2 The first column simply numbers the rows of the table.
- 3 The second column lists all incoming events. Where these events correspond to the arrival of an incoming SLE-PDU, the ASN.1 type defined for this SLE-PDU in annex A is indicated in parentheses, ().
- 4 Where an event is internal to the provider, its description is put in quotation marks, ''. These events are defined in table 4-2.
- 5 The three columns (one column per state) on the right side of the table specify the behavior the provider will exhibit, which depends on the current state and the incoming event. In some cases, the behavior in addition depends on Boolean conditions, also referred to as predicates. Such predicates are put in double quotation marks, " ". The predicates are defined in table 4-3. Predicates that are simple Boolean variables set only by the state machine itself, are referred to as Boolean flags and specified in table 4-4. The dependency on a predicate is presented in the form of an 'IF <condition> THEN <action> [ELSEIF <condition> THEN <action>] ELSE <action>' clause.
- 6 If the action given in the table is simply to send a specific SLE-PDU, that is indicated by the appearance of the name of the ASN.1 type of the SLE-PDU to be sent in parentheses, (). If that SLE-PDU is a return, the name may be preceded by the plus symbol ('+') to indicate that result is 'positive result', or by the negative symbol ('-') to indicate 'negative result'. Where several actions are to be taken (referred to as a 'compound action'), the name of the compound action is put in curly braces { }. The individual actions making up each compound action are identified in table 4-5.
- 7 'Not applicable' is stated where the given event can only occur in the given state because of an implementation error on the provider side.

- 8 Where the consequences of an incoming event are not visible to the user because the provider does not send any SLE-PDU in reaction to the given event, the action is put in square brackets, [].
- 9 State transitions are indicated by an arrow and the number of the state that will be entered; for example, $\rightarrow 1$ indicates the transition to state 1.
- 10 Whenever the provider invokes a confirmed operation with invoke-ID set to <n>, it starts an associated return <n> timer. Should this timer expire before the return <n> is received, the provider shall invoke CLTU-PEER-ABORT.

	Incoming Event	Unbound (State 1)	Ready (State 2)	Active (State 3)
1	(cltuBindInvocation)	IF "positive result" THEN (+cltuBindReturn) → 2 ELSE (-cltuBindReturn)	{peer abort 'protocol error'} $\rightarrow 1$	{peer abort 'protocol error'} $\rightarrow 1$
2	'end of service instance provision period'	{clean up}	{peer abort 'end of service instance provision period'} \rightarrow 1	{peer abort 'end of service instance provision period'} $\rightarrow 1$
3	(cltuUnbindInvocation)	[ignore]	(cltuUnbindReturn) → 1 stop reporting-cycle timer IF "end" THEN release resources ELSE [ignore]	{peer abort 'protocol error'} → 1
4	(cltuStartInvocation)	[ignore]	IF "positive result" THEN (+cltuStartReturn) → 3 ELSE (-cltuStartReturn)	{peer abort 'protocol error'} → 1
5	(cltuStopInvocation)	[ignore]	{peer abort 'protocol error'} → 1	IF "positive result" THEN {initiate stop} → 2 ELSE (-cltuStopReturn)
6	(cltuTransferDataInvocation)	[ignore]	{peer abort 'protocol error'} → 1	IF "positive result" .AND. (.NOT. "service instance blocked") THEN buffer CLTU (+cltuTransferDataReturn) ELSE discard CLTU (-cltuTransferDataReturn)

Table 4-1: Provider Behavior

	Incoming Event	Unbound (State 1)	Ready (State 2)	Active (State 3)
7	(cltuScheduleStatusReportInvocation)	[ignore]	IF "positive result" THEN (+cltuScheduleStatusReportReturn) IF "immediately" THEN {immediate report} ELSE IF "periodically" THEN {periodic report} ELSE stop reporting-cycle timer ELSE (-cltuScheduleStatusReportReturn)	IF "positive result" THEN (+cltuScheduleStatusReportReturn) IF "immediately" THEN {immediate report} ELSE IF "periodically" THEN {periodic report} ELSE stop reporting-cycle timer ELSE (-cltuScheduleStatusReportReturn)
8	'reporting-cycle timer expired'	Not applicable	{periodic report}	{periodic report}
9	'return-timeout-period timer <n> expired'</n>	Not applicable	{peer abort 'return timeout'} $\rightarrow 1$	{peer abort 'return timeout'} $\rightarrow 1$
10	(cltuGetParameterInvocation)	[ignore]	IF "positive result" THEN (+cltuGetParameterReturn) ELSE (-cltuGetParameterReturn)	IF "positive result" THEN (+cltuGetParameterReturn) ELSE (-cltuGetParameterReturn)
11	(cltuThrowEventInvocation)	[ignore]	IF "positive result" THEN (+cltuThrowEventReturn) forward event to Complex Management ELSE (-cltuThrowEventReturn)	IF "positive result" THEN (+cltuThrowEventReturn) forward event to Complex Management ELSE (-cltuThrowEventReturn)
12	'cltu radiated'	[ignore]	IF "report" THEN {notify 'cltu radiated'} ELSE [ignore]	IF "report" THEN {notify 'cltu radiated'} ELSE [ignore]
13	'sldu expired'	IF "continue" THEN clear CLTU buffer ELSE [ignore]	Not applicable	{notify 'sldu expired' and block}
14	'production interrupted'	IF "continue" THEN clear CLTU buffer ELSE [ignore]	{notify 'production interrupted' and clear} set "notify production operational" to TRUE	{notify 'production interrupted' and block} set "notify production operational" to TRUE
15	'production halted'	IF "continue" THEN clear CLTU buffer ELSE [ignore]	{notify 'production halted' and clear} set "notify production operational" to TRUE	{notify 'production halted' and block} set "notify production operational" to TRUE
16	'production operational'	[ignore]	IF "notify production operational" THEN {notify 'production operational'} set "notify production operational" to FALSE	IF "notify production operational" THEN {notify 'production operational'} set "notify production operational" to FALSE

	Incoming Event	Unbound (State 1)	Ready (State 2)		Active (State 3)	
17	'buffer empty'	[ignore]	Not applicable		{notify 'buffer empty'}	
18	'action list completed'	Not applicable	{notify 'action list completed'}		{notify 'action list completed'}	
19	'action list not completed'	Not applicable	{notify 'action list not complete	ď'}	{notify 'action list not completed'}	
20	'event condition evaluated to false'	Not applicable	{notify 'event condition evaluat	ted to false'}	{notify 'event condition evaluated	to false'}
21	(cltuPeerAbortInvocation)	[ignore]	{clean up}	→ 1	{clean up} →	1
22	'protocol abort'	[ignore]	{clean up}	→ 1	IF "continue" THEN stop reporting-cycle timer ELSE {clean up}	→ 1 → 1
23	'unsolicited invoke-ID'	[ignore]	{peer abort 'unsolicited invoke-	-ID'} → 1	{peer abort 'unsolicited invoke-ID'	} →1
24	'invalid SLE-PDU'	[ignore]	{peer abort 'encoding error'}	→ 1	{peer abort 'encoding error'}	→ 1
25	'unexpected SLE-PDU'	[ignore]	{peer abort 'protocol error'}	→ 1	{peer abort 'protocol error'}	→ 1
26	'not authenticated SLE-PDU'	[ignore]	[ignore]		[ignore]	

Event	Reference
'action list completed'	3.7.2.3
'action list not completed'	3.7.2.3
'buffer empty'	3.7.2.3
'cltu radiated'	3.7.2.3
'end of service instance provision period'	3.12.2.2
'event condition evaluated to false'	3.7.2.3
'invalid SLE-PDU'	4.1.2
'not authenticated SLE-PDU'	4.1.7
'production halted'	3.7.2.3
'production interrupted'	3.7.2.3
'production operational'	3.7.2.3
'protocol abort'	4.1.5.4
'reporting-cycle timer expired'	3.8.2.6
'return-timeout-period timer <n> expired'</n>	4.1.3
'sldu expired'	3.7.2.3
'unexpected SLE-PDU'	4.1.1
'unsolicited invoke-ID'	3.12.2.2

 Table 4-2: Event Description References

 Table 4-3: Predicate Definitions

Predicate	Evaluates to TRUE if	
"continue"	the protocol-abort-mode parameter value is 'continue'	
"end" all checks on the (cltuUnbindInvocation) PDU are passed and the unbind-reason parameter value is 'end'		
"immediately"	all parameter checks on the (cltuScheduleStatusReportInvocation) PDU are passed and the report-request-type parameter value is 'immediately'	
"periodically" all parameter checks on the (cltuScheduleStatusReportInvocation are passed and the report-request-type parameter val 'periodically'		
"positive result" all checks on the given invocation PDU are passed		
"report"	the report parameter value in the associated (cltuTransferDataInvocation) PDU is 'produce report'	

Table 4-4: Boolean Flags

Flag Name	Initial Value
"service instance blocked"	FALSE
"notify production operational"	FALSE

Table 4-5: Compound Action Definitions

Name	Actions Performed	
{clean up}	 a) stop reporting-cycle timer b) reset reporting-cycle c) clear CLTU buffer d) set "service instance blocked" to FALSE 	
{immediate report}	a) (cltuStatusReportInvocation)b) stop reporting-cycle timer	
{initiate stop}	 a) clear CLTU buffer b) set "service instance blocked" to FALSE c) (+cltuStopReturn) 	
{notify 'xxxx'}	(cltuAsyncNotifyInvocation) with notification-type set to 'xxxx'; i.e., to the value corresponding to the incoming event	
{notify 'xxxx' and clear}	 a) (cltuAsyncNotifyInvocation) with notification-type set to 'xxxx'; i.e., to the value corresponding to the incoming event b) clear CLTU buffer 	
{notify 'xxxx' and block}	 a) (cltuAsyncNotifyInvocation) with notification-type set to 'xxxx'; i.e., to the value corresponding to the incoming event b) set "service instance blocked" to TRUE c) clear CLTU buffer 	
{peer abort 'xxxx'}	 a) (cltuPeerAbortInvocation) with diagnostic set to 'xxxx' b) stop reporting-cycle timer c) reset reporting-cycle d) clear CLTU buffer e) set "service instance blocked" to FALSE 	
{periodic report}	 a) (cltuStatusReportInvocation) b) set reporting-cycle timer to the reporting-cycle value in the most recent (cltuScheduleStatusReportInvocation) c) start reporting-cycle timer 	

ANNEX A

DATA TYPE DEFINITIONS

(NORMATIVE)

A1 INTRODUCTION

A1.1 This annex defines the data types that are used by the Forward CLTU service. It is intended to provide a clear specification of these data types and to avoid ambiguity. It is not intended to constrain how these data types are implemented or encoded. These definitions are suitable for inclusion in any type of ASN.1 based protocol that implements the Forward CLTU service.

A1.2 The data type definitions are presented in seven ASN.1 modules.

A1.3 Subsection A2.1 contains basic data types that are common with other SLE transfer services. As additional services are specified by CCSDS, further data types may be added to this module or existing types may be extended. However, that eventuality is not expected to invalidate the module in its present form because it is expected that an implementation compliant with a future extended version of this module will be interoperable with an implementation based on its present version.

A1.4 Subsection A2.2 specifies the SLE-PDUs exchanged between an SLE user and an SLE provider application in order to establish, release, or abort an association. They are common among SLE transfer service types.

A1.5 Subsection A2.3 specifies SLE-PDUs related to invocations and returns that are common to SLE transfer service types.

A1.6 Subsection A2.4 specifies the format of the Service Instance Identifiers.

A1.7 Subsection A2.5 specifies data types specific to the Forward CLTU service. In part, these specific types are derived from types specified in A2.1 by means of subtyping.

A1.8 Subsection A2.6 specifies all incoming SLE-PDUs of the Forward CLTU service, as seen from a provider point of view. Where applicable, these SLE-PDUs are mapped to the generic SLE-PDUs defined in A2.2 and A2.3.

A1.9 Subsection A2.7 specifies in the same way all outgoing SLE-PDUs.

A1.10 Although A2.2, A2.3, A2.6 and A2.7 define the SLE-PDUs that will be exchanged between the SLE provider and user applications, they shall not be interpreted as requiring that these SLE-PDUs be completely mapped to the user data field of the underlying communications protocol. For example, depending on the communications protocol(s) used, part of the SLE-PDUs may be used to determine the appropriate setting of protocol control information.

A2 CLTU DATA TYPE SPECIFICATION

A2.1 SLE TRANSFER SERVICE COMMON TYPES

```
CCSDS-SLE-TRANSFER-SERVICE-COMMON-TYPES
```

```
{ iso identified-organization(3)
   standards-producing-organization(112) ccsds(4)
   space-link-extension(3) sle-transfer-services(1)
   modules(1) common-modules(99) version-four(4) asn1-common-types(1)
}
DEFINITIONS
IMPLICIT TAGS
::= BEGIN
EXPORTS ConditionalTime
      Credentials
,
       DeliveryMode
,
       Diagnostics
,
       Duration
,
       ForwardDuStatus
1
       IntPosLong
,
       IntPosShort
,
       IntUnsignedLong
,
       IntUnsignedShort
,
       InvokeId
,
       ParameterName
,
       SlduStatusNotification
,
       SpaceLinkDataUnit
,
        Time
;
ConditionalTime
                     ::= CHOICE
                  [0] NULL
[1] Time
{ undefined
  known
}
-- If credentials are used, it will be necessary that
-- the internal structure of the octet string is known
-- to both parties. Since the structure will depend on
-- algorithm used, it is not specified here. However,
-- the peer entities may use ASN.1 encoding to make the
-- internal structure visible.
Credentials
                      ::= CHOICE
{ unused
                   [0] NULL
  used
                   [1] OCTET STRING (SIZE (8 .. 256))
}
DeliveryMode
                     ::= INTEGER
{ rtnTimelyOnline
                              (0)
, rtnCompleteOnline
                               (1)
 rtnOffline
                               (2)
  fwdOnline
                               (3)
  fwdOffline
                              (4)
}
```

Diagnostics ::= INTEGER { duplicateInvokeId (100) otherReason (127) otherReason ì -- The Duration is expressed in microseconds ::= IntUnsignedLong Duration ForwardDuStatus ::= INTEGER { radiated (0) , expired , interrupted (1)(2) , acknowledged , Interrupted (2)
, acknowledged (3) -- FSP
, productionStarted (4) -- CLTU: 'radiation started'
, productionNotStarted (5) -- CLTU: 'radiation not started'
, unsupportedTransmissionMode (6) -- FSP } -- 1 to (2^32)-1 IntPosLong ::= INTEGER (1 .. 4294967295) -- 1 to (2^16)-1 ::= INTEGER (1 .. 65535) IntPosShort -- 0 to (2^32)-1 ::= INTEGER (0 .. 4294967295) IntUnsignedLong -- 0 to (2^16)-1 IntUnsignedShort ::= INTEGER (0 .. 65535) ::= IntUnsignedShort InvokeId

ParameterName	::= INTEGER
{	(201)
, apidList	(2)
, bitLockRequired	(3)
, blockingTimeoutPeriod	(0)
, blockingUsage	(1)
, bufferSize	(4)
, clcwGlobalVcid	(202)
, clcwPhysicalChannel	(203)
, deliveryMode	(6)
, directiveInvocation	(7)
, directiveInvocationOnline	(108)
, expectedDirectiveIdentification	(8)
, expectedEventInvocationIdentifica	tion (9)
, expectedSlduIdentification	(10)
, fopSlidingWindow	(11)
, fopState	(12)
, latencyLimit	(15)
, mapList	(16)
, mapMuxControl	(17)
, mapMuxScheme	(18)
, maximumFrameLength	(19)
, maximumPacketLength	(20)
, maximumSlduLength	(21)
, minimumDelayTime	(204)
, modulationFrequency	(22)
, modulationIndex	(23)
, notificationMode	(205)
, permittedControlWordTypeSet	(101)
, permittedGvcidSet	(24)
, permittedTcVcidSet	(102)
, permittedTransmissionMode	(107)
, permittedUpdateModeSet	(103)
, plop1IdleSequenceLength	(206)
, plopInEffect	(25)
, protocolAbortMode	(207)
, reportingCycle	(26)
, requestedControlWordType	(104)
, requestedFrameQuality	(27)
, requestedGvcid	(28)
, requestedTcVcid	(105)
, requestedUpdateMode	(106)
, returnTimeoutPeriod	(29)
, rfAvailable	(30)
, rfAvailableRequired	(31)
, seqmentHeader	(32)
, subcarrierToBitRateRatio	(34)
, timeoutType	(35)
, timerInitial	(36)
, transmissionLimit	(37)
, transmitterFrameSequenceNumber	(38)
, vcMuxControl	(39)
, vcMuxScheme	(40)
, virtualChannel	(40)
}	(+ + /
J	

I

```
SlduStatusNotification ::= INTEGER
{ produceNotification
                              (0)
                               (1)
  doNotProduceNotification
SpaceLinkDataUnit ::= OCTET STRING (SIZE (1 .. 65536))
                       ::= CHOICE
Time
{    ccsdsFormat
                   [0] TimeCCSDS
   ccsdsPicoFormat [1] TimeCCSDSpico
TimeCCSDS
                       ::= OCTET STRING (SIZE(8))
-- P-field is implicit (not present, defaulted to 41 hex
-- T-field:
-- 2 octets: number of days since 1958/01/01 00:00:00
-- 4 octets: number of milliseconds of the day
-- 2 octets: number of microseconds of the millisecond
          (set to 0 if not used)
___
-- This definition reflects exactly the format of the CCSDS defined
-- time tag as used in spacelink data units (see Time Code Formats.
-- Recommendation for Space Data System Standards, CCSDS 301.0-B-3.
-- Blue Book. Issue 3. Washington, D.C.: CCSDS, January 2002).
TimeCCSDSpico
                       ::=
                           OCTET STRING (SIZE(10))
-- P-field is implicit (not present, defaulted to 42 hex
-- T-field:
-- 2 octets: number of days since 1958/01/01 00:00:00
-- 4 octets: number of milliseconds of the day
-- 4 octets: number of picoseconds of the millisecond
--
         (set to 0 if not used)
-- This definition reflects exactly the format of the CCSDS defined
-- time tag as used in spacelink data units (see Time Code Formats.
-- Recommendation for Space Data System Standards, CCSDS 301.0-B-3.
-- Blue Book. Issue 3. Washington, D.C.: CCSDS, January 2002).
```

END

A2.2 SLE-TRANSFER SERVICE BIND TYPES

```
CCSDS-SLE-TRANSFER-SERVICE-BIND-TYPES
 iso identified-organization(3)
  standards-producing-organization(112) ccsds(4)
  space-link-extension(3) sle-transfer-services(1)
  modules(1) common-modules(99) version-four(4) asn1-bind-types(2)
}
DEFINITIONS
IMPLICIT TAGS
::= BEGIN
EXPORTS SleBindInvocation
       SleBindReturn
1
       SlePeerAbort
,
       SleUnbindInvocation
       SleUnbindReturn
IMPORTS Credentials
        IntPosShort
  FROM CCSDS-SLE-TRANSFER-SERVICE-COMMON-TYPES
        ServiceInstanceIdentifier
  FROM CCSDS-SLE-TRANSFER-SERVICE-SERVICE-INSTANCE-ID
;
-- The first part of the module definition contains the SLE-PDUs
SleBindInvocation
                       ::= SEQUENCE
{ invokerCredentials , initiatorIdentifier
                         Credentials
                          AuthorityIdentifier
 responderPortIdentifier PortId
 serviceType
                          ApplicationIdentifier
  versionNumber
                           VersionNumber
,
  serviceInstanceIdentifier ServiceInstanceIdentifier
}
                ::= SEQUENCE
SleBindReturn
{ performerCredentials Credentials
, responderIdentifier AuthorityIdentifier
, result CHOICE
                        CHOICE
  result
  { positive
                     [0] VersionNumber
                     [1] BindDiagnostic
     negative
}
SlePeerAbort
                          PeerAbortDiagnostic
                     ::=
SleUnbindInvocation ::=
                           SEOUENCE
  invokerCredentials Credentials
{
                        UnbindReason
  unbindReason
```

SleUnbindReturn ::= SEQUENCE { responderCredentials Credentials sult CHOICE positive [0] NULL CHOICE result , } -- The second part of the module definition contains the types -- used by the SLE-PDUs declared in the first part. ApplicationIdentifier ::= INTEGER { rtnAllFrames (0) , rtnInsert (1), rtnChFrames (2) -- rtnChFrames includes rtnMcFrames and rtnVcFrames , rtnChFsh (3) -- rtnChFsh includes rtnMcFsh and rtnVcFsh , rtnChOcf (4) -- rtnChOcf includes rtnMcOcf and rtnVcOcf , rtnBitstr (5) -- AOS , rtnSpacePkt (6) , fwdAosSpacePkt (7) , fwdAosVca (8) , fwdBitstr (9) fwdProtoVcdu (10) fwdInsert (11), fwdCVcdu (12) fwdTcSpacePkt (13) -- conventional telecommand fwdTcVca (14) -- conventional telecommand , fwdTcFrame (15) fwdCltu (16) } AuthorityIdentifier ::= IdentifierString (SIZE (3 .. 16)) ::= INTEGER BindDiagnostic (0) { accessDenied , serviceTypeNotSupported (1), versionNotSupported (2) , noSuchServiceInstance (3) , alreadyBound (4) , siNotAccessibleToThisInitiator (5) , inconsistentServiceType (6) , invalidTime (7) , outOfService (8) otherReason (127)} IdentifierString ::= VisibleString (FROM (ALL EXCEPT " ")) LogicalPortName ::= IdentifierString (SIZE (1 .. 128))

```
PeerAbortDiagnostic
                             ::= INTEGER
                                (0)
{ accessDenied
, unexpectedResponderId
, operationalRequirement
                               (1)
(2)
(3)
, protocolError
                               (4)
(5)
  communicationsFailure
,
, encodingError
  endOfServiceProvisionPeriod (7)
unsolicitedInvoketd
, returnTimeout
,
, unsolicitedInvokeId (8)
, otherReason (127)
-- The range of this INTEGER shall be (0 .. 255).
-- (128 .. 255) is reserved for diagnostic codes
-- that are specific to the communications technology used.
}
PortId
                     ::= LogicalPortName
UnbindReason
                    ::= INTEGER
  end
suspend
{ end
                        (0)
                        (1)
,
  versionNotSupported (2)
,
                       (127)
  other
}
VersionNumber ::= IntPosShort
```

```
END
```

A2.3 SLE TRANSFER SERVICE COMMON PDUS

```
CCSDS-SLE-TRANSFER-SERVICE-COMMON-PDUS
{ iso identified-organization(3)
  standards-producing-organization(112) ccsds(4)
  space-link-extension(3) sle-transfer-services(1)
  modules(1) common-modules(99) version-four(4) asn1-common-pdu(3)
}
DEFINITIONS
IMPLICIT TAGS
::= BEGIN
EXPORTS ReportingCycle
        SleAcknowledgement
,
        SleScheduleStatusReportInvocation
,
        SleScheduleStatusReportReturn
,
        SleStopInvocation
,
;
IMPORTS Credentials
       Diagnostics
        InvokeId
  FROM CCSDS-SLE-TRANSFER-SERVICE-COMMON-TYPES
;
-- The first part of the module definition contains the SLE-PDUs
SleAcknowledgement ::= SEQUENCE { credentials Credentials Invokold
, invokeId
                        InvokeId
 result
                       CHOICE
  { positiveResult [0] NULL
, negativeResult [1] Diagnostics
   }
}
SleScheduleStatusReportInvocation ::= SEQUENCE
                                 Credentials
 invokerCredentials
{
  invokeId
                                   InvokeId
,
  reportRequestType
                                    ReportRequestType
SleScheduleStatusReportReturn ::= SEQUENCE
{ performerCredentials Credentials
, invokeId InvokeId
. result CHOICE
    positiveResult [0] NULL
negativeResult [1] DiagnosticScheduleStatusReport
   {
}
```

```
SleStopInvocation ::= SEQUENCE
{ invokerCredentials Credentials invokeId InvokeId
ì
-- The second part of the module definition contains the types
-- used by the SLE-PDUs declared in the first part.
DiagnosticScheduleStatusReport ::= CHOICE
                           [0] Diagnostics
[1] INTEGER
{ common
 specific
,
  { notSupportedInThisDeliveryMode (0) -- not used for
                                         -- version 1 forward transfer
                                         -- services
        alreadyStopped (1)
invalidReportingCycle (2)
        alreadyStopped
   ,
   }
}
-- The cycle duration is expressed in seconds
ReportingCycle
                ::= INTEGER (2 .. 600)
ReportRequestType ::= CHOICE
{ immediately [0] NULL
, periodically [1] ReportingCycle
, stop [2] NULL
}
```

END

A2.4 SLE TRANSFER SERVICE— SERVICE-INSTANCE-ID

```
CCSDS-SLE-TRANSFER-SERVICE-SERVICE-INSTANCE-ID
{
    iso identified-organization (3) standards-producing-organization(112)
    ccsds(4) space-link-extension(3) sle-transfer-services(1)
    modules(1) common-modules(99) version-four(4)
    asnl-service-id-type(4)
}
DEFINITIONS
IMPLICIT TAGS
::= BEGIN
EXPORTS ServiceInstanceIdentifier
;
-- Object Identifiers definition
sagr OBJECT IDENTIFIER ::= {iso 3 112 4 3 1 2 52}
spack OBJECT IDENTIFIER ::= {iso 3 112 4 3 1 2 53}
fsl-fg OBJECT IDENTIFIER ::= {iso 3 112 4 3 1 2 53}
fsl-fg OBJECT IDENTIFIER ::= {iso 3 112 4 3 1 2 53}
cltu OBJECT IDENTIFIER ::= {iso 3 112 4 3 1 2 14}
rsl-fg OBJECT IDENTIFIER ::= {iso 3 112 4 3 1 2 14}
rsl-fg OBJECT IDENTIFIER ::= {iso 3 112 4 3 1 2 10}
raf OBJECT IDENTIFIER ::= {iso 3 112 4 3 1 2 22}
rcf OBJECT IDENTIFIER ::= {iso 3 112 4 3 1 2 46}
rcfsh OBJECT IDENTIFIER ::= {iso 3 112 4 3 1 2 46}
rcfsh OBJECT IDENTIFIER ::= {iso 3 112 4 3 1 2 44}
rsp OBJECT IDENTIFIER ::= {iso 3 112 4 3 1 2 44}
rsp OBJECT IDENTIFIER ::= {iso 3 112 4 3 1 2 44}
rsp OBJECT IDENTIFIER ::= {iso 3 112 4 3 1 2 44}
rsp OBJECT IDENTIFIER ::= {iso 3 112 4 3 1 2 46}
rcf OBJECT IDENTIFIER ::= {iso 3 112 4 3 1 2 46}
rcf OBJECT IDENTIFIER ::= {iso 3 112 4 3 1 2 46}
rcf OBJECT IDENTIFIER ::= {iso 3 112 4 3 1 2 46}
rcf OBJECT IDENTIFIER ::= {iso 3 112 4 3 1 2 46}
rcf OBJECT IDENTIFIER ::= {iso 3 112 4 3 1 2 46}
rcf OBJECT IDENTIFIER ::= {iso 3 112 4 3 1 2 46}
rcf OBJECT IDENTIFIER ::= {iso 3 112 4 3 1 2 46}
rcf OBJECT IDENTIFIER ::= {iso 3 112 4 3 1 2 46}
rcf OBJECT IDENTIFIER ::= {iso 3 112 4 3 1 2 46}
rcf OBJECT IDENTIFIER ::= {iso 3 112 4 3 1 2 46}
rcf OBJECT IDENTIFIER ::= {iso 3 112 4 3 1 2 46}
rcf OBJECT IDENTIFIER ::= {iso 3 112 4 3 1 2 46}
rcf OBJECT IDENTIFIER ::= {iso 3 112 4 3 1 2 46}
rcf OBJECT IDENTIFIER ::= {iso 3 112 4 3 1 2 46}
rcf OBJECT IDENTIFIER ::= {iso 3 112 4 3 1 2 46}
rcf OBJECT IDENTIFIER ::= {iso 3 112 4 3 1 2 46}
rcf OBJECT IDENTIFIER ::= {iso 3 112 4 3 1 2 46}
rcf OBJECT IDENTIFIER ::= {iso 3 112 4 3 1 2 46}
rcf OBJECT IDENTIFIER ::= {iso 3 1
```

-- The Service Instance Identifier is a concatenation of Attributes. -- Each Attribute is composed of a name and a value. -- Note that the Attribute names are not specified by the ASN.1 proper, -- but by means of comments in this module. -- The following Attributes identify the Service Instance: -- Service agreement ___ the name of which is: "sagr", _ _ the value of which is to be agreed between the user and the provider; -- Service package the name of which is: "spack", -the value of which is to be agreed between the user and the provider; -- Forward/Return Service Functional Group the name of which is: "fsl-fg" for the forward services, _ _ _ _ or: "rsl-fg" for the return services, -the value of which is to be agreed between the user and the provider; _ _ -- Service Name identifier, the name of which is: "cltu" _ _ _ _ the value of which is: "cltu" plus an instance number; _ _ or: ___ the name of which is: "fsp", the value of which is: "fsp" plus an instance number; _ _ _ _ or: _ _ the name of which is: "tcva", the value of which is: "tcva" plus an instance number; _ _ _ _ or: _ _ the name of which is: "tcf", the value of which is: "tcf" plus an instance number; _ _ _ _ or: ___ the name of which is: "raf", the value of which is: "onlc" or "onlt" or "offl" plus an _ _ instance number; _ _ ___ or: the name of which is: ___ "rcf", the value of which is: "onlc" or "onlt" or "offl" plus an ___ _ _ instance number; ___ or: the name of which is: _ _ "rocf", the value of which is: "onlc" or "onlt" or "offl" plus an ___ _ _ instance number; _ _ or: the name of which is: "rcfsh", _ _ the value of which is: "onlc" or "onlt" or "offl" plus an _ _ instance number; _ _ _ _ or: the name of which is: _ _ "rsp", the value of which is: "onlc" or "onlt" or "offl" plus an _ _ _ _ instance number. ___ -- To obtain the string correponding to the instance identifier, one must -- concatenate the Attributes values and Names as follows: -- 'Atribute Name"="Attrbute value'. -- Two Attributes must be separated by a ".". _ _ -- Example: `sagr=xyz.spack=abcdef.rsl-fg=qfjdy.raf=onlc2' -- Note that the quotes are not part of the string.

```
ATTRIBUTE
                ::= CLASS
                  OBJECT IDENTIFIER UNIQUE
{ &id
WITH SYNTAX { ID & id }
GeneralAttributes ATTRIBUTE :=
{ serviceAgreement
  servicePackage
  forwardService
  returnService
ServiceInstanceAttribute ::= SET SIZE(1) OF SEQUENCE
{ identifier
                             ATTRIBUTE.&id
                              ({ServiceInstanceAttributes})
  siAttributeValue
                              VisibleString (SIZE (1 .. 256))
ServiceInstanceAttributes ATTRIBUTE ::=
{ GeneralAttributes
  ServiceNames
ServiceInstanceIdentifier ::= SEQUENCE OF ServiceInstanceAttribute
ServiceNames ATTRIBUTE ::=
 rafService
  rcfService
  rcfshService
 rocfService
 rspServiceId
 cltuService
 fspService
  tcfServiceId
  tcvaServiceId
-- CLTU Service Definition
-- The cltu Service Id starts with "onlc" or "onlt" or "offl" and is
-- followed by the instance number.
cltuService ATTRIBUTE ::= { ID cltu }
-- Forward Service Definition
forwardService ATTRIBUTE ::= { ID fsl-fg }
-- FSP Service Definition
-- The fsp Service Id starts with "onlc" or "onlt" or "offl" and is
-- followed by the instance number.
fspService ATTRIBUTE := { ID fsp }
-- RAF Service Definition
-- The raf Service Id starts with "onlc" or "onlt" or "offl" and is
-- followed by the instance number.
rafService ATTRIBUTE ::= { ID raf }
```

```
-- RCF Service Definition
-- The rcf Service Id starts with "onlc" or "onlt" or "offl" and is
-- followed by the instance number.
rcfService ATTRIBUTE := { ID rcf
                                 }
-- RCFSH Service Definition
-- The rcfsh Service Id starts with "onlc" or "onlt" or "offl" and is
-- followed by the instance number.
rcfshService ATTRIBUTE ::= { ID rcfsh }
-- Return Service Definition
returnService ATTRIBUTE ::= { ID rsl-fg }
-- ROCF Service Definition
-- The rocf Service Id starts with "onlc" or "onlt" or "offl" and is
-- followed by the instance number.
rocfService ATTRIBUTE ::= { ID rocf }
-- RSP Service Definition
-- The rocf Service Id starts with "onlc" or "onlt" or "offl" and is
-- followed by the instance number.
rspServiceId ATTRIBUTE
                  ::= { ID rsp }
-- Service Agreement Definition
serviceAgreement ATTRIBUTE ::= { ID sagr }
-- Service Package Definition
servicePackage ATTRIBUTE ::= { ID spack }
-- TCF Service Definition
-- The tcf Service Id starts with "onlc" or "onlt" or "offl" and is
-- followed by the instance number.
tcfServiceId ATTRIBUTE ::= { ID tcf }
-- TCVA Service Definition
-- The tcva Service Id starts with "onlc" or "onlt" or "offl" and is
-- followed by the instance number.
tcvaServiceId ATTRIBUTE ::= { ID tcva }
END
```

A2.5 CLTU TRANSFER STRUCTURES

```
CCSDS-SLE-TRANSFER-SERVICE-CLTU-STRUCTURES
```

```
{ iso identified-organization (3) standards-producing-organization(112)
ccsds(4) space-link-extension(3) sle-transfer-services(1)
modules(1) forward-cltu-service(21) version-four(4)
asn1-transfer-structures(1) }
DEFINITIONS
IMPLICIT TAGS
```

::= BEGIN

EXPORTS , , , , , , , , , , , , , , , , , , ,	BufferSize CltuData CltuGetParameter CltuIdentification CltuLastProcessed CltuLastOk CltuNotification CltuParameterName CltuStatus DiagnosticCltuGetParameter DiagnosticCltuStart DiagnosticCltuStart DiagnosticCltuTransferData EventInvocationId NumberOfCltusProcessed NumberOfCltusRadiated NumberOfCltusReceived ProductionStatus UplinkStatus		
	ConditionalTime DeliveryMode Diagnostics Duration ForwardDuStatus IntPosLong IntPosShort IntUnsignedLong IntUnsignedShort ParameterName SpaceLinkDataUnit Time DS-SLE-TRANSFER-SERVICE-COM ReportingCycle DS-SLE-TRANSFER-SERVICE-COM		
Availabl BufferSize	e buffer in octets	::=	IntUnsignedLong
CltuData		::=	SpaceLinkDataUnit
CltuDeliver (fwdOnlin)	-	::=	DeliveryMode

```
CltuGetParameter
                               ::= CHOICE
 parAcquisitionSequenceLength [0] SEQUENCE
  { parameterName
                                  ParameterName
(acquisitionSequenceLength)
   , parameterValue
                                 IntUnsignedShort
  parBitLockRequired
                                 [1]
                                       SEQUENCE
                                     ParameterName (bitLockRequired)
{
  parameterName
  parameterValue
                                     INTEGER
    yes
                                              (0)
  {
                                             (1)
     no
}
  parGlobalVcid
                                 [2] SEQUENCE
 parameterName
                                    ParameterName (clcwGlobalVcid)
 parameterValue
                                    GvcId
}
 parClcwPhysicalChannel [3] SEQUENCE
                                    ParameterName (clcwPhysicalChannel)
 parameterName
ł
                                    VisibleString (SIZE (1..32))
  parameterValue
  parDeliveryMode
                                 [4]
                                       SEQUENCE
,
  { parameterName
                                     ParameterName (deliveryMode)
     parameterValue
                                     CltuDeliveryMode
 parCltuIdentification
                                 [5]
                                       SEOUENCE
  { parameterName
                                 ParameterName
(expectedSlduIdentification)
   , parameterValue
                                  CltuIdentification
 parEventInvocationIdentification [6]
                                       SEOUENCE
   { parameterName
                                 ParameterName
(expectedEventInvocationIdentification)
   , parameterValue
                                     EventInvocationId
  parMaximumCltuLength
                                 [7] SEQUENCE
                                    ParameterName (maximumSlduLength)
  { parameterName
                                     INTEGER (12 .. 4096)
     parameterValue
                                 [8] SEQUENCE
 parMinimumDelayTime
  { parameterName
                                    ParameterName (minimumDelayTime)
     parameterValue
                                    Duration
 }
parModulationFrequency
                                [9] SEQUENCE
                                    ParameterName (modulationFrequency)
    parameterValue
                                    ModulationFrequency
  parModulationIndex
                                 [10] SEQUENCE
  { parameterName
                                    ParameterName (modulationIndex)
     parameterValue
                                    ModulationIndex
 parNotificationMode
                                 [11] SEQUENCE
  { parameterName
                                    ParameterName (notificationMode)
  , parameterValue
                                    INTEGER
  deferred
                                       (0)
ł
  immediate
                                        (1)
  }
}
  parPlop1IdleSequenceLength [12] SEQUENCE
  { parameterName
                                    ParameterName
```

```
(plop1IdleSequenceLength)
     parameterValue
                                      IntUnsignedShort
  parPlopInEffect
                            [13] SEQUENCE
,
   { parameterName
                                     ParameterName (plopInEffect)
     parameterValue
                                     INTEGER
  ,
{
  plop1
                                         (0)
                                         (1)
  plop2
,
   }
}
  parProtocolAbortMode [14] SEQUENCE
  { parameterName
                                      ParameterName (protocolAbortMode)
  , parameterValue
                                      INTEGER
{
  abort
                                         (0)
  continue
                                         (1)
   }
}
  parReportingCycle [15] SEQUENCE
{
  parameterName
                                      ParameterName (reportingCycle)
  parameterValue
                                     CurrentReportingCycle
  parReturnTimeout
                               [16] SEQUENCE
,
  { parameterName
                                      ParameterName (returnTimeoutPeriod)
                                     TimeoutPeriod
     parameterValue
  parRfAvailableRequired [17] SEQUENCE
 parameterName
                                     ParameterName (rfAvailableRequired)
{
  parameterValue
                                      INTEGER
    yes
                                               (0)
   {
     no
                                               (1)
   }
}
  parSubcarrierToBitRateRatio [18] SEQUENCE
1
   { parameterName
                                     ParameterName
(subcarrierToBitRateRatio)
   , parameterValue
                                     SubcarrierDivisor
}
CltuIdentification
                               ::=
                                     IntUnsignedLong
CltuLastOk
                                      ::=
                                           CHOICE
{ noCltuOk
                                           [0]
                                                   NULL
  cltuOk
                                           [1]
                                                    SEOUENCE
 cltuIdentification
                                 CltuIdentification
{
  radiationStopTime
                                  Time
}
                               ::=
CltuLastProcessed
                                     CHOICE
                                      [0] NULL
{ noCltuProcessed
                                      [1] SEQUENCE
  cltuProcessed
{ cltuIdentification
, radiationStartTime
                                 CltuIdentification
                                  ConditionalTime
  cltuStatus
                                        CltuStatus
CltuNotification
                                   ::= CHOICE
                                     [0] NULL
{ cltuRadiated
```

slduExpired NULL [1] productionInterrupted [2] NULL productionHalted [3] NULL productionOperational [4] NULL bufferEmpty [5] NULL actionListCompleted [6] EventInvocationId actionListNotCompleted [7] EventInvocationId , [8] eventConditionEvFalse EventInvocationId CltuParameterName ::= ParameterName acquisitionSequenceLength bitLockRequired clcwGlobalVcid clcwPhysicalChannel deliveryMode expectedSlduIdentification expectedEventInvocationIdentification maximumSlduLength minimumDelayTime modulationFrequency modulationIndex notificationMode plop1IdleSequenceLength plopInEffect protocolAbortMode reportingCycle returnTimeoutPeriod rfAvailableRequired subcarrierToBitRateRatio) CltuStatus ::= ForwardDuStatus (radiated expired interrupted -- radiation started productionStarted productionNotStarted -- radiation not started) CurrentReportingCycle ::= CHOICE { periodicReportingOff [0] NULL [1] periodicReportingOn ReportingCycle } DiagnosticCltuGetParameter ::= CHOICE { common [0] Diagnostics specific [1] INTEGER 1 unknownParameter (0) } DiagnosticCltuStart ::= CHOICE { common [0] Diagnostics specific [1] INTEGER { outOfService (0) , unableToComply (1) , productionTimeExpired (2)(3) , invalidCltuId

}	}			
Di { ,	agnosticCltuThrowEvent common specific { operationNotSupported , eventInvocIdOutOfSequen , noSuchEvent }	::= ce	CHOICE [0] [1] (0) (1) (2)	Diagnostics INTEGER
Di { , , } }	<pre>agnosticCltuTransferData common specific { unableToProcess , unableToStore , outOfSequence , inconsistentTimeRange , invalidTime , lateSldu , invalidDelayTime , cltuError }</pre>	::=	(1) (2) (3) (4) (5)	0] Diagnostics 1] INTEGER 0) 3) 5) 6)

EventInvocationId

::= IntUnsignedLong

GvcId ::= SEQUENCE spacecraftId INTEGER (0 .. 1023) { versionNumber INTEGER (0 .. 3) , vcId CHOICE [0] NULL [1] VcId { masterChannel virtualChannel } -- Notes: -- The permissible range of the spacecraftId depends on the versionNumber. -- PTM and AOS frames are supported. -- In case of AOS the permissible range is 0 to 255 (8 bits). -- In case of PTM the permissible range is 0 to 1023 (10 bits). -- either the subcarrier frequency, or, -- in case of direct modulation, the bit rate, measured in $1/10\ \mathrm{Hz}$ ModulationFrequency ::= IntPosLong -- modulation index angle expressed in 1/1000 radians ModulationIndex ::= IntPosShort NumberOfCltusProcessed ::= IntUnsignedLong NumberOfCltusRadiated ::= IntUnsignedLong NumberOfCltusReceived ::= IntUnsignedLong ProductionStatus ::= INTEGER { operational (0) configured (1), interrupted (2), halted (3)} -- Divisor of the subcarrier frequency -- If direct carrier modulation, the value is 1 ::= IntPosShort SubcarrierDivisor -- measured in seconds INTEGER (1 .. 600) TimeoutPeriod ::= ::= INTEGER UplinkStatus { uplinkStatusNotAvailable (0) noRfAvailable (1)noBitLock (2), nominal (3)} Vetd ::= INTEGER (0..63) -- The actual permissible range depends on the version number -- of the associated GVCID.

END

A2.6 CLTU INCOMING PDUS

```
CCSDS-SLE-TRANSFER-SERVICE-CLTU-INCOMING-PDUS
```

```
{ iso identified-organization(3) standards-producing-organization(112)
ccsds(4) space-link-extension(3) sle-transfer-services(1)
modules(1) forward-cltu-service(21) version-four(4)
asn1-incoming-pdus(2) }
DEFINITIONS
IMPLICIT TAGS
::= BEGIN
IMPORTS ConditionalTime
          Credentials
          Duration
,
          IntPosShort
,
          InvokeId
          SlduStatusNotification
FROM CCSDS-SLE-TRANSFER-SERVICE-COMMON-TYPES
          SleScheduleStatusReportInvocation
          SleStopInvocation
FROM CCSDS-SLE-TRANSFER-SERVICE-COMMON-PDUS
          CltuData
          CltuIdentification
,
          CltuParameterName
,
          EventInvocationId
FROM CCSDS-SLE-TRANSFER-SERVICE-CLTU-STRUCTURES
          SleBindInvocation
          SlePeerAbort
,
          SleUnbindInvocation
FROM CCSDS-SLE-TRANSFER-SERVICE-BIND-TYPES
;
-- The first part of the module definition contains the CLTU type
-- that contains all the possible PDUs the provider may receive.
CltuUserToProviderPdu ::= CHOICE
{ cltuBindInvocation
                                   [100] SleBindInvocation
, cltuUnbindInvocation
                                   [102] SleUnbindInvocation
 cltuStartInvocation
                                  [0] CltuStartInvocation
, cltuStopInvocation
                                   [2]
                                          SleStopInvocation
 cltuScheduleStatusReportInvocation [4]
  SleScheduleStatusReportInvocation
, cltuGetParameterInvocation [6] CltuGetParameterInvocation
, cltuThrowEventInvocation
                                 [8] CltuThrowEventInvocation
[10] CltuTransferDataInvocation
, cltuTransferDataInvocation
                                 [104] SlePeerAbort
  cltuPeerAbortInvocation
```

-- The second part of the module definition contains the types -- used by the CLTU-PDUs declared in the first part. CltuGetParameterInvocation ::= SEQUENCE { invokerCredentials Credentials invokeId InvokeId , cltuParameter CltuParameterName } CltuStartInvocation ::= SEQUENCE { invokerCredentials Credentials invokeId InvokeId firstCltuIdentification CltuIdentification } CltuThrowEventInvocation ::= SEQUENCE { invokerCredentials Credentials , invokeId InvokeId eventInvocationIdentification EventInvocationId eventIdentifier IntPosShort eventQualifier OCTET STRING (SIZE (1 .. 128)) } CltuTransferDataInvocation ::= SEQUENCE { invokerCredentials Credentials , invokeId InvokeId cltuIdentification CltuIdentification earliestTransmissionTime ConditionalTime ConditionalTime latestTransmissionTime , , delayTime Duration slduRadiationNotification SlduStatusNotification , CltuData cltuData }

END

A2.7 CLTU OUTGOING PDUS

```
CCSDS-SLE-TRANSFER-SERVICE-CLTU-OUTGOING-PDUS
```

```
{ iso identified-organization (3) standards-producing-organization(112)
ccsds(4) space-link-extension(3) sle-transfer-services(1)
modules(1) forward-cltu-service(21) version-four(4)
asn1-outgoing-pdus(3) }
DEFINITIONS
IMPLICIT TAGS
::= BEGIN
IMPORTS ConditionalTime
                  Credentials
,
                  InvokeId
,
                  Time
FROM CCSDS-SLE-TRANSFER-SERVICE-COMMON-TYPES
                  SleAcknowledgement
                  SleScheduleStatusReportReturn
FROM CCSDS-SLE-TRANSFER-SERVICE-COMMON-PDUS
                  SleBindReturn
                  SleUnbindReturn
,
                  SlePeerAbort
FROM CCSDS-SLE-TRANSFER-SERVICE-BIND-TYPES
                  BufferSize
                  CltuGetParameter
                  CltuIdentification
,
                  CltuLastProcessed
                  CltuLastOk
                  CltuNotification
                  CltuStatus
                  DiagnosticCltuGetParameter
                  DiagnosticCltuStart
                  DiagnosticCltuThrowEvent
                  DiagnosticCltuTransferData
                  EventInvocationId
                  NumberOfCltusProcessed
                  NumberOfCltusRadiated
                  NumberOfCltusReceived
                  ProductionStatus
                  UplinkStatus
FROM CCSDS-SLE-TRANSFER-SERVICE-CLTU-STRUCTURES
;
-- The first part of the module definition contains the CLTU type
-- that contains all the possible PDUs the provider may send.
CltuProviderToUserPdu ::= CHOICE
{ cltuBindReturn
                               [101] SleBindReturn
, cltuUnbindReturn
                               [103] SleUnbindReturn
 cltuStartReturn
                               [1] CltuStartReturn
```

```
cltuStopReturn
                                [3]
                                     SleAcknowledgement
  cltuScheduleStatusReportReturn
                                     [5]
  SleScheduleStatusReportReturn
 cltuGetParameterReturn
                                     [7]
                                          CltuGetParameterReturn
 cltuThrowEventReturn
                                    [9]
                                          CltuThrowEventReturn
                                    [11] CltuTransferDataReturn
 cltuTransferDataReturn
  cltuAsyncNotifyInvocation
                                   [12] CltuAsyncNotifyInvocation
                                    [13] CltuStatusReportInvocation
  cltuStatusReportInvocation
                                   [104] SlePeerAbort
  cltuPeerAbortInvocation
}
-- The second part of the module definition contains the types
-- used by the CLTU-PDUs declared in the first part.
CltuAsyncNotifyInvocation ::= SEQUENCE
{    invokerCredentials
                               Credentials
                              CltuNotification
 cltuNotification
 cltuLastProcessed
                              CltuLastProcessed
                              CltuLastOk
 cltuLastOk
 productionStatus
                              ProductionStatus
,
  uplinkStatus
                               UplinkStatus
}
CltuGetParameterReturn
                         ::= SEQUENCE
{ performerCredentials
                                  Credentials
  invokeId
                                  InvokeId
  result
                                  CHOICE
     positiveResult
                                  [0]
                                       CltuGetParameter
  {
     negativeResult
                                  [1]
                                       DiagnosticCltuGetParameter
}
CltuStartReturn
                       ::= SEQUENCE
{ performerCredentials
                                  Credentials
  invokeId
                                  InvokeId
,
  result
                                  CHOICE
                                       SEQUENCE
{
 positiveResult
                                  [0]
     { startRadiationTime
, stopRadiationTime
                            Time
                            ConditionalTime
     negativeResult
                                  [1] DiagnosticCltuStart
  }
}
CltuStatusReportInvocation ::= SEQUENCE
{ invokerCredentials
                                  Credentials
 cltuLastProcessed
                                  CltuLastProcessed
 cltuLast0k
                                  CltuLastOk
 cltuProductionStatus
                                  ProductionStatus
                                  UplinkStatus
 uplinkStatus
 numberOfCltusReceived
                                  NumberOfCltusReceived
 numberOfCltusProcessed
                                 NumberOfCltusProcessed
 numberOfCltusRadiated
                                 NumberOfCltusRadiated
,
  cltuBufferAvailable
                                  BufferSize
}
CltuThrowEventReturn ::= SEQUENCE
```

```
{ performerCredentials
                                      Credentials
  invokeId
                                      InvokeId
,
, eventInvocationIdentification EventInvocationId
, result
                                             CHOICE
     positiveResult
                                             [0]
                                                  NULL
   {
      negativeResult
                                             [1]
                                                   DiagnosticCltuThrowEvent
   ,
   }
}
CltuTransferDataReturn ::= SEQUENCE
{ performerCredentials Creden
                                      Credentials
, invokeId
, cltuIdentification
, cltuBufferAvailable
  invokeId
                                      InvokeId
                                      CltuIdentification
                                     BufferSize
 result
                                             CHOICE
{ positiveResult
                                             [0] NULL
                                             [1] DiagnosticCltuTransferData
  negativeResult
,
Ì
```

END

ANNEX B

PRODUCTION STATUS

(NORMATIVE)

This annex describes the states and transitions of the forward physical channel, and presents in tabular form the effect of production status on the processing of invocations of the Forward CLTU transfer service.

The possible transitions of production status of the Forward CLTU service are shown in figure B-1 below.

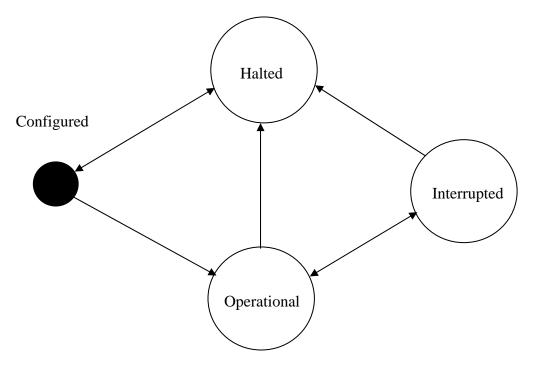


Figure B-1: CLTU Production Status Transitions

Changes in production status occur for reasons outlined in table B-1.

Start Status	End Status	Cause of Status Change	Notification
Configured	Operational	Management action to make the production process operational; typically includes: completion of Uplink Sweep, and radiation of the Acquisition Sequence. Optionally, bit-lock and/or rf-available may be required before production-status can change to 'operational'. See table 3-11 and NOTE 1. If any error occurs that prevents the transition to production status 'operational' the production status reported will still stay 'configured'. If the status remains 'configured' for an extended period the user will have to check for the reasons by means outside the scope of this document.	'production operational'
Operational	Interrupted	Occurrence of a production fault detected by the provider.	'production interrupted'; but see NOTE 2 and 3
Interrupted	Operational	Maintenance action typically is required to correct a production fault. The CLTU production-status returns to 'operational' when the provider detects that the fault is corrected.	'production operational'
[Any]	Halted	Direct management action is required, such as an operator directive causing the provider to halt production.	'production halted'
Halted	Configured	Direct management action is required, such as an operator directive restoring the desired configuration and setting the production-status to 'configured'.	none

NOTES

- 1 The initial production-status value is 'configured'. When requested by the supported agency (either by schedule or via voice communication), the supporting agency starts CMM-1 by turning on the uplink and performing the nominal uplink sweep in accordance with the mission specific parameters. The productionstatus changes from 'configured' to 'operational':
 - a) at completion of the uplink sweep, if plop-in-effect is 'PLOP-1' and rfavailable-required is set to 'no';

- b) at completion of the uplink sweep, if plop-in-effect is 'PLOP-1', rfavailable-required is set to 'yes' and the CLCW indicates 'RF available';
- c) at completion of the radiation of the acquisition sequence, if plop-in-effect is 'PLOP-2', rf-available-required is set to 'no' and bit-lockrequired is set to 'no';
- d) at completion of the radiation of the acquisition sequence, if plop-in-effect is 'PLOP-2', rf-available-required is set to 'yes', the CLCW indicates 'RF available' and bit-lock-required is set to 'no';
- e) at completion of the radiation of the acquisition sequence, if plop-in-effect is 'PLOP-2', rf-available-required is set to 'no', bit-lockrequired is set to 'yes' and the CLCW flags 'bit lock';
- f) at completion of the radiation of the acquisition sequence, if plop-in-effect is 'PLOP-2', rf-available-required is set to 'yes', bit-lockrequired is set to 'yes' and the CLCW indicates both 'RF available' and 'bit lock'.
- 2 The production-status changes to 'interrupted' when the checking of uplink-status is required (rf-available-required and/or bit-lock required set to 'yes') and uplink-status has no longer the required value.
- 3 This Recommended Standard does not require that a production interruption be notified immediately to the user (see 3.7.2.3). If a fault affecting production can be corrected before the provider attempts to process a CLTU, the 'production interrupted' notification need not be sent. It is an implementation choice whether always to send the 'production interrupted' notification immediately on occurrence of a production fault or to wait until a CLTU is ready to be radiated before sending the notification. The implementation choice is documented in the service configuration via the notification-mode parameter, which may have a value of 'immediate' or 'deferred', corresponding to immediate or deferred notification in event of a production interruption.

The effect of production-status on the processing of Forward CLTU transfer service invocations is specified in 3.1.10 through 3.12 and in table 4-1. The effects are summarized in table B-2 for convenient reference.

Production Status	Operation	Effect	Diagnostic
Halted CLTU-BIND		Rejected	'out of service'
	CLTU-START	Rejected	'out of service'
	CLTU-TRANSFER- DATA	Rejected	'unable to process'
	Other operations	None specified	N/A
Configured	All operations	None specified	N/A
Operational	All operations	None specified	N/A
Interrupted	CLTU-START	Rejected	'unable to comply'
	CLTU-TRANSFER- DATA	Rejected; but see NOTE	'unable to process'
	Other operations	None specified	N/A

 Table B-2: Effect of Production Status on Operations

NOTE – When the value of the notification-mode parameter is 'deferred', CLTU-TRANSFER-DATA invocations are rejected only after the provider has notified the user that a production interruption has occurred. See 3.7.2.3.

ANNEX C

CONFORMANCE OPTIONS MATRIX

(NORMATIVE)

This annex provides the Conformance Matrix for implementations of SLE Forward CLTU Service systems. An SLE Forward CLTU Service system will be considered to be 'conformant' if the mandatory elements identified in the matrix are implemented as described in this Recommended Standard.

CLTU Operations	Optional / Mandatory
CLTU-BIND CLTU-UNBIND	These operations are mandatory. All parameters are also mandatory with the exception of:
	invoker-credentials
	performer-credentials
	Support of the version-number negotiation as part of the CLTU-BIND operation is optional.
CLTU-START	These operations are mandatory. All parameters are
CLTU-STOP	also mandatory with the exception of:
CLTU-TRANSFER-DATA	invoker-credentials
CLTU-ASYNC-NOTIFY	performer-credential
CLTU-SCHEDULE-STATUS-REPORT	stop-production-time
CLTU-STATUS-REPORT	
CLTU-GET-PARAMETER	
CLTU-THROW-EVENT	This operation is optional.
CLTU-PEER-ABORT	This operation is mandatory. The diagnostic parameter is also mandatory.

Table C-1: Conformance Matrix for CLTU Service (Operations)

Table C-2: Conformance Matrix for CLTU Service (Other Requirements)

Other Sections	Optional / Mandatory
Protocol Abort Mode Parameter (see table 3-1 and 4.1.5.5)	The parameter is optional. The default behavior of the provider in event of protocol abort shall be as described for the 'flush' value of the protocol-abort- mode parameter.
Notification-mode Parameter (see table 3-1 and 3.7.2.3)	This parameter is optional; its purpose is only to document the behavior of the provider.

Other Sections	Optional / Mandatory
Provider Buffering Requirements (see 3.1.10)	Mandatory minimum size is 4,194,304 octets.
	NOTE – This number is equivalent to 1024 CLTUs each of length of 4096 octets.
State transition table (see table 4-1)	Mandatory.
ASN.1 Protocol Specification (annex A)	All data types are mandatory. Implementations may vary as described in the annex.

ANNEX D

INDEX TO DEFINITIONS

(INFORMATIVE)

This annex provides an index to the terminology defined in the references.

Term	Reference
(data) type	reference [6]
(data) value	reference [6]
abstract binding	reference [1]
abstract object	reference [1]
abstract port	reference [1]
abstract service	reference [1]
abstract syntax	reference [7]
Abstract Syntax Notation One (ASN.1)	reference [6]
acquisition sequence	reference [2]
application entity	reference [7]
application layer	reference [7]
association	subsection 1.6.1.6.1
Carrier Modulation Mode (CMM)	reference [2]
CLTU channel	reference [1]
Communications Link Control Word (CLCW)	reference [3]
Communications Link Transmission Unit (CLTU)	reference [2]
communications service	subsection 1.6.1.6.2
confirmed operation	subsection 1.6.1.6.3
flow control	reference [7]
Forward CLTU service	reference [1]
idle sequence	reference [2]
initiator	subsection 1.6.1.6.4
invocation	subsection 1.6.1.6.5
invoker	reference [1]
Mission Data Operation System (MDOS)	reference [1]
Mission User Entity (MUE)	reference [1]
object identifier	reference [6]
offline delivery mode	reference [1]

Term

Reference

reference [1] reference [7] reference [1] subsection 1.6.1.6.6 subsection 1.6.1.6.7 reference [1] reference [1] reference [2] subsection 1.6.1.6.8 reference [7] subsection 1.6.1.6.9 subsection 1.6.1.6.10 reference [7] subsection 1.6.1.6.11 reference [1] subsection 1.6.1.6.12

ANNEX E

ACRONYMS

(INFORMATIVE)

This annex expands the acronyms used throughout this Recommended Standard.

ASN.1	Abstract Syntax Notation One
С	Conditional
CCSDS	Consultative Committee for Space Data Systems
CDS	CCSDS Day Segmented (time code)
CLCW	Communications Link Control Word
CLTU	Communications Link Transmission Unit
CLTU-	Forward CLTU service (operation prefix)
СММ	Carrier Modulation Mode
СОР	Communications Operation Procedure
FG	Functional Group
FWD	Forward
FWD IEC	Forward International Electrotechnical Commission
IEC	International Electrotechnical Commission
IEC IP	International Electrotechnical Commission Internet Protocol
IEC IP ISO	International Electrotechnical Commission Internet Protocol International Organization for Standardization
IEC IP ISO M	International Electrotechnical Commission Internet Protocol International Organization for Standardization Mandatory
IEC IP ISO M MDOS	International Electrotechnical Commission Internet Protocol International Organization for Standardization Mandatory Mission Data Operation System
IEC IP ISO M MDOS M-P	International Electrotechnical Commission Internet Protocol International Organization for Standardization Mandatory Mission Data Operation System Management Provider Service Port

OSI	Open System Interconnection
PDU	Protocol Data Unit
PLOP	Physical Layer Operations Procedure
RF	Radio Frequency
SAP	Service Access Point
SDU	Service Data Unit
SL-DU	Space Link Data Unit
SLE	Space Link Extension
SLE-FG	SLE Functional Group
SLE-PDU	SLE Protocol Data Unit
SLE-SDU	SLE Service Data Unit
TC	Telecommand
ТСМ	Terminology, Conventions and Methodology
ТСР	Transmission Control Protocol
T-P	Transfer Provider Service Port
T-U	Transfer User Service Port
UTC	Universal Time Coordinated
WAN	Wide Area Network

ANNEX F

THROW EVENT DEFINITIONS

(INFORMATIVE)

This annex provides several examples of event-identification and eventqualifier for the CLTU-THROW-EVENT operation. These examples are non-binding on implementations of the SLE Forward CLTU Service system; however, they may serve as models for implementations when the matching functionality is supplied.

In the following table the event-qualifier Contents column defines the string passed in the event-qualifier parameter. Values such as 'on' and 'mi' are literal. Values such as
 represent an alphanumeric quantity. At least one white space must separate values in the event-qualifier string.

event- identification	on	event-qualifier	Event Description
Name	ID	Contents [Range]	Event Description
Set Mod	1	on off	Enable or disable command modulation of the carrier. See NOTE 1.
Change Rate	2	br [7.8125 – 4000.0]	Change bit rate to new bit rate defined by (requested new bit rate is the value of in bits/second). See NOTE 2.
Change Index	3	mi <ml> [1 – 1570]</ml>	Change modulation index to new modulation index angle defined by <mi> (requested new modulation index is the value of <mi> in milli-radians). See NOTE 2.</mi></mi>
Change Rate/Index	4	br mi <mi></mi>	Change both bit rate and modulation index as described above. See NOTE 2.

Table F-1: Throw Event Examples	Table F-1:	Throw Ev	ent Examples/
--	------------	----------	---------------

NOTES

1 The following condition is required for the Set Mod event with the eventqualifier parameter value set to 'on': production status must be operational. If this condition is not met, CLTU-ASYNC-NOTIFY is invoked with the notification-type 'event condition evaluated to false'. 2 The following conditions are required for the Change Rate, Change Index, and Change Rate/Index events: no CLTUs may currently be radiating, and the CLTU buffer must be empty. If these conditions are not met, CLTU-ASYNC-NOTIFY is invoked with the notification-type 'event condition evaluated to false'.

ANNEX G

INFORMATIVE REFERENCES

(INFORMATIVE)

- [G1] Procedures Manual for the Consultative Committee for Space Data Systems. CCSDS A00.0-Y-9. Yellow Book. Issue 9. Washington, D.C.: CCSDS, November 2003.
- [G2] Telecommand Summary of Concept and Rationale. Report Concerning Space Data System Standards, CCSDS 200.0-G-6. Green Book. Issue 6. Washington, D.C.: CCSDS, January 1987.
- [G3] Cross Support Concept Part 1: Space Link Extension Services. Report Concerning Space Data System Standards, CCSDS 910.3-G-3. Green Book. Issue 3. Washington, D.C.: CCSDS, March 2006.
- [G4] Telecommand Part 1—Channel Service. Recommendation for Space Data System Standards, CCSDS 201.0-B-3-S. Historical Recommendation. Issue 3-S. Washington, D.C.: CCSDS, (June 2000) August 2005.
- [G5] Telecommand Part 2—Data Routing Service. Recommendation for Space Data System Standards, CCSDS 202.0-B-3-S. Historical Recommendation. Issue 3-S. Washington, D.C.: CCSDS, (June 2001) August 2005.
- [G6] Telecommand Part 2.1—Command Operation Procedures. Recommendation for Space Data System Standards, CCSDS 202.1-B-2-S. Historical Recommendation. Issue 2-S. Washington, D.C.: CCSDS, (June 2001) August 2005.
- [G7] Telecommand Part 3—Data Management Service. Recommendation for Space Data System Standards, CCSDS 203.0-B-2-S. Historical Recommendation. Issue 2-S. Washington, D.C.: CCSDS, (June 2001) August 2005.
- [G8] Space Link Extension—Internet Protocol for Transfer Services. Recommendation for Space Data System Standards, CCSDS 913.1-B-1. Blue Book. Issue 1. Washington, D.C.: CCSDS, September 2008.